





THE BEST AND LONGEST WARRANTY IN THE INDUSTRY

4-Year Manufacturer's Defect

We pledge that our sprayers are free from defects in materials and workmanship. This excludes normal wear items and consumables such as filters, piston, packings, tips, etc.

Lifetime DuraLife Brushless HE and PMDC Brushless Motor Warranty

If the motor fails for any reason (including wear) for as long as you own the sprayer, we will replace the motor at no cost to you.

Limited Lifetime DCX Motor Warranty

If the motor fails from normal usage for as long as you own the sprayer, we will replace the motor at no cost to you.

Gas Engine Warranty

3-year Honda® and 2-years all others.

2-Year Turbine Warranty

Lifetime Drive Train Warranty

If the drive train fails from normal usage for as long as you own the sprayer, we will replace the drive train at no cost to you.

Lifetime Warranty on PermaStroke™ Technology Fluid Pump

Get a lifetime warranty on the PermaStroke Technology fluid pump. If the fluid pump fails for any reason (including wear) for as long as you own the sprayer, we will replace the fluid pump at no cost.

35-Day Satisfaction Guarantee

If for any reason the sprayer does not perform up to your expectations within 35 days, the sprayer can be exchanged for the identical model or full credit towards the purchase of a Titan sprayer of larger size and value.

Express Parts Program

- Over 550 Authorized Service Centers nationwide
- The most common repair parts are guaranteed to be in stock 100% of the time
- If for any reason your preferred Authorized Service Center is out of stock, free 2nd day air is available when ordered by 3:00 pm (EST)





16 POWRTWIN® **SERIES**

Sprayers with a well-earned reputation for durability and dependability for serious contractors.

IMPACT® SERIES

Titan airless paint sprayers that offer the innovation and dependability a contractor needs to perform tough jobs.

20 FINE FINISH **SPRAYERS**

Renowned in the industry for delivering beautiful finishes quickly, easily and dependably-every time.

4 POWRBEAST™ **SERIES**

Power meets durability with the PowrBeast heavy duty gas powered direct immersion sprayer.

22 SPRAYER **SPECS**

Compare Titan's electric airless offering and make sure you get the perfect pump for you and your jobs.

OUR MISSION

When your business depends on the tools you use, you need to be able to count on the people who make them.

Our relentless commitment to helping every professional painter be their best leads to better work, improved ROI and growing business.



MAXIMIZE YOUR INVESTMENT WITH THE IMPACT SERIES.

Business is demanding and you need the kind of performance you get from Titan sprayers. It's time to invest in the expanded features and performance that will make a major IMPACT on your profit margin.



Quad+ Packings™ / **Permalife™ Cylinder**

No wearable cylinder and self-adjusting/ self compensating packings deliver the longest life and lowest repair costs in the industry.



Field Serviceable

Whether you are replacing the entire fluid section or the packings only, it's fast and easy with the T-slot piston and modular design.



DigiTrac[™] **Integrated Digital Display**

Advanced diagnostics, set actual working pressure readings, resettable gallon and run time counter and more.

Available on Impact models 640, 840 and 1040.



Sureflo™ Pusher Valve

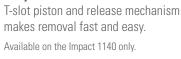
Primes the first time, every time. Unstick the lower ball valve with a push of a button. No need for a hammer.

Available on the Impact 440-640 models.



Auto0iler[™]

Deliver oil from the reservoir to the packings with the push of a button. Available on the Impact 440-1140 models. EasyOut™ Fluid Section



0.47 GPM

Recommended for small and medium residential and commercial projects.

Features:

Quad+ Packings

Heavy-Duty Stand

Rugged, larger tubing.

Heavy-Duty, Die Cast Aluminum Housing

Vertical Manifold Filter

Vertical orientation improves access

Additional Accessories



1.25 Gallon Hopper 704-453

Ideally suited to handle small amounts of paints and laquers. Easy to clean and makes quick color changes possible.

(For use with Impact 400 and 440)

Sureflo™ Pusher Valve

0532924 (Skid), 0532925 (High Rider)

Filter Plug 0532357 Ability to remove pump

filter for heavier coatings.





The Impact 400 comes with RX-80 Gun, 517 TR1 Reversible Tip and 1/4" x 50' Airless Hose.



Impact 400

When it comes to getting powerful performance at an affordable price, nothing comes close to the Impact 400. Perfectly suited for residential, property maintenance and small commercial applications, the Impact 400 applies all lacquers, stains, standard primers, paints and architecural coatings with ease.

	Impact 400
SPECIFICATIONS	
Max. Delivery	0.47 GPM
Max. Tip Size	0.021"
Max. Operating Pressure	3000 PSI
Motor	3/4 HP
WEIGHT	
Skid Frame	27 lbs.
High Rider	50 lbs.
CONFIGURATIONS	PART NO.
Skid	0532000
High Rider	0532001





Step up to the #1 selling sprayer in the industry, the Impact 440! The Impact 440 is ideally suited for residential, property maintenance and small commercial applications. This high performance electric airless sprayer will apply all standard architectural primers, paints and coatings efficiently.

	Impact 440
SPECIFICATIONS	
Max. Delivery	0.54 GPM
Max. Tip Size	0.023"
Max. Operating Pressure	3300 PSI
Motor	7/8 HP, DCX Motor
WEIGHT	
Skid Frame	37 lbs.
High Rider	65 lbs.
Low Rider	57 lbs.
CONFIGURATIONS	PART NO.
Skid	805-000
High Rider	805-016
Low Rider	805-019



IMPACT 440

0.54 GPM

Recommended for small and medium residential and commercial projects.

Features:

Quad+ Packings

Sureflo™ Pusher Valve

Electronic Pressure Control with Rapid Clean

Faster flushing and clean-up.

Auto0iler™

Full-Sized Manifold Filter

Filter handles more paint, preventing abrasives from reaching the gun tip.

No Wearable Cylinder

Extra Deep Holster

Keeps strainer in liquid to keep pump moist. (skid model only)





The Impact 440 comes with RX-80 Gun, 517 TR 1 Reversible Tip and 1/4" x 50' Airless Hose.

0.60 GPM

Recommended for medium residential and commercial projects.

Features:

DuraLife™ Brushless HE Motor

Optimized for every tip size and every painter's technique.

Quad+ Packings

Sureflo™ Pusher Valve

Electronic Pressure Control with Rapid Clean

Faster flushing and clean-up.

No Wearable Cylinder

Full-Sized Manifold Filter

Filter handles more paint, preventing abrasives from reaching the gun tip.

Auto0iler[™]

Extra Deep Holster

Keeps strainer in liquid to keep pump moist.

(Skid model only)





The Impact 540 comes with RX-Pro Gun, 517 TR1 Reversible Tip and 1/4" x 50' Airless Hose.



Impact 540

The Impact 540 is a step-up performer designed for more extended use in residential, municipal, property maintenance, and small commercial applications where a greater degree of performance is required on a steady and consistent basis.

	Impact 540	Impact 640
SPECIFICATIONS		
Max. Delivery	0.60 GPM	0.70 GPM
Max. Tip Size	0.024"	0.027"
Max. Operating Pressure	3300 PSI	3300 PSI
Motor	1.2 HP	1.55 HP
WEIGHT		
Skid Frame	38 lbs.	38 lbs.
High Rider	65 lbs.	65 lbs.
Low Rider	57 lbs.	57 lbs.
CONFIGURATIONS	PART NO.	PART NO.
Skid	805-001	805-002
High Rider	805-006	805-004
Low Rider	805-003	805-005



The Impact 640 continues the climb to increased performance. This mid-range unit is perfect for residential, property maintenance, rental, and light commercial applications and is equipped with digital technology for improved efficiency.

Digitrac™ Integrated Digital Display

Includes anti-theft lock to protect your investment.

- Advanced diagnostics
- Set pressure and actual working pressure readings
- Resettable gallon and run time counter
- Programmable service time (hour meter)



IMPACT 640

0.70 GPM

Recommended for medium residential and commercial projects.

Features:

DigiTrac™ Integrated Digital Display

(See inset below).

DuraLife™ Brushless HE Motor

Optimized for every tip size and every painter's technique.

Quad+ Packings

Sureflo™ Pusher Valve

Electronic Pressure Control with Rapid Clean

Faster flushing and clean-up.

No Wearable Cylinder

Full-Sized Manifold Filter

Filter handles more paint, preventing abrasives from reaching the gun tip.

Auto0iler™

Extra Deep Holster

(Skid model only)





The Impact 640 comes with RX-Pro Gun, 517 TR¹ Reversible Tip and 1/4" x 50' Airless Hose.

0.80 GPM

Recommended for medium and some large residential, commercial and industrial projects.

Features:

DuraLife™ Brusheless HE Motor

Optimized for every tip size and every painter's technique.

Electronic Pressure Control

Consistent pressure. Zero deadband.

Quad+ Packings

Auto0iler™

Fast Removable Fluid Section

T-slot piston and coarse thread make removal fast.

Telescoping Handle

Easy-Load Cart

Clean back loads in and out of vehicles easily. (Available on high rider model only)

Hose Wrap

Holds up to 150-feet of airless hose.





Both the Impact 740 and 840 come with RX-Pro Gun, 517 TR1 Reversible Tip and 1/4" x 50' Airless Hose.



Impact 740

The Impact 740 is designed for extended, heavy-duty performance on larger residential and commercial projects. This is the sprayer contractors turn to when the time comes to enter the big leagues.

	Impact 740	Impact 840	
SPECIFICATIONS			
Max. Delivery	0.80 GPM	1.00 GPM	
Max. Tip Size (1 Gun)	0.029"	0.032"	
(2 Guns)	0.017"	0.021"	
Max. Operating Pressure	3300 PSI	3300 PSI	
Motor	2.0 HP	2.3 HP	
WEIGHT			
High Rider	83 lbs.	83 lbs.	
Low Rider	81 lbs.	81 lbs.	
CONFIGURATIONS	PART NO.	PART NO.	
High Rider	805-007	805-009	
Low Rider	805-008	805-010	



The Impact 840 is a sprayer with more features and versatility for a greater variety of large residential, commercial — and even industrial — applications. This is the sprayer contractors turn to when the time comes to expand their business to tackle major projects.



IMPACT 840

1.00 GPM

Recommended for medium and some large residential, commercial and industrial projects.

Features:

DuraLife™ Brushless HE Motor

Optimized for every tip size and every painter's technique.

DigiTrac[™] Integrated Digital Display

Includes anti-theft lock to protect your investment.

- Advanced diagnostics
- Set pressure and actual working pressure readings
- ▶ Resettable gallon and run time counter
- ▶ Programmable service time (hour meter)

Quad+ Packings

Fast Removable Fluid Section

T-slot piston and coarse thread make removal fast.

Easy-Load Cart

Clean back loads in and out of vehicles easily. (Available on high rider model only)

Hose Wrap

Holds up to 150-feet of airless hose.

Electronic Pressure Control

Consistent pressure. Zero deadband.

Telescoping Handle

Large Pneumatic Tires



1.15 **GPM**

Recommended for applications using up to 2 guns in large residential, commercial and industrial projects.

Features:

DuraLife™ Brusheless HE Motor

Optimized for every tip size and every painter's technique.

Electronic Pressure Control

Consistent pressure. Zero deadband.

Quad+ Packings

Auto0iler™

Fast Removable Fluid Section

T-slot piston and coarse thread make removal fast.

Telescoping Handle

Easy-Load Cart

Clean back loads in and out of vehicles easily. (Available on high rider model only)

Hose Wrap

Holds up to 150-feet of airless hose.

Large Pneumatic Tires



Both the Impact 1040 and 1140 come with RX-Pro Gun, 517 TR1 Reversible Tip and 1/4" x 50' Airless Hose.



Impact 1040

For big projects requiring large tip sizes or more than one spray gun operating from a single unit, you can rely on the power and performance of the Impact 1040. This workhorse is perfect for large residential, commercial and industrial applications where speed and power are necessary to get the job done faster and with greater efficiency.

	Impact 1040	Impact 1140
SPECIFICATIONS		
Max. Delivery	1.15 GPM	1.20 GPM
Max. Tip Size (1 Gun)	0.033"	0.034"
(2 Guns)	0.022"	0.023"
Max. Operating Pressure	3300 PSI	3300 PSI
Motor	2.5 HP	2.6 HP
WEIGHT		
High Rider	98 lbs.	103 lbs.
Low Rider		100 lbs.
CONFIGURATIONS	PART NO.	PART NO.
High Rider	0552600	805-011
Low Rider		805-012



This fully featured sprayer offers the ultimate in functionality and convenience for the longest days and biggest projects. Capable of supporting the largest tip sizes and multiple guns, you can rely on the power and performance of the Impact 1140. It's perfect for large residential, commercial and industrial applications where speed and power are necessary.

EasyOut™ Fluid Section

T-slot piston and release mechanism makes removal fast and easy.

Available only on the Impact 1140.



2. Detach quick release hoses.





3. Pull handle under body. Slide out fluid section.

IMPACT 1140

1.20 GPM

Recommended for applications using up to 2 guns in large residential, commercial and industrial projects.

Features:

DuraLife[™] Brusheless HE Motor

Optimized for every tip size and every painter's technique.

DigiTrac™ Integrated Digital Display

Quad+ Packings

Auto0iler™

EasyOut™ Fluid Section

(See inset below).

Telescoping Handle



Easy-Load Cart (high rider model only)

Large Pneumatic Tires



13





PowrBeast 4700/4700T

The PowrBeast direct immersion electric airless sprayer provides unmatched durability and performance. The PowrBeast offers the innovative HydraStroke Technology™ with only one moving part, the Severe Service™ fluid section that has a long slow stroking piston all powered by a best in class Honda engine.

	4700T	4700
SPECIFICATIONS		
Max. Delivery	1.10 GPM	1.10 GPM
Max. Tip Size (1-Gun)	0.033"	0.033"
Max. Tip Size (2-Guns)	0.023"	0.023"
Max. Tip Size (3-Guns)	0.019"	0.019"
Max. Operating Pressure	3300 PSI	3300 PSI
Engine/Motor	2HP Brushless AC	2HP Brushless AC
Weight	176 lbs	177 lbs
Part Number	0537010	0537000



PowrBeast 4700T

POWRBEAST 4700/4700T

1.10 **GPM**

Recommended for large jobs where multiple guns are needed.

Features:

HydraStroke Technology™

Efficient and versatile with no clutch to burn

Severe Service™ Fluid Section

Powerful slow-stroking piston

Radiator Style Hydraulic Reservoir

Maximizes airflow to actively cool the system

Submersed Foot Valve

Maximizes suction for heavy graded materials (4700T)

Front Mounted Motor/Pump Assembly

Easy to access for maintenence and service

Cooling Shroud

Directs air movement across the electric motor keeping it cooler

Large 12" Pneumatic Tires

For increased portability and travel over rough surfaces

Built-In Lift Handles

For easy loading and unloading

5 Gallon Bucket Holder

The PowrBeast 4700T comes complete with M-4 Mastic Gun, SC-6+ 427 & 531 tip, Splatter Nozzle, 3/8" x 50' Hose.




The PowrBeast 4700 comes complete with RX-Pro Gun, 517 TR¹ Reversible Tip and 1/4" x 50' Airless Hose.



THE SPRAYERS OF CHOICE FOR SERIOUS CONTRACTORS WITH LARGE-SCALE JOBS.


These high-performance, heavy-duty paint sprayers use long-stroke, slow-cycling hydraulic piston technology for economical operation and dependable, long-term spraying.



Gas ConvertibilityEasily convert from Electric to Gas power. No tools required.



Belt GuardEasy access for converting from electric to gas power.



Speeflo® HydraDrive™Smooth, slow-stroking hydraulic drive provides extreme power and reliability.

Available on PowrTwin 6900 Plus and 8900 Plus.



Severe Service[™] 900 Pump
Cylinder and piston rod are tempered
with a proprietary heat-treating
process that increases pump life 150%
over competitive pumps. Self-adjusting
packings resist over-tightening and
help prevent premature wear.

POWRTWIN® 6900/8900 PLUS

1.25 **GPM**

Recommended for heavy coatings.

Features:

Slow and Long Stroking Hydraulic Piston

Maximizes fluid section life.

Accutrol[™] Pressure Control

From 400 to 3300 PSI

Speeflo® HydraDrive™

Severe Service[™] 900 Pump

Easy-Remove Filter

Only 3 turns to remove.

Easy-Access Belt Guard

For converting from gas to electric.

Convenient Pail Hook





The 8900 Plus comes with S-5 Gun, 517 TR1 Reversible Tip and 1/4" x 50' Airless Hose.



PowrTwin 6900 Plus

Designed and built for contractors who are serious about completing large scale painting projects quickly and profitably. PowrTwin 6900 Plus is ideal for professionals who want the slow-stroking power and long-term durability only Titan hydraulic piston sprayers offer.

PowrTwin 8900 Plus

A step up for projects that require greater power and output, the PowrTwin 8900 Plus is our best-selling hydraulic piston sprayer, favored by contractors who want to complete large application jobs in record time with high profit margins. Finally a portable sprayer that can handle new construction all the way up to protective coatings.

Direct Immersion Design for Ultra-Heavy Coatings

The choice for serious contractors. Titan's PowrTwin DI Plus models are designed to minimize the distance between the inlet valve and heavy, high solid coatings, enabling more efficient sprayer operation with less strain on the pump.

- ▶ Apply texture, architectural primers and finishes with the same sprayer
- Sprays ultra-heavy coatings including joint compound, high solid coatings, block filler, elastomerics and intumescents
- Spray splatter, orange peel and heavy knockdown textures with optional **Splatter Nozzle** (765-360)
- Siphon ultra-heavy coatings without starving the sprayer
- Pump cleans out faster, with less water or solvent
- Better weight distribution, lower center of gravity and large



	PowrTwin 6900 Plus Electric	PowrTwin 8900 Plus Electric	PowrTwin 6900 Plus DI Electric	
SPECIFICATIONS				
Max. Delivery	1.25 GPM	1.25 GPM	1.25 GPM	
Max. Tip Size (1 Gun)	.036"	.036"	.036"	
(2 Guns)	.026"	.026"	.026"	
Max. Operating Pressure	3300 PSI	3300 PSI	3300 PSI	
Engine	2.0 HP	2.0 HP	2.0 HP	
CONFIGURATIONS	PART NO.	PART NO.	PART NO.	
Electric	0290028	0290027	0290029	

POWRTWIN 6900 PLUS DI

1.25 **GPM**

Recommended for heavy coatings.

Features:

Submersed Foot Valve

Eliminates all pressure loss.

Slow-Stroking Hydraulic Piston

Maximizes fluid section life.

Accurate Pressure

From 400 to 3300 PSI

Easy Convertability

Convert to gas or electric power without any tools.

E-Z Swing Frame

Allows for less spillage during paint changes and lower height of unit for easy transportation.





The PowrTwin 6900 Plus and 6900 Plus DI come with S-3 Gun, 517 TR^1 Reversible Tip and 1/4" x 50' Airless Hose.

FINE FINISH SPRAYERS

There will always be projects where speed trumps transfer efficiency and yet a fine finish is still the ultimate goal. Even the best HVLP sprayer can't compete with the speed of an air-assisted airless unit and for those jobs where production speed is essential, contractors and finishing professionals turn to the power and precision of Titan airless and air-assisted sprayers.

Features:

Airless Power

Atomizes the heaviest coatings without thinning. Maintains perfect spray patterns with no spitting or spattering.

Versatile

Apply a wide range of coating materials. From the thinnest stains and lacquers to interior and exterior latex primers and paints.

Intelligent Design

Compact, simple and lightweight-these units are easy to use, easy to transport and easy to store.



exterior paints. Atomize all fine finish coatings at lower pressure for great control.

Also includes suction set for pumping directly from 5 gallon bucket.

Comes with GM3600 Gun with Flat Tip Assembly and 9/20 Brilliant Tip, 1/4" x 50' Bonded Fluid and Air Hose, 5' Fluid Whip and 5' Air Whip.

FD 655 Plus

The ED 655 Plus is a compact, lightweight, dedicated finishing system that's easy to use, easy to transport and, most importantly, dependable. For those projects and the contractors who tackle them, we designed the Titan ED 655 Plus.

Comes with RX-80 Gun, 412 Fine Finish Tip, 1/4" x 50' Airless Hose and 3/16" x 3' Airless Whip Hose.





MultiFinish[™] 440

The MultiFinish 440 is the highest performing Air Assisted unit available. It combines quiet operation and air cap pressure for the finest atomization possible. The MultiFinish sprays nearly all coatings with little to no reduction.

Comes with GM3600 Gun, SC-6+ Revesible Tip, 1/4" x 50' Bonded Fluid and Air Hose, 5' Fluid Whip and 5' Air Whip.

	AirCoat	ED 655 Plus	MultiFinish 440	
SPECIFICATIONS				
Max. Delivery	0.35 GPM	0.35 GPM	0.54 GPM	
Max. Tip Size	0.017"	0.017"	0.023"	
Max. Operating Pressure	2800 PSI	2800 PSI	3300 PSI	
Max. Air Pressure	35 PSI		35 PSI	
Motor	1/2 HP, TEFC	1/2 HP, TEFC	7/8 HP PMDC	
Fluid and Air Hose Length	50' with 5' Whip	50' with 3' Whip	50' with 5' Whip	
Weight	56 lbs.	27 lbs.	90 lbs.	
CONFIGURATIONS	PART NO.	PART NO.	PART NO.	
	0508074A	0508090	0524029	

Accessories:



GM 3600 AA Gun with Reversible Tip Guard 0524357

Design offers ergonomic comfort and a reversible tip system without sacrificing finish quality. Comes with a G-10 style filter and works with all standard reversible airless and fine finish tips.

Reversible flat tips are available. AirCap and tips sold separately.

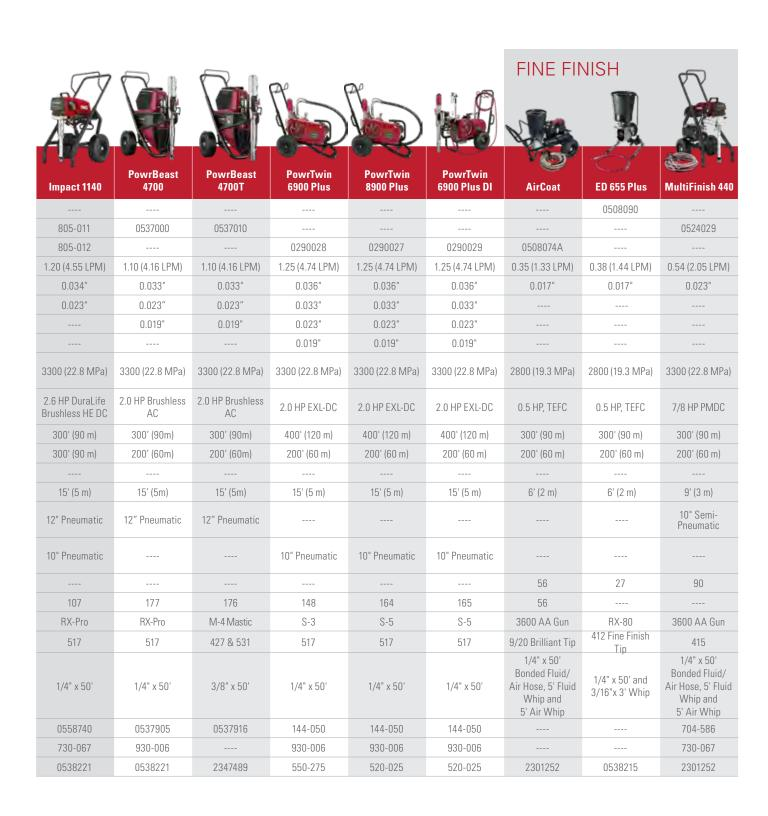


GM 3600 AA Gun with Flat Tip Guard 0524358 Includes a 9/20 flat tip.

Red/Clear 50-foot Bonded Hose 0524333

THE CONTRACTOR CHOICE FOR ELECTRIC AIRLESS PAINT SPRAYERS

					S	S	P
	A ::	0	0-	0			
					TO THE	NO TO	107-1
	Ve-T		1	1	Z L	A BLOOM	<i>H</i> 1 - 0
	<u></u>	-	-	-	1 77 0	1 17 0	17
	Impact 400	Impact 440	Impact 540	Impact 640	Impact 740	Impact 840	Impact 1040
Part Number - Skid	0532000	805-000	805-001	805-002			
Part Number - High Rider	0532001	805-016	805-006	805-004	805-007	805-009	0552600
Part Number - Low Rider		805-019	805-003	805-005	805-008	805-010	
Max Delivery (GPM)	0.47 (1.78 LPM)	0.54 (2.05 LPM)	0.60 (2.28 LPM)	0.70 (2.65 LPM)	0.80 (3.03 LPM)	1.00 (3.79 LPM)	1.15 (4.36 LPM)
Max Tip Size, 1-Gun	0.021"	0.023"	0.024"	0.027"	0.029"	0.032"	0.033"
Max Tip Size, 2-Guns					0.017"	0.021"	0.022"
Max Tip Size, 3-Guns							
Max Tip Size, 4-Guns							
Max. Operating Pressure (PSI)	3000 (20.7 MPa)	3300 (22.8 MPa)	3300 (22.8 MPa)	3300 (22.8 MPa)	3300 (22.8 MPa)	3300 (22.8 MPa)	3300 (22.8 MPa)
Electric Motor	3/4 HP	7/8 HP, DCX	1.2 HP DuraLife Brushless HE DC	1.55 HP DuraLife Brushless HE DC	2.0 HP DuraLife Brushless HE DC	2.3 HP DuraLife Brushless HE DC	2.5 HP DuraLife Brushless HE DC
Max. Hose Length	300' (90 m)	300' (90 m)	300' (90 m)	300' (90 m)	300' (90 m)	300' (90 m)	300' (90 m)
Max. Cord Length	200' (60 m)	200' (60 m)	200' (60 m)	200' (60 m)	300' (90 m)	300' (90 m)	300' (90 m)
Power Cord Length - Skid	6' (2 m)	9' (3 m)	9' (3 m)	9' (3 m)			
Power Cord Length - Cart	6' (2 m)	9' (3 m)	15' (5 m)	15' (5 m)	15' (5 m)	15' (5 m)	15' (5 m)
Tires - High Rider	10" Semi- Pneumatic	10" Semi- Pneumatic	10" Semi- Pneumatic	10" Semi- Pneumatic	10" Semi- Pneumatic	12" Pneumatic	12" Pneumatic
Tires - Low Rider		8" Semi- Pneumatic	8" Semi- Pneumatic	8" Semi- Pneumatic	10" Pneumatic	10" Pneumatic	
Weight - Skid (lbs)	27	42	42	42			
Weight - Cart (lbs)	50	69	69	69	87	87	98
Gun Included	RX-80	RX-80	RX-Pro	RX-Pro	RX-Pro	RX-Pro	RX-Pro
Reversible Tip Included	517	517	517	517	517	517	517
Airless Hose Included	1/4" x 50'	1/4" x 50'	1/4" x 50'	1/4" x 50'	1/4" x 50'	1/4" x 50'	1/4" x 50'
Repair Kit - Pump	0532911	704-586	704-586	704-586	805-1010	805-1010	0558740
Manifold Filter - Pump	540-030	730-067	730-067	730-067	730-067	730-067	730-067
Repair Kit - Gun	0538215	0538215	0538221	0538221	0538221	0538221	0538221





PLATINUM

PROGRAM

GET A SPARE FLUID SECTION

and save up to 80% off

when you purchase a qualifying sprayer below:

Impact® 400

\$10995 (\$149.08 CAD)

2

Impact 440, 540, 640, 740, 840; MultiFinish® 440; GPX 85; PowrLiner® 2850 \$22495 (\$305.02.CAD)

THE IMPACT 440, 540 and 640 FLUID SECTIONS INCLUDES \$375 in ADDED FEATURES

3

Impact 1040, 1140; **GPX** 130

\$24995 (\$338.92 CAD)

4

GPX 165, 220; **PowrTwin®** 4900, 6900, 8900, 12000 Plus; **PowrLiner** 4955, 6955, 8955; **PowrTex®** 1200SF

\$32495 (\$440.61 CAD)

5

PowrBeast[™] 4700, 4700T, 7700. 9700

\$34995 (\$475.93 CAD)

AirCoat® 423, 620; PowrCoat™ 630 \$39995 (\$542.31.CAD)

7 Fee

PowrCoat™ 730, 745, 940, 960, 975, 1045, 1064, 1072; **Hydra™** Pro IV

\$**59995** (\$813.49 CAD) ELITE

PROGRAM

GET A PERMASTROKE™ KIT

And save up to 55% off

when you purchase a qualifying sprayer below:

TEVEL LEVEL

AirCoat

\$**79**95 (\$107.94 CAD)

2

Elite™ 3500; PowrLiner 3500 \$10995 (\$149.08 CAD)

PLATINUM

FIELD SERVICEABLE FLUID SECTION

When you purchase a new Titan sprayer, be sure to take advantage of our exclusive WearGuard Platinum or Elite Program where you can save big on a spare fluid section or PermaStroke kit.

Save yourself the time and frustration of making an extra trip and waiting for parts to arrive. The replacement is quick and easy, requiring no special tools.



*Tax not included. Prices subject to change

5/18 SL40135 JB71847A





CONNECTOR APPAvailable for download
theconnectorapp.com

Call Technical Services at 1-800-526-5362 for complete warranty information.

Tor complete warranty information.