

GRACO® XTREME® XL PASSIVE FIRE PROTECTION SINGLE COMPONENT SPRAYER



Company Profile

Since 1944, Marco has developed a strong tradition of providing innovative and reliable products and services to the surface preparation and protective coatings industries. We are the world's premier provider of Abrasives, Blasting Equipment, Coating Equipment, Engineered Systems, Rental Equipment, Safety Equipment, Service, and Repair.

Through innovative designs and a total commitment to quality, Marco manufactures products that increase production rates, create a safer workplace, and reduce maintenance costs. Marco's industry experience, manufacturing capabilities, legendary customer service, product availability, logistics services, and technology leadership is your assurance that we deliver high quality products and services, providing the best value to you, our customer.

The Marco Difference

- Industry Experience With Marco on your team, you have access to expertise which can only come from decades of industry leadership. We have organized our engineering department, production specialists, customer operations, and safety support into a "Center of Competence." As a Marco customer, you have access to hundreds of years of cumulative experience related to your operations.
- Manufacturing Excellence Marco is a U.S. based, ISO 9001:2008 certified manufacturer of equipment for the Surface Preparation and Protective Coatings industries. Marco's engineers benchmark the industry to ensure that we design and manufacture superior products that set the "Gold Standard" for performance, safety, and quality.
- Legendary Customer Service Marco's legendary customer service team is staffed by friendly, highly-trained individuals who are focused on providing the highest level of product support, order accuracy, and customer satisfaction.
- Product Availability We stock over 10,000 SKU's and have over 45 shipping locations to serve North American
 and International markets for all major brands of blasting and painting equipment. As the largest provider of surface
 preparation and protective coatings equipment in the world, our inventory levels and product availability are
 unmatched.
- Logistics Services Marco's in-house logistics team is dedicated to moving your shipment anywhere in the world. We move over 14,000 truckloads every year, allowing you to save on freight costs by leveraging our buying power. Lower your process costs with a single invoice, which includes product and freight.
- Technology Leadership Our website provides: Operator's Manuals, Part Numbers and Schematics Guides, MSDS information, and Features and Specifications Guides, providing access to information 24/7. Our Extranet application allows you to receive quotes and place orders online. Our Intranet maintains a complete record of your purchase history to assist with ongoing support of your existing equipment and future purchasing decisions.

Vision Statement

Marco is the world's premier provider of Abrasives, Blasting Equipment, Coating Equipment, Engineered Systems, Rental Equipment, Safety Equipment, Service, and Repair.

Mission Statement

Marco provides strong leadership and innovation to the surface preparation and protective coatings industries We dedicate our efforts to the continuous improvement of our products, services, processes, people, and most importantly, the quality of our customer's experience.

Quality Policy

Marco is committed to providing superior quality in the design, manufacturing, distribution, rental, service, and repair of our products. Our ISO 9001:2008 certification extends throughout all operations in all locations. Continuous improvement of our processes and supply chain Integration comprise the core of our business strategy for delivering exceptional quality and value in all Marco products and services.

Management Philosophy

We are a company dedicated to the success of every customer and associate. We discuss, debate, challenge, measure, and test our ideas. We will be boundless and limitless in our passion to improve. Through sound leadership and dedicated associates, we will ensure a long term, profitable future for Marco, our associates, customers, and suppliers.

TABLE OF CONTENTS

Company Profile	2
Table of Contents	3
Graco [®] Xtreme [®] XL Passive Fire Protection	
Single Component Sprayer	4-26
Graco® Xtreme® XL Passive Fire Protection	
Single Component Sprayer Part Numbers	4-5
Graco® Xtreme® XL Passive Fire Protection	
Single Component Sprayer Schematics	6-7
Xtreme® XL Air Motor	
Xtreme® XL Air Valve	
290cc Lower Displacement Pump Repair Parts	
Xtreme® Seal Repair Kits	
Tuff-Stack™ Repair Kits	16-17
X-Tuff® Repair Kits	
Cart	
Xtreme® XL Pumpline	
Ram Frame	
Platen Check Valve	
Static Mixer	
Static Mixer	20
Optional Accessories	27-28
Static Mixers	
Static Mixer Replacement Parts	
1/2" I.D. Airless Spray Hose	
3/4" I.D. Airless Spray Hose	
Maintenance Notes	29-31

	GRACO® XTREME® XL PASSIVE FIRE PROTECTION SPRAYERS			SPRAYERS
Part Numbers	Cart Included	Air Motor	1/2" I.D. Hose	Graco® XHF™ Spray Gun with XHD™ 429 Tip
20G24X069	X	Xtreme® XL	25 Ft.	X
20G24X068		Xtreme® XL	25 Ft.	Х

GRACO® XTREME® XL PASSIVE FIRE PROTECTION SPRAYER – SPECIFICATIONS			
Maximum Fluid Working Pressure	7,250 psi		
Pump Lower Output per Cycle	290cc		
Motor	Xtreme® XL Air Motor		
Maximum Air Working Pressure	100 psi		
Maximum Air Inlet Pressure	100 psi		

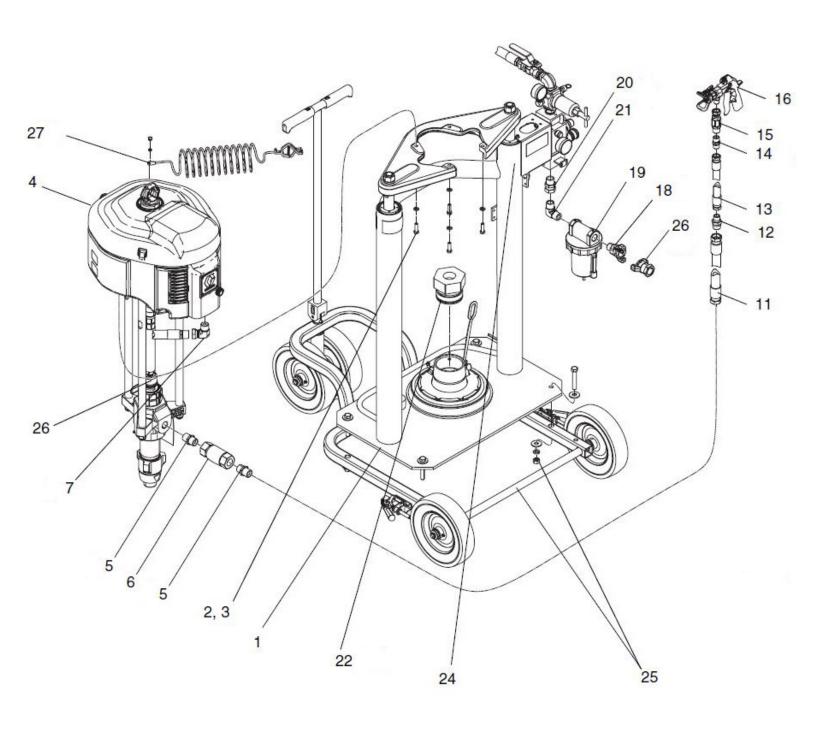


20G24X069

Graco® Xtreme® XL Passive Fire Protection Sprayer

Item#	Part#	Description
Fig. 1		
1	_	Dual Post Ram
2	20G100133	3/8" Lock Washer (Quantity of Four)
3	_	Hex Head Screw Cap (Quantity of Four)
4	_	Xtreme® Passive Fire Protection XL Pump
5	20G160032	Pipe Nipple (Quantity of Two)
6	20G16T481	3/4" Check Valve
7	20G160327	3/4" x 3/4" 90° Union Swivel
11	20GH67550	Coupled Hose, 3/4" I.D. – 6500 psi
12	20G16R883	3/4" x 1/2" Reducing Nipple Fitting
13	20GH75025	1/2" x 25' Airless Hose – 7250 psi
14	20G158491	1/2" x 1/2" Nipple
15	20G24P834	1/2" (F) x 3/8" Gun Swivel – 6500 psi
16	20G262854	XHF™ 4-Finger Gun with XHD™ 429 Tip
18	20G113429	Male Air Line Coupler – 3/4" NPT
19	20G117628	Filter Air 3/4" Auto Drain
20	20G157785	3/4" x 3/4" Union Swivel, Carbon Steel
21	20G295847	90° Elbow Fitting
22	_	Platen Adapter
24	_	Identification Label
25	20G16P434	Ram Cart (20G24X069 only)
26	20G113430	Female Airline Coupler – 3/4" NPT
27	20G238909	Ground Wire and Clamp
_	20G206994	Throat Seal Liquid – 8 oz.
_	20G24P832	Mix Line and Gun Kit (Includes Item #'s: 5, 6, 11, 12, 13, 14, 15, and 16)
_	206M566	Part Numbers and Schematics Guide – Graco® Xtreme® XL Passive Fire Protection Airless Spray Pumps
_	206M537	Part Numbers and Schematics Guide – Graco® XHF™ Spray Gun
_	209V508	Operator's Manual – Graco® Xtreme® Pump Packages

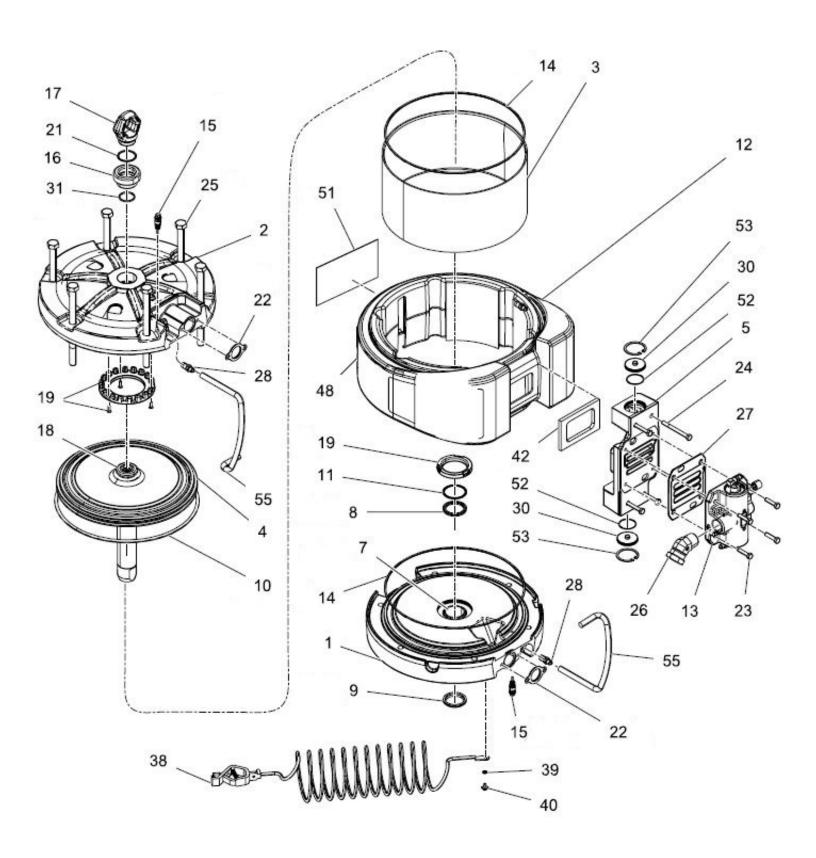
Figure 1: Graco® Xtreme® XL Passive Fire Protection Sprayer



Graco® Xtreme® XL Air Motor

Item#	Part#	Description	Item#	Part#	Description
Fig. 2			31	20GC20987	Packing O-Ring
_	20G24X856	Xtreme® XL Air Motor	38	20G244524	Ground Wire with Clamp
1	20G24X559	Bottom Cover			(Includes Item #: 38a)
2	20G24W584	Top Cover	38a	20G290079	Grounding Warning Tag
3	20G24X561	Cylinder Kit	39	20G111307	External Washer Lock
4	20G24X557	Piston Motor Kit	40	20G116343	Ground Screw
5	20G16Y968	Manifold Exhaust	42	20G17C776	Muffler Gasket
7	_	Bearing Sleeve	51	20G15F674	Motor Safety Label
8	_	Packing U-Cup	52	20G205020	Packing O-Ring
9	_	Seal Rod Wiper	53	20G557832	Retainer Ring
10	_	Piston O-Ring		00040000	(Quantity of Two)
11	_	Retaining Ring	55	20G128090	Coupled Hose (Quantity of Two)
12	20G24X560	Muffler Cover		20G24X557	Piston/Rod Assembly
13	20G24X562	Air Valve	_	200247337	Repair Kit (Includes Item
14	20G109486	Packing O-Ring			#'s: 4 and 18)
		(Quantity of Two)	_	20G24X558	Air Motor Soft Parts Repair
15	20G24A366	Pilot Valve			Kit (Includes Item #'s: 8, 9,
		(Quantity of Two)			10, 11, 14, 15a-d, 22, and
15a	20G155685	Packing O-Ring, Middle		00004)/550	42)
15b 15c	— 20G154741	Packing U-Cup, Shaft Packing O-Ring, Bottom	_	20G24X559	Bottom End Cap Repair Kit (Includes Item #'s: 1, 7, 8,
15d	20G197650	Buna O-Ring, Top			9, 11, and 19)
16	20G16D001	Lift Ring Adapter	_	20G24X560	Muffler Repair Kit (Includes
17	20G15F931	Lift Ring 1-9/16"			Item #'s: 12, 42, and 51)
18	20GNXT106	Bumper Piston,	_	20G24X561	Cylinder Repair Kit
		with Magnet			(Includes Item #'s: 3, 14,
19	20G24A916	Bumper Kit			and 46)
21	20G108014	Packing O-Ring	_	20G24A915	Bumper Kit (Includes
22	_	End Cap Gasket			Item #'s: 19, 20, and 29)
		(Quantity of Two)			
23	20G110036	Stud (Quantity of Four)			
24	20G17B389	Screw, M8 x 1.25 x 85mm			
		(Quantity of Four)			
25	20G127582	Screw, 5/8-11 x 8.5"			
26		(Quantity of Six)			
26	-	Swivel Fitting			
27	20G24X565	Valve Gasket (Quantity of Two)			
28	20G555749	Adapter Fitting			
20	20000170	(Quantity of Two)			
30	20G17C974	Manifold XL Air Cap			
		(Quantity of Two)			

Figure 2: Graco® Xtreme® XL Air Motor

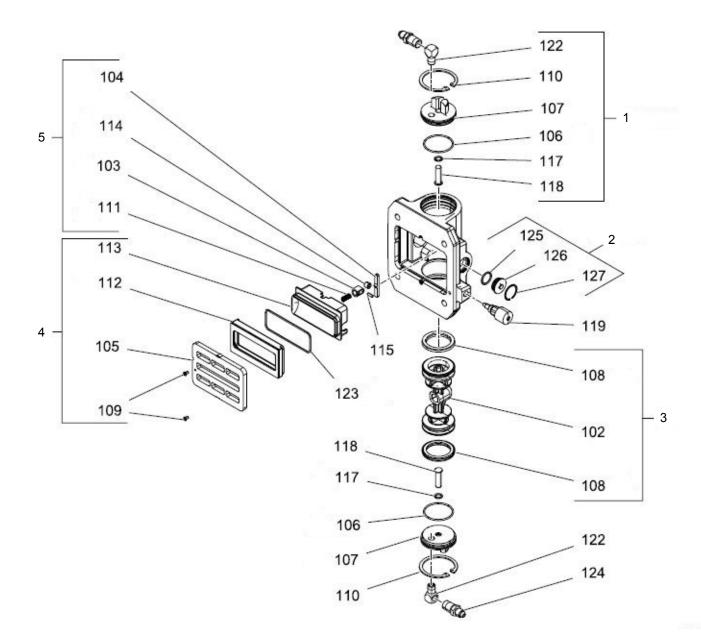


Graco® Xtreme® XL Air Valve

Item#	Part#	Description
Fig. 3		
_	20G24X562	Graco® Xtreme® XL Air Valve
1	20G24X566	Cap with Push Button Assembly (Includes Item #'s: 106, 107, 110, 117, 118, 122, and 124)
2	20G24X568	DataTrack™ Plug Assembly (Includes Item #'s: 125, 126, and 127)
3	20G24X569	Valve Piston with Seals Repair Kit (Includes Item #'s: 102 and 108)
4	20G24X564	Base/Cup Repair Assembly (Includes Item #'s: 112, 113 ,123, 105, and 109)
5	20G24X567	Roller Assembly (Includes Item #'s: 103,104, 111, 114, and 115)
_	_	Housing
102	_	Piston
103	_	Detent Piston
104	_	Detent Cam
105	_	Air Valve Plate
106	20G104010	Packing O-Ring (Quantity of Two)
107	_	Air Valve Cap (Quantity of Two)
108	_	U-Cup Packing (Quantity of Two)
109	_	Thread Forming Screw (Quantity of Two)
110	20G557832	Retainer Ring (Quantity of Two)
111	_	Detent Spring
112	_	Cup Base
113	_	Air Valve Cup
114	_	Detent Roller
115	_	Detent Pin
117	20G154741	Packing O-Ring (Quantity of Two)
118	_	Reset Button (Quantity of Two)
119	20G16Y668	Needle Valve
122	20G15K783	Street Elbow Fitting (Quantity of Two)
123	20G295640	O-Ring
124	20G555749	Connector (Quantity of Two)
125	20G104130	Packing O-Ring
126	_	Valve Plug
127		Retaining Ring

⁻ Not Available for Individual Sale

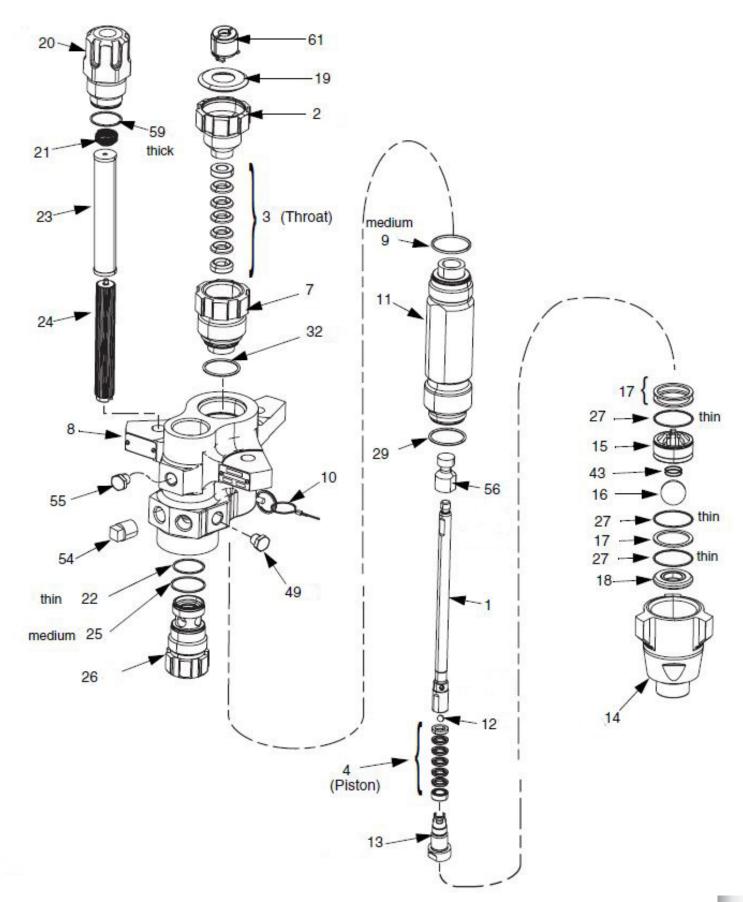
Figure 3: Graco® Xtreme® XL Air Valve



290cc Xtreme® Sprayer Lower Displacement Pump

Item#	20GL290C1 20GL290C3 (No Built-In Filter)	20GL290C2 (Built-In Filter)	Description
Fig. 4			
1	20G24B825	20G24B825	Displacement Rod
2	20G15K031	20G15K031	Packing Nut
3	_	_	Stack Packings, Throat (See Fig. 5, 6, and 7)
4	_	_	Stack Packings, Piston (See Fig. 5, 6, and 7)
7	20G197327	20G197327	Packing Cartridge, Throat
8	20G197335	20G197337	Housing Outlet
9	20G244893	20G244893	O-Ring, Top Cylinder, PTFE Medium (Quantity of 10)
10	20G244826	20G244826	Self-Locking Pin
11	20G197319	20G197319	Lower Cylinder
12	20G244899	20G244899	Ball Piston (Quantity of Three)
13	20G24B830	20G24B830	Piston Valve
14	20G197304	20G197304	Inlet Housing
15	20G198647	20G198647	Inlet Ball Guide
16	20G253030	20G253030	Inlet Ball (Quantity of Three)
17	20G244856	20G244856	Inlet Shim Ball Guide (Quantity of Nine)
18	20G197344	20G197344	Inlet Seat
19	20G247395	20G247395	Throat Seal Plug (Quantity of 10)
20	_	20G16M461	Top Filler Cap
21	_	20G171941	Compression Spring
22	_	20G244895	Thin Filter O-Ring, PTFE (Quantity of 10)
23	_	20G224459	Strainer, 60 mesh screen
24	_	20G186075	Filter Support
25	_	20G262484	Filter O-Ring, Medium, PTFE (Quantity of 10)
26	_	20G16M462	Lower Filter Cap
27	20G244894	20G244894	Foot Valve and Cylinder Bottom O-Ring, PTFE thin (Quantity of 10)
30	20G172479	20G172479	Warning Tag
32	20G244891	20G244891	Throat Cartridge O-Ring, PTFE thin (Quantity of 10)
38	_	20G158491	Nipple Fitting, Outlet, 1/2"
39	_	20G24N518	Packless Plug, 1/2"
40	_	20G245143	Pressure Dump Valve
41	_	20G116746	Barbed Fitting, Plated
42	_	20G116750	Nylon Tube
49	20G101754	20G198292	Pipe Plug
59	_	20G262483	Filter O-Ring, PTFE thick (Quantity of 10)

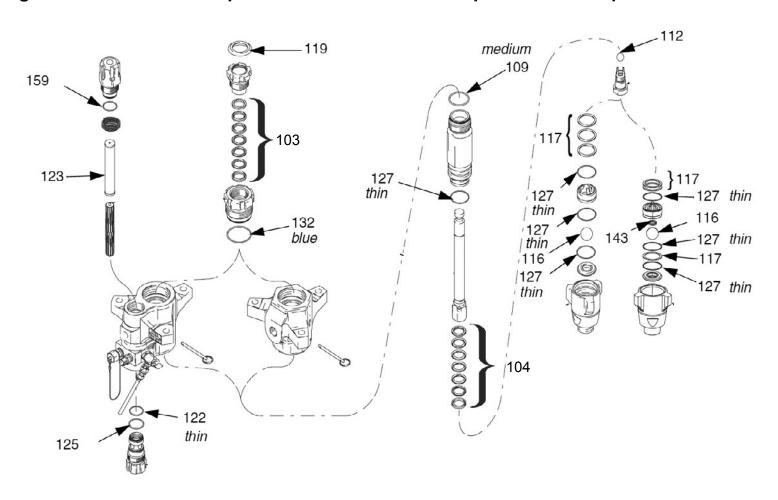
Figure 4: 290cc Xtreme® Sprayer Lower Displacement Pump

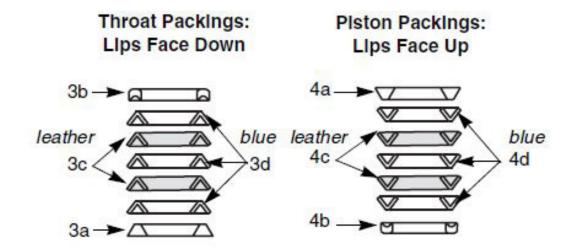


Xtreme® Seal Repair Kit for 290cc Lower Displacement Pump

Item#	Part#	Description
Fig. 5		
_	20G24F963	Xtreme Seals™ Repair Kit Includes Item #'s: 1 (Quantity of Two); 2 (Quantity of Two); 3 (Quantity of Four); 4 (Quantity of Six); 5 (Quantity of Four); 6 (Quantity of Two); 7, 8, 9, 10 (Quantity of Three); and 11
103	_	Throat Packings
3a	20G244885	Male Gland (Quantity of Four)
3b	20G244879	Female Gland (Quantity of Four)
3c	20G244873	V-Packing, Leather (Quantity of 10)
3d	20G244867	V-Packing, UHMWPE (Quantity of 10)
104	_	Piston Packings
4a	20G244886	Male Gland (Quantity of Four)
4b	20G244880	Female Gland (Quantity of Four)
4c	20G244874	V-Packing, Leather (Quantity of 10)
4d	20G244868	V-Packing, UHMWPE (Quantity of 10)
109	20G244893	PTFE O-Ring, Top Cylinder Medium (Quantity of 10)
112	20G244899	Ball Piston, 1" (25 mm) (Quantity of Three)
116	20G253030	Ball Inlet, 1-1/2" (38 mm) (Quantity of Three)
117	20G244856	Shim Inlet, Ball Guide (Quantity of Nine)
119	20G244999	Throat Seal Plug, 1-3/4" (Quantity of 10)
	20G247395	Throat Seal Plug, 2-1/2" (Quantity of 10)
122	20G244895	Filter O-Ring, Thin, PTFE (Quantity of 10)
123	20G238436	Strainer, 30 mesh screen, 5.65" (Quantity of 25)
_	20G224458	Strainer, 30 mesh, 5.65" (Quantity of Two)
_	20G238438	Strainer, 60 mesh, 5.65" (Quantity of 25)
_	20G224459	Strainer, 60 mesh, 5.65" (Quantity of Two)
125	20G262484	Filter O-Ring, Medium, PTFE (Quantity of 10)
_	20G244896	Filter O-Ring For Series A Pumps (Quantity of 10)
127	20G244894	O-Ring, PTFE, Thin (Quantity of 10)
143	20G116802	Foot Valve Spring (20G262795 only)
159	20G262483	Top Cap O-Ring, PTFE <i>(Quantity of 10)</i>
	20G244895	Top Cap O-Ring For Series A Pumps (Quantity of 10)
_	209V021	Operator's Manual – Graco® Xtreme® Pump Lowers

Figure 5: Xtreme® Seal Repair Kit for 290cc Lower Displacement Pump

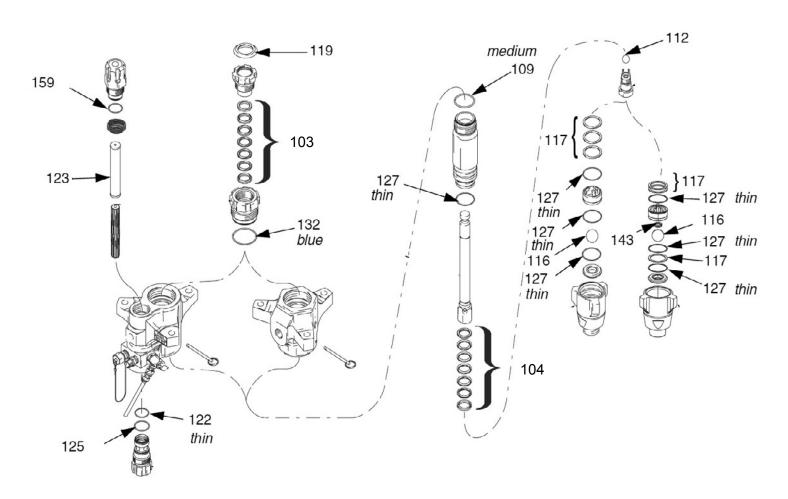




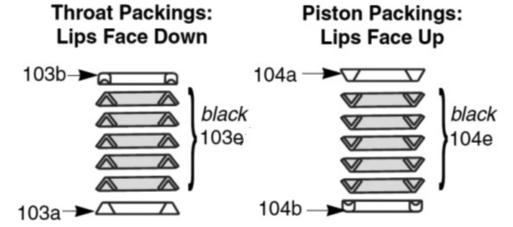
Tuff-Stack™ Repair Kit for 290cc Lower Displacement Pump

Item#	Part#	Description
Fig. 6		
_	20G24F964	Tuff-Stack™ Repair Kit Includes Item #'s: 1 (Quantity of Two); 2 (Quantity of Two); 3 (Quantity of Four); 4 (Quantity of 10); 5 (Quantity of Two); 6 (Quantity of Four); 7, 8, 9 (Quantity of Three); and 10
103 103a 103b	20G244885 20G244879	Throat Packings Male Gland (Quantity of Four) Female Gland (Quantity of Four)
103e	20G244861	V-Packing Carbon-Filled, PTFE/UHMWPE, Blue (Quantity of 10)
104 104a	— 20G244886	Piston Packings Male Gland (Quantity of Four)
104a	20G244880	Female Gland (Quantity of Four)
1046	20G244862	V-Packing Carbon-Filled, PTFE/UHMWPE, Blue (Quantity of 10)
109	20G244893	PTFE O-Ring, Top Cylinder Medium (Quantity of 10)
112	20G244898	Ball Piston, 7/8" (22 mm) (Quantity of Three)
116	20G253030	Ball Inlet, 1.5" (38 mm) (Quantity of Three)
117	20G244856	Shim Inlet, Ball Guide (Quantity of Nine)
119	20G244999	Throat Seal Plug, 1-3/4" (Quantity of 10)
_	20G247395	Throat Seal Plug, 2-1/2" (Quantity of 10)
122	20G244895	Filter O-Ring, Thin, PTFE (Quantity of 10)
123	20G238436	Strainer, 30 mesh screen, 5.65" (Quantity of 25)
_	20G224458	Strainer, 30 mesh, 5.65" (Quantity of Two)
_	20G238438	Strainer, 60 mesh, 5.65" (Quantity of 25)
_	20G224459	Strainer, 60 mesh, 5.65" (Quantity of Two)
125	20G262484	Filter O-Ring, Medium, PTFE (Quantity of 10)
—	20G244896	Filter O-Ring For Series A Pumps (Quantity of 10)
127	20G244894	O-Ring, PTFE, Thin (Quantity of 10)
143	20G116802	Foot Valve Spring (20G262795 only)
159	20G262483	Top Cap O-Ring, PTFE (Quantity of 10)
	20G244895	Filter O-Ring For Series A Pumps (Quantity of 10)
_	209V021	Operator's Manual – Graco® Xtreme® Pump Lowers

Figure 6: Tuff-Stack™ Repair Kit for 290cc Lower Displacement Pump



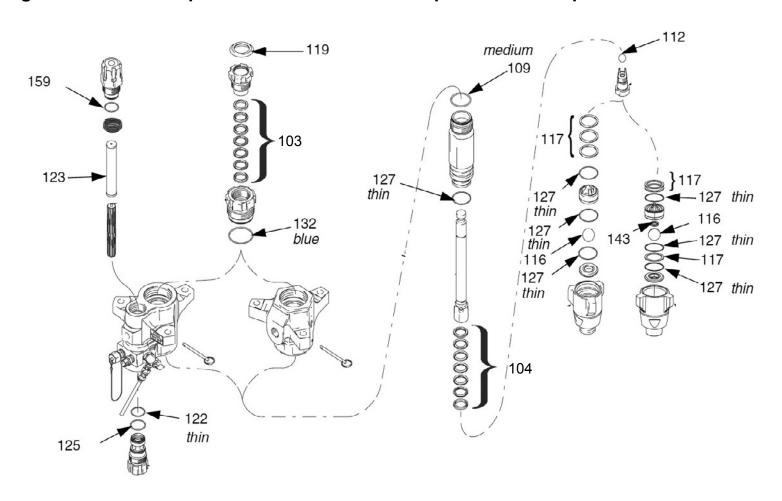
Tuff-Stack[™] Seal Repair Kit 24F964



X-Tuff™ Repair Kit for 290cc Lower Displacement Pump

Item#	Part#	Description
Fig. 7		
_	20G262795	X-Tuff™ Repair Kit Includes Item #'s: 1 (Quantity of Two); 2 (Quantity of Two); 3 (Quantity of Four); 4 (Quantity of Six); 5 (Quantity of Four); 6 (Quantity of Two); 7, 8, 9, 10 (Quantity of Three); and 11
103 103a 103b 103c 103d	20G244885 20G244879 20G244861 20G244867	Throat Packings Male Gland (Quantity of Four) Female Gland (Quantity of Four) V-Packing Carbon-Filled, PTFE/UHMWPE, Blue (Quantity of 10) V-Packing, UHMWPE, Black (Quantity of 10)
104 104a 104b 104c 104d	— 20G244866 20G244880 20G244862 20G244868	Piston Packings Male Gland (Quantity of Four) Female Gland (Quantity of Four) V-Packing Carbon-Filled, PTFE/UHMWPE, Blue (Quantity of 10) V-Packing, UHMWPE, Black (Quantity of 10)
109	20G244893	PTFE O-Ring, Top Cylinder Medium (Quantity of 10)
112	20G244898	Ball Piston, 7/8" (22 mm) (Quantity of Three)
116	20G253030	Ball Inlet, 1.5" (38 mm) (Quantity of Three)
117	20G244856	Shim Inlet, Ball Guide (Quantity of Nine)
119	20G244999	Throat Seal Plug, 1-3/4" (Quantity of 10)
_	20G247395	Throat Seal Plug, 2-1/2" (Quantity of 10)
122	20G244895	Filter O-Ring, Thin, PTFE (Quantity of 10)
123	20G238436	Strainer, 30 mesh screen, 5.65" (Quantity of 25)
	20G224458	Strainer, 30 mesh, 5.65" (Quantity of Two)
_	20G238438	Strainer, 60 mesh, 5.65" (Quantity of 25)
_	20G224459	Strainer, 60 mesh, 5.65" (Quantity of Two)
125	20G262484	Filter O-Ring, Medium, PTFE (Quantity of 10)
—	20G244896	Filter O-Ring For Series A Pumps (Quantity of 10)
127	20G244894	O-Ring, PTFE, Thin (Quantity of 10)
143	20G116802	Foot Valve Spring (20G262795 only)
159	20G262483	Top Cap O-Ring, PTFE (Quantity of 10)
	20G244895	Filter O-Ring For Series A Pumps (Quantity of 10)
—	209V021	Operator's Manual – Graco® Xtreme® Pump Lowers

Figure 7: X-Tuff™ Repair Kit for 290cc Lower Displacement Pump



X-Tuff™Seal Repair Kit 262795

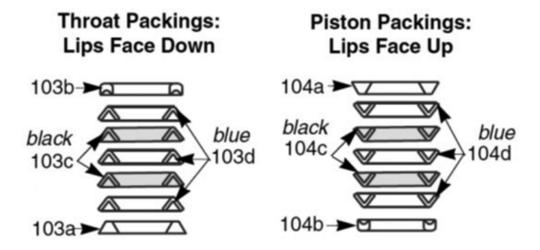
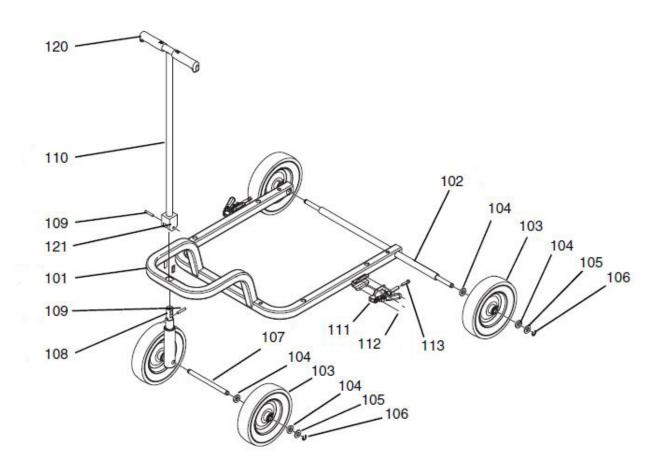


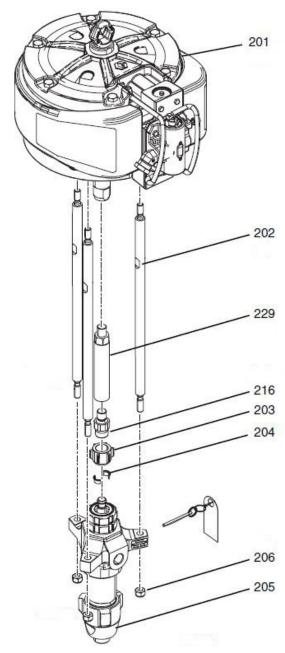
Figure 8: Cart



Part#	Description
20G16P434	Ram Cart
_	Axle
20G113807	Urethane Wheel, Flat Free
20G191824	Space Washer
20G111841	5/8" Plain Washer
20G101242	External Retaining Ring
20G15A913	Axle
_	Axle
20G124291	Spring Pin
20G258982	Cart Handle
_	Brake
20G112788	Socket Head Cap Screw
20G102962	Socket Head Cap Screw
20G116139	Handle Grip
_	Arrow Label
	20G16P434 — 20G113807 20G191824 20G111841 20G101242 20G15A913 — 20G124291 20G258982 — 20G112788 20G102962

[—] Not Available for Individual Sale

Figure 9: Xtreme® XL Pumpline



Item#	Part#	Description
Fig. 9		
201	20G24X856	6500 Xtreme® XL Air Motor (See Fig. 2)
202	20G17D232	Tie Rod (Quantity of Three)
203	20G184129	Coupler Collar (Quantity of Two)
204	20G184098	Nut Coupling
205	20GL29HC7	Xtreme Lower (See Fig. 4)
206	20G15U606	Lock Nut (Quantity of Three)
216	20G184583	Adapter Rod
229	20G17D231	Adapter Rod

Ram Frame

Kalli Fid		Description
Item# Fig. 10	Part#	Description
301	_	Ram Weldment
302	_	Ram Piston Subassembly
302	_	(Includes Item #'s: 302a – 302p)
302a	_	Ram Piston Rod
302b	20G15M295	Ram End Cap Bearing
302c 302d	20G15U979 20G160258	Spring Straight Pin O-Ring Packing, Buna-n
302e	20G156698	O-Ring Packing
302f	20G183943	Piston
302g	20G101535	Full Hex Nut
302h 302j	20H101533 20G156401	Spring Lock Washer O-Ring Packing
302k	_	Ram End Cap Bearing
3021	20G15F453	Retaining Ring Retainer
302m 302n	20G160138	Compression Spring Lubricant, grease
302n	_	Thread Sealant
303	_	Retaining Ring
304	20G255296	Mounted Bracket
305	20G100016	Lock Washer
306	20G101682	Cap Head Socket Screw
307	20G24C824	Ram Air Control, Hydraulic
308	20G297151	Elbow Fitting
310	_	Crush/Pinch Safety Label
312	_	Shutoff Valve Label
313	20GC32467	Drum Stop
314	20GC38185	Lock Washer
315	20GC19853	Socket Head Cap Screw
318	20G16F014	T-Handle Air Regulator
319	20G157785	Swivel Fitting
320	20G100960	Air Pressure Gauge
321	20G103347	Safety Valve, 100 psi
322	_	3/4-14 Street Elbow
323	20G113218	3/4" Vented Ball Valve
324	20G101689	Air Pressure Gauge
326	20GC20487	Hex Nipple
327	20G100840	Street Elbow
328	20GC12034	Coupled Hose, 72"
331	_	Shelf Bracket, D60, 3400/6500
332	20G101533	Spring Lock Washer
333	20G101535	Full Hex Nut
334	20G198442	Mix Manifold Retaining Strap
335	20G16U676	Inducter Plate – 20L Platen (See Fig. 11)
_	20G257622	Repair Kit (Includes Item #'s: 302a – 302p, 303, and 310)
		(molados item #3. 502a — 502p, 505, and 510)

Figure 10: Ram Frame

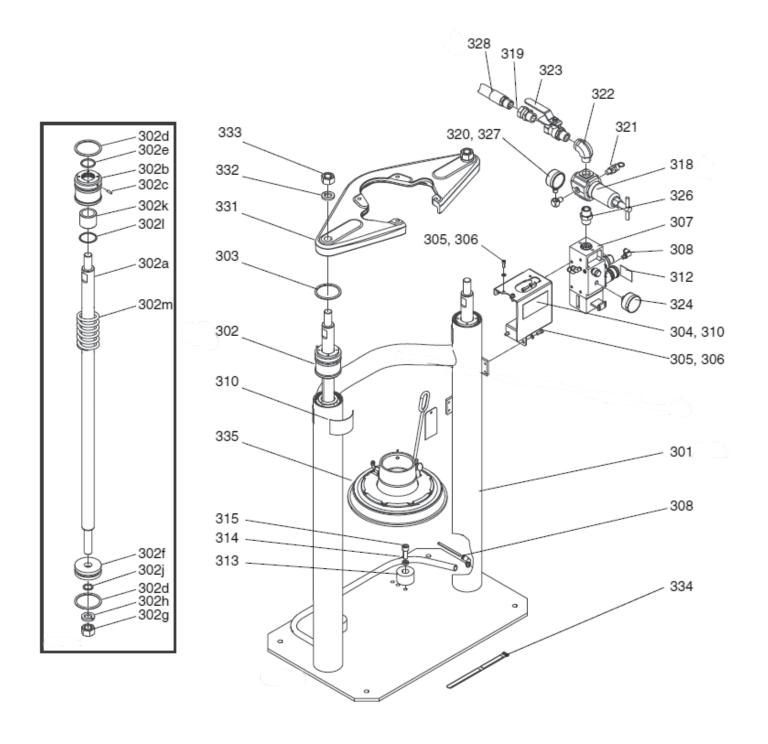
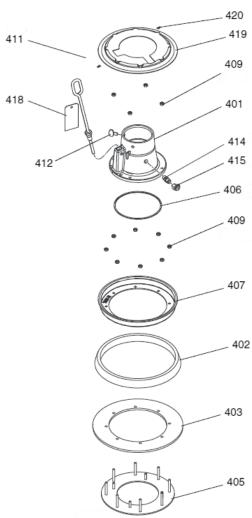
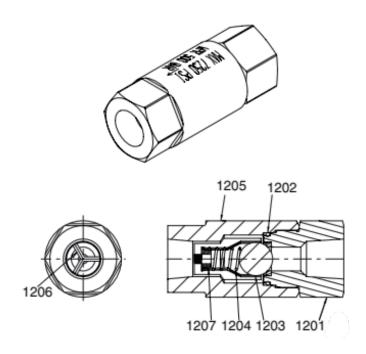


Figure 11: Platen



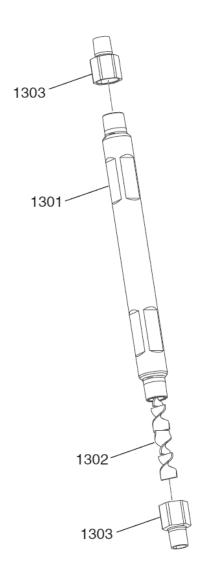
Item#	Part#	Description
Fig. 11		
_	20G16U676	20L Platen
401	_	Base
402	20G276049	Spacer
403	20G262936	Main Wiper
405	_	Platen Bottom Plate
406	20G121829	Packing O-Ring
407	_	Clamp Retainer
409	_	1/4-20 Hex Head Keps Nut
411	20G257697	Stainless Steel Bleed Handle
412	_	5/16-18 x 1/2" Carbon Steel Thumb Screw
413	20G112358	O-Ring Packing
414	20G122056	Check Valve
415	20GC20350	90° Elbow
418	_	Instruction Tag
419	20G15W184	20L Cover Shroud
420	20G16U740	Hairpin Cotter Pin (Quantity of 10)
— Not Availa	ble for Individual Sale	

Figure 12: Check Valve



Item#	Part#	Description
Fig. 12		
_	20G16T481	Check Valve, 7250 psi
1201	_	Seat Nut
1202	20G102595	O-Ring Packing
1203	20G100279	Metallic Ball
1204	20G108361	Compression Spring
1205	_	Ball Check Housing
1206	20G181492	Ball Guide
1207	20G181535	Retainer Spring

Figure 13: Static Mixer



Item#	Part#	Description
Fig. 13		
_	20G16T316	Static Mixer, 12 Element, Stainless Steel
1301	_	Tube Mixer
1302	20G24P886	12 Element, Stainless Steel Mixer
1303	20G16T315	3/4" NPT (F) x 1/2" NPT Reducing Bushing
1304	_	Stainless Steel Pipe Sealant

⁻ Not Available for Individual Sale

OPTIONAL ACCESSORIES

		STATIC MIXERS				
	Part Numbers	Diameter	Length	Pressure Limit	Housing Material	Element Material
	20TAH100206	1/4"	3.75"	8,500 PSI	Stainless Steel	Stainless Steel
*	20TAH100212	1/4"	7"	8,500 PSI	Stainless Steel	Stainless Steel
	20G511352	3/8"	9.5"	7,250 PSI	Stainless Steel	Stainless Steel
	20TAH100312	3/8"	9.5"	7,250 PSI	Stainless Steel	Stainless Steel
	20TAH7700195	3/8"	13.12"	7,250 PSI	Stainless Steel	Plastic
	2070039	1/2"	2"	5,000 PSI	Plastic	Plastic
	20TAH100412	1/2"	11"	7,250 PSI	Stainless Steel	Stainless Steel

		STATIC MIXER REPLACEMENT PARTS					
	Part Numbers	Description	Quantity				
	20G248925	1/4" x 12 Ft. Whip Hose Mixing Kit	20G15E592 Housings (Quantity of Two) and 20G248927 Mixing Elements (Quantity of Six)				
EN CENTRAL	20TAH090312	3/8" x 12" Stainless Steel Mixing Element	12/Package				
The state of the s	20G248927	1/2" Plastic Mixing Element	25/Package				
•	20G15E592	1/2" x 5" Static Mix Housing	One Each				
	20TAH100612	3/4" x 12" Stainless Steel Mixing Element	12/Package				

OPTIONAL ACCESSORIES

	1/2" I.D. AIRLESS SPRAY HOSE – COUPLED					
Part Numbers	Working Pressure	Length (Ft.)	Hose I.D.	Hose Cover Color	Braid Reinforcement Material	Couplings
2000339	7,250 psi	25	1/2"	Black	Aramid/Steel	Female x Female
2000328	7,250 psi	50	1/2"	Black	Aramid/Steel	Female x Female
2000331	7,250 psi	100	1/2"	Black	Aramid/Steel	Female x Female

	3/4" I.D. AIRLESS SPRAY HOSE – COUPLED					
Part Numbers	Working Pressure	Length (Ft.)	Hose I.D.	Hose Cover Color	Braid Reinforcement Material	Couplings
2000101	6,500 psi	25	3/4"	Black	Aramid/Steel	Male x Female
2000100	6,500 psi	50	3/4"	Black	Aramid/Steel	Male x Female

MAINTENANCE NOTES

DATE	TYPE OF SERVICE	PART NUMBER
		· ·
		·

MAINTENANCE NOTES

DATE	TYPE OF SERVICE	PART NUMBER
		· -

MAINTENANCE NOTES

DATE	TYPE OF SERVICE	PART NUMBER
		-
		-

GLOBAL HEADQUARTERS

 3425 East Locust Street Davenport, IA 52803

ph: 800.BLAST.IT (800.252.7848)

ph: 563.324.2519 fax: 563.324.6258

GULF STATES HEADQUARTERS

 701 East Boulevard Deer Park, TX 77536

ph: 800.BLAST.IT (800.252.7848)

ph: 281.930.0905 fax: 281.542.0736

REGIONAL BRANCH OFFICES

- lowa
 Davenport
- Louisiana Gonzales
- Lafayette
- Ohio Youngstown
- Texas
 Beaumont
 Corpus Christi
 Deer Park



ABRASIVES

BLASTING

COATING

DUST COLLECTORS

ENGINEERED SYSTEMS

RENTAL

SAFETY

SERVICE & REPAIR

VACUUMS

40+ NATIONWIDE SHIPPING LOCATIONS



★ Marco Regional Branch Offices and Shipping Locations

Direct Shipping Locations

CONTACT MARCO

800.BLAST.IT (800.252.7848) 563.324.2519

FAX: 563.324.6258

WWW.MARCO.US SALES@MARCO.US