

GRACO® ULTRA® MAX II 495 PC PRO ELECTRIC AIRLESS SPRAY PUMP







Company Profile

Since 1944, Marco has developed a strong tradition of providing innovative and reliable products and services to the surface preparation and protective coatings industries. We are the world's premier provider of Abrasives, Blasting Equipment, Coating Equipment, Engineered Systems, Rental Equipment, Safety Equipment, Service, and Repair.

Through innovative designs and a total commitment to quality, Marco manufactures products that increase production rates, create a safer workplace, and reduce maintenance costs. Marco's industry experience, manufacturing capabilities, legendary customer service, product availability, logistics services, and technology leadership is your assurance that we deliver high quality products and services, providing the best value to you, our customer.

The Marco Difference

- Industry Experience With Marco on your team, you have access to expertise which can only come from decades of industry leadership. We have organized our engineering department, production specialists, customer operations, and safety support into a "Center of Competence." As a Marco customer, you have access to hundreds of years of cumulative experience related to your operations.
- Manufacturing Excellence Marco is a U.S. based, ISO 9001:2008 certified manufacturer of equipment for the Surface Preparation and Protective Coatings industries. Marco's engineers benchmark the industry to ensure that we design and manufacture superior products that set the "Gold Standard" for performance, safety, and quality.
- Legendary Customer Service Marco's legendary customer service team is staffed by friendly, highly-trained individuals who are focused on providing the highest level of product support, order accuracy, and customer satisfaction.
- Product Availability We stock over 10,000 SKU's and have over 45 shipping locations to serve North American
 and International markets for all major brands of blasting and painting equipment. As the largest provider of surface
 preparation and protective coatings equipment in the world, our inventory levels and product availability are
 unmatched.
- Logistics Services Marco's in-house logistics team is dedicated to moving your shipment anywhere in the world. We move over 14,000 truckloads every year, allowing you to save on freight costs by leveraging our buying power. Lower your process costs with a single invoice, which includes product and freight.
- Technology Leadership Our website provides: Operator's Manuals, Part Numbers and Schematics Guides, MSDS information, and Features and Specifications Guides, providing access to information 24/7. Our Extranet application allows you to receive quotes and place orders online. Our Intranet maintains a complete record of your purchase history to assist with ongoing support of your existing equipment and future purchasing decisions.

Vision Statement

Marco is the world's premier provider of Abrasives, Blasting Equipment, Coating Equipment, Engineered Systems, Rental Equipment, Safety Equipment, Service, and Repair.

Mission Statement

Marco provides strong leadership and innovation to the surface preparation and protective coatings industries. We dedicate our efforts to the continuous improvement of our products, services, processes, people, and most importantly, the quality of our customer's experience.

Quality Policy

Marco is committed to providing superior quality in the design, manufacturing, distribution, rental, service, and repair of our products. Our ISO 9001:2008 certification extends throughout all operations in all locations. Continuous improvement of our processes and supply chain Integration comprise the core of our business strategy for delivering exceptional quality and value in all Marco products and services.

Management Philosophy

We are a company dedicated to the success of every customer and associate. We discuss, debate, challenge, measure, and test our ideas. We will be boundless and limitless in our passion to improve. Through sound leadership and dedicated associates, we will ensure a long term, profitable future for Marco, our associates, customers, and suppliers.

TABLE OF CONTENTS

Company Profile
Table of Contents3
Graco [®] Ultra [®] Max II 495 PC Pro Electric Airless Spray Pumps4-21
Part Numbers 4-5
Stand Model6-9
Lo-Boy Model10-13
Hi-Boy Model
Control Box
Displacement Pump
Optional Accessories 22-26
Express Displacement Pump
Accessory Hopper Kit
·
Accessory Hopper Kit

	GR/	CO _® UL	TRA® M	MAX II 495 PC PRO ELECTRIC AIRLESS SPRAY PUMPS			
		MODEL			p.	=	
Part Numbers	Stand	Lo-Boy	Hi-Boy	Contractor Airless Spray Gun	RAC X™ 517 SwitchTip and Guard	1/4" x 50' BlueMax™ Airless Hose	Endurance™ Pump
20G17C333	Х			X	X	X	X
20G17C334		Х		×	×	×	Х
20G17C335			Х	X	X	X	×

GRACO® ULTRA® MAX II 495 PC PRO ELECTRIC AIRLESS SPRAY PUMP – SPECIFICATIONS				
Max Tip Size	0.025"			
Max Gallons Per Minute	0.60 Gallons			
Max PSI	3300 PSI			
Motor HP	1.2 Brushless DC			
Power Requirement	120-Volt AC, 15 Amp			



Stand Model 20G17C333



Lo-Boy Model 20G17C334

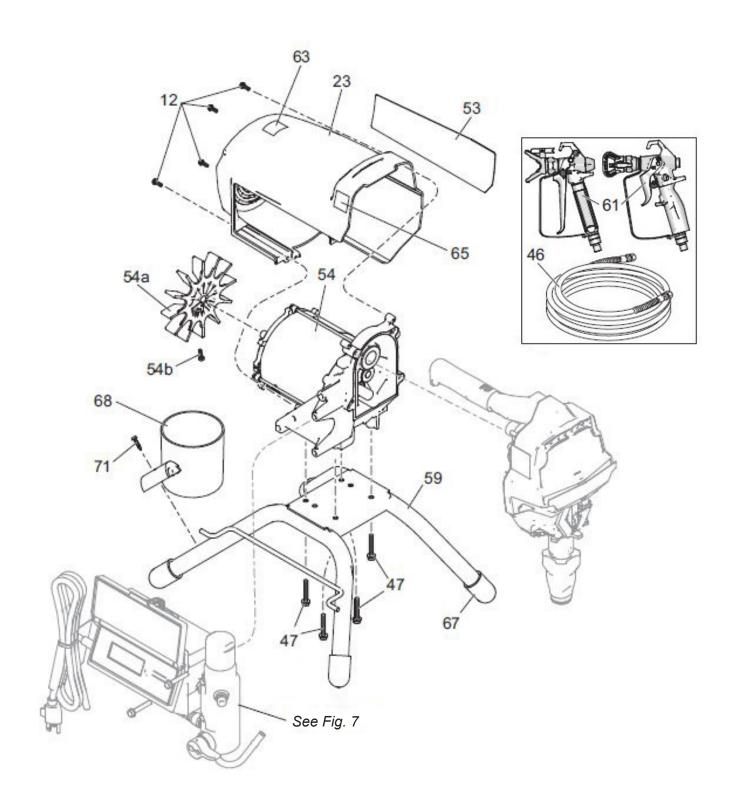


Hi-Boy Model 20G17C335

Graco® Ultra® Max II 495 PC Pro Electric Airless Spray Pump – Stand Model

Item #	Part #	Description
Fig. 1		
_	20G17C333	Graco® Ultra® Max II 495 PC Pro Electric Airless Spray Pump – Stand Model
12	20G117501	Hex Washer Head Machine Screw (Quantity of Four)
23	20G15G449	Painted Motor Shield
46	20G240794	1/4" I.D. x 50' Coupled Hose
47	20G117493	Hex Washer Head Machine Screw (Quantity of Nine)
53	20G17C834	Side Label
54	20G24S022	Motor (Includes Item #'s: 54a and 54b)
54a	20G15D088	Motor Fan
54b	20G115477	Painted Torx Machine Screw
59	20G15E823	Stand Mount Frame
61	20G288420	Contractor Airless Spray Gun with RAC X™ 517 Tip
63	20G15H085	Danger Label
65	20G195793	Warning Label
67	20G15G857	Leg Cap (Quantity of Four)
68	20G287903	Suction/Drain Cup
71	20G122667	Hex Washer Head Drill Screw
_	201M632	Brochure – Graco® Electric Sprayers
_	206M510	Part Numbers and Schematics Guide – Graco® Contractor Airless Spray Gun
_	206M634	Part Numbers and Schematics Guide – Graco® Ultra® Max II 495 PC Pro Electric Airless Spray Pump
_	209V522	Operator's Manual – Graco® Contractor Airless Spray Gun
_	209V606	Operator's Manual – Graco® Ultra® Max II 495 PC Pro Electric Airless Spray Pump

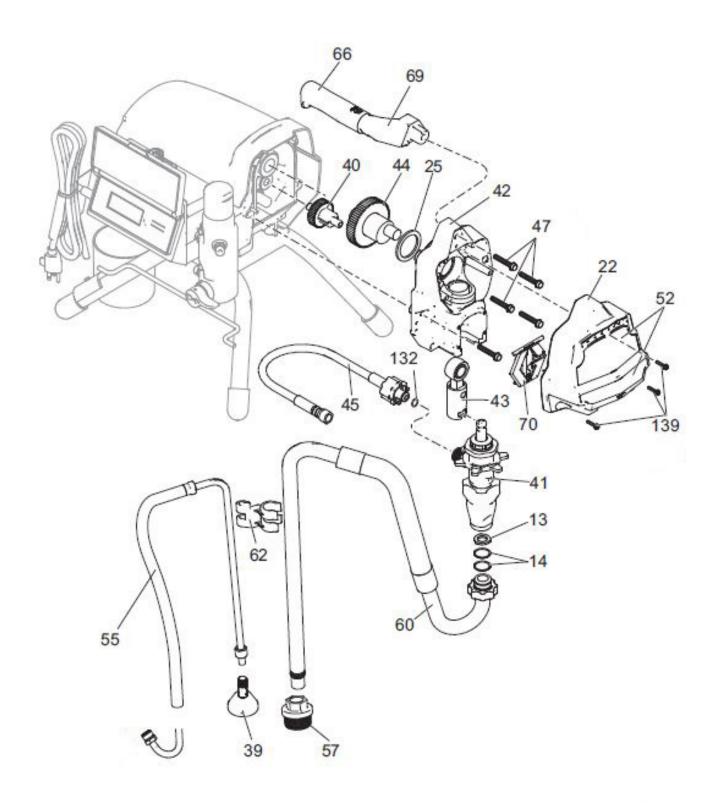
Figure 1: Graco[®] Ultra[®] Max II 495 PC Pro Electric Airless Spray Pump – Stand Model



Graco® Ultra® Max II 495 PC Pro Electric Airless Spray Pump – Stand Model Continued

Item#	Part #	Description
Fig. 2		
_	20G17C333	Graco [®] Ultra [®] Max II 495 PC Pro Electric Airless Spray Pump – Stand Model
13	20G115099	Hose Washer
14	20G117559	O-Ring (Quantity of Two)
22	20G17C541	Painted Front Cover
25	20G180131	Thrust Bearing
39	20G241920	Threaded Deflector
40	20G249194	Reducer Gear
41	20G17C487	ProConnect™ Endurance™ Displacement Pump (See Fig. 8)
42	20G24W817	ProConnect™ Drive Housing (Includes Item #'s: 12, 47, and 70)
43	20G24W640	ProConnect™ Connecting Rod
44	20G24X020	Crankshaft Gear (Includes Item #25)
45	20G24W830	ProConnect™ Coupled Hose Kit (Includes Item #132)
47	20G117493	Hex Washer Head Machine Screw (Quantity of Nine)
52	20G17C827	Upper Front Label
	20G17C833	Lower Front Label
55	20G246381	Drain Line Repair Kit (Includes Item #'s: 39 and 62)
57	20G246385	7/8-14 Inlet Strainer
60	20G246386	Hose Suction Repair Kit (Includes Item #'s: 13, 14, 57, and 62)
62	20G276888	Drain Line Clip
66	20G116139	Handle Grip
69	20G287072	Sprayer Handle (Includes Item #'s: 47 and 66)
70	20G17C483	Pump Rod Cover
132	20G16H137	Packing O-Ring
139	20G127914	Slotted Hex Head Machine Screw (Quantity of Three)
_	20G206994	Throat Seal Liquid – 8 oz.
_	201M632	Brochure – Graco® Electric Sprayers
	206M634	Part Numbers and Schematics Guide – Graco® Ultra® Max II 495 PC Pro Electric Airless Spray Pump
_	209V606	Operator's Manual – Graco® Ultra® Max II 495 PC Pro Electric Airless Spray Pump

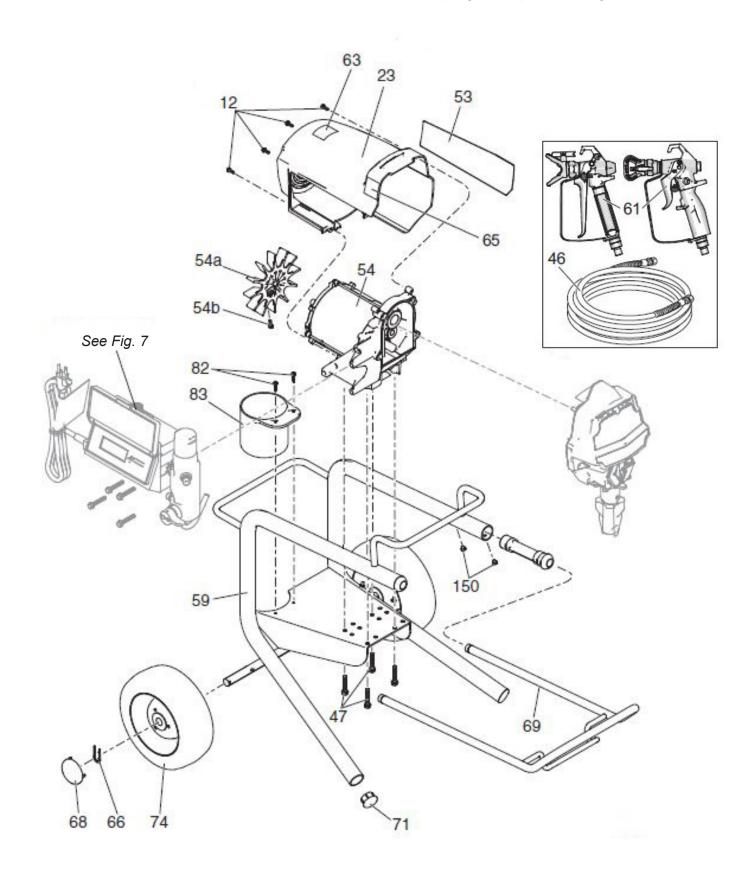
Figure 2: Graco® Ultra® Max II 495 PC Pro Electric Airless Spray Pump – Stand Model Continued



Graco® Ultra® Max II 495 PC Pro Electric Airless Spray Pump – Lo-Boy Model

Item #	Part #	Description
Fig. 3		
_	20G17C334	Graco® Ultra® Max II 495 PC Pro Electric Airless Spray Pump – Lo-Boy Model
12	20G117501	Hex Washer Head Machine Screw (Quantity of Four)
23	20G15G449	Painted Motor Shield
46	20G240794	1/4" I.D. x 50' Coupled Hose
53	20G17C834	Side Label
54	20G24S022	Motor (Includes Item #'s: 54a and 54b)
54a	20G15D088	Motor Fan
54b	20G115477	Painted Torx Machine Screw
59	20G246250	Lo Cart Frame
61	20G288420	Contractor Airless Spray Gun with RAC X™ 517 Tip
63	20G15H085	Danger Label
65	20G195793	Warning Label
66	20G15B999	Retaining Clip (Quantity of Two)
68	20G104811	Hub Cap (Quantity of Two)
69	20G287488	Lo Cart Assembly Handle
71	20G107310	Tubing Plug (Quantity of Two)
74	20G195766	Semi-Pneumatic Wheel (Quantity of Two)
82	20G122667	Hex Washer Head Drill Screw
83	20G15B870	Suction/Drain Cup
150	20G109032	Pan-Head Screw (Quantity of Four)
_	201M632	Brochure – Graco® Electric Sprayers
_	206M510	Part Numbers and Schematics Guide – Graco® Contractor Airless Spray Gun
_	206M634	Part Numbers and Schematics Guide – Graco® Ultra® Max II 495 PC Pro Electric Airless Spray Pump
_	209V606	Operator's Manual – Graco® Ultra® Max II 495 PC Pro Electric Airless Spray Pump

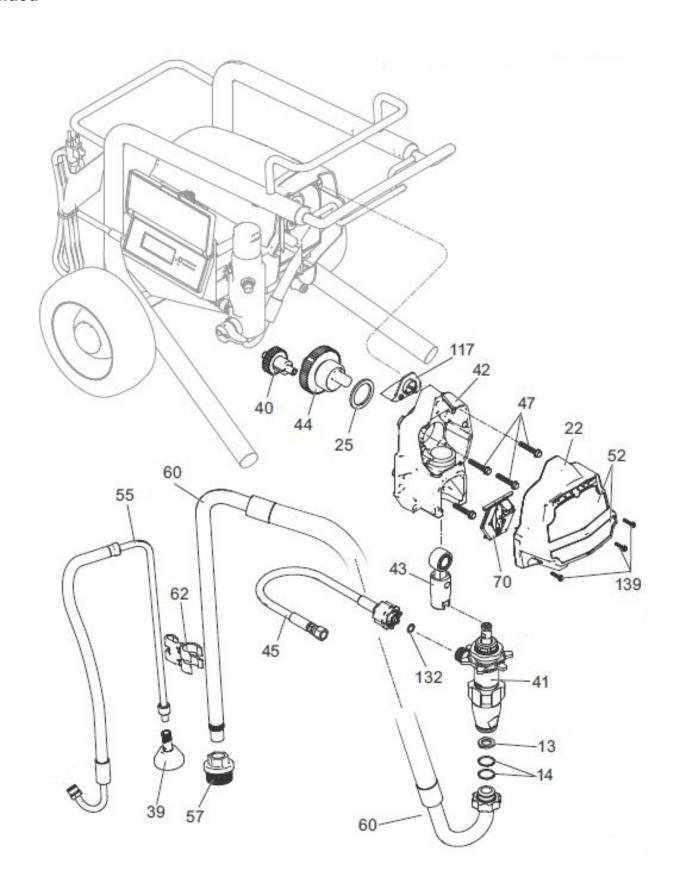
Figure 3: Graco® Ultra® Max II 495 PC Pro Electric Airless Spray Pump – Lo-Boy Model



Graco® Ultra® Max II 495 PC Pro Electric Airless Spray Pump – Lo-Boy Model Continued

Item #	Part #	Description
Fig. 4		
_	20G17C334	Graco [®] Ultra [®] Max II 495 PC Pro Electric Airless Spray Pump – Lo-Boy Model
13	20G115099	Hose Washer
14	20G117559	O-Ring (Quantity of Two)
22	20G17C541	Painted Front Cover
25	20G180131	Thrust Bearing
39	20G241920	Threaded Deflector
40	20G249194	Reducer Gear
41	20G17C487	ProConnect™ Endurance™ Displacement Pump (See Fig. 8)
42	20G24W817	ProConnect™ Drive Housing (Includes Item #'s: 12, 47, and 70)
43	20G24W640	ProConnect™ Connecting Rod
44	20G24X020	Crankshaft Gear (Includes Item #25)
45	20G24W830	ProConnect™ Coupled Hose Kit (Includes Item #132)
47	20G117493	Hex Washer Head Machine Screw (Quantity of Eight)
52	20G17C827	Upper Front Label
	20G17C833	Lower Front Label
55	20G246381	Drain Line Repair Kit (Includes Item #'s: 39 and 62)
57	20G246385	7/8-14 Inlet Strainer
60	20G246386	Hose Suction Repair Kit (Includes Item #'s: 13, 14, 57, and 62)
62	20G276888	Drain Line Clip
70	20G17C483	Pump Rod Cover
117	20G15G447	Painted Shield Plug
132	20G16H137	Packing O-Ring
139	20G127914	Pan-Head Screw (Quantity of Four)
—	20G206994	Throat Seal Liquid – 8 oz.
_	201M632	Brochure – Graco® Electric Sprayers
_	206M634	Part Numbers and Schematics Guide – Graco® Ultra® Max II 495 PC Pro Electric Airless Spray Pump
_	209V606	Operator's Manual – Graco® Ultra® Max II 495 PC Pro Electric Airless Spray Pump

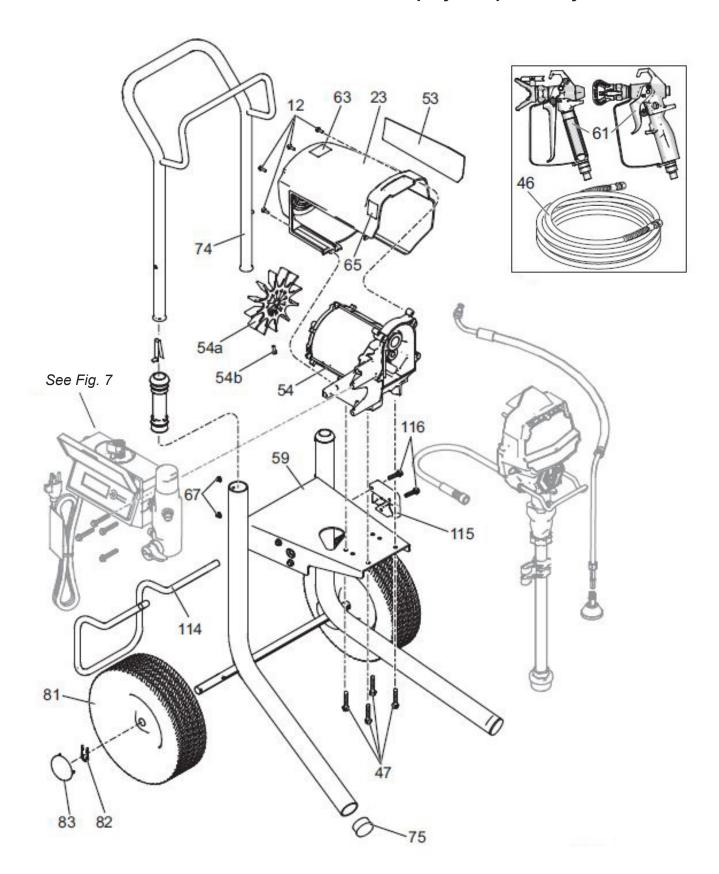
Figure 4: Graco® Ultra® Max II 495 PC Pro Electric Airless Spray Pump – Lo-Boy Model Continued



Graco® Ultra® Max II 495 PC Pro Electric Airless Spray Pump – Hi-Boy Model

Item #	Part #	Description
Fig. 5		
_	20G17C335	Graco [®] Ultra [®] Max II 495 PC Pro Electric Airless Spray Pump – Hi-Boy Model
12	20G117501	Hex Washer Head Machine Screw (Quantity of Four)
23	20G15G449	Painted Motor Shield
46	20G240794	1/4" I.D. x 50' Coupled Hose
47	20G117493	Hex Washer Head Machine Screw (Quantity of Eight)
53	20G17C834	Side Label
54	20G24S022	Motor (Includes Item #'s: 54a and 54b)
54a	20G15D088	Motor Fan
54b	20G115477	Painted Torx Machine Screw
59	20G17C485	Hi Cart Frame
61	20G288420	Contractor Airless Spray Gun with RAC X™ 517 Tip
63	20G15H085	Danger Label
65	20G195793	Warning Label
67	20G109032	Pan-Head Screw (Quantity of Four)
74	20G287489	Handle
75	20G108691	Tubing Plug (Quantity of Two)
81	20G106062	Semi-Pneumatic Wheel (Quantity of Two)
82	20G15B999	Retaining Clip (Quantity of Two)
83	20G104811	Hub Cap (Quantity of Two)
114	20G15D281	Cart Stand Hanger
115	20G15C982	Cart Cam (Quantity of Two)
116	20G114531	Hex Washer Head Machine Screw (Quantity of Four)
_	20G206994	Throat Seal Liquid – 8 oz.
_	201M632	Brochure – Graco® Electric Sprayers
_	206M510	Part Numbers and Schematics Guide – Graco® Contractor Airless Spray Gun
_	206M634	Part Numbers and Schematics Guide – Graco® Ultra® Max II 495 PC Pro Electric Airless Spray Pump
_	209V606	Operator's Manual – Graco® Ultra® Max II 495 PC Pro Electric Airless Spray Pump

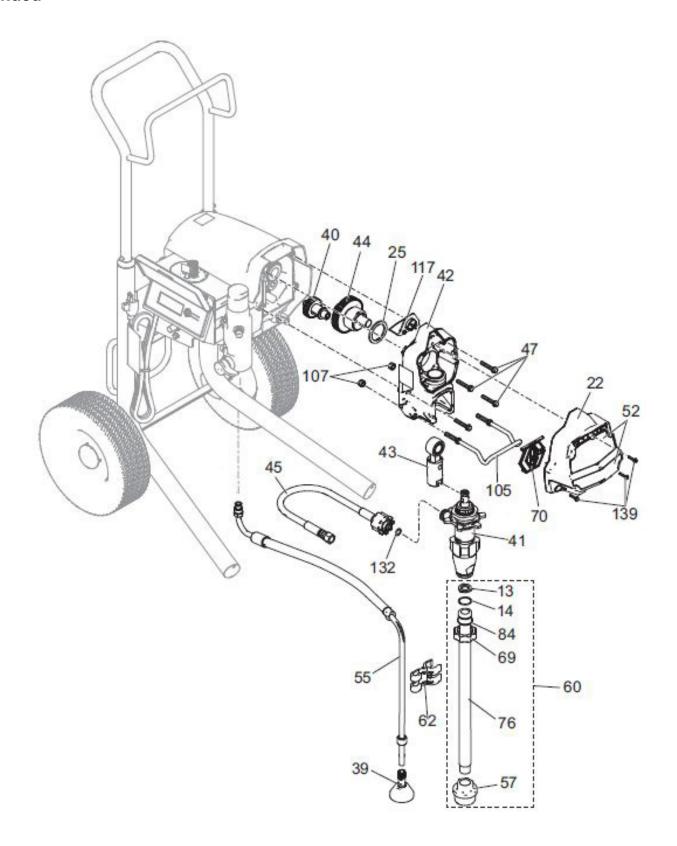
Figure 5: Graco® Ultra® Max II 495 PC Pro Electric Airless Spray Pump – Hi-Boy Model



Graco® Ultra® Max II 495 PC Pro Electric Airless Spray Pump – Hi-Boy Model Continued

Item #	Part #	Description				
Fig. 6						
_	20G17C335	Graco [®] Ultra [®] Max II 495 PC Pro Electric Airless Spray Pump – Hi-Boy Model				
13	20G115099	Hose Washer				
14	20G103413	O-Ring				
22	20G17C541	Painted Front Cover				
25	20G180131	Thrust Bearing				
39	20G241920	Threaded Deflector				
40	20G249194	Reducer Gear				
41	20G17C487	ProConnect™ Endurance™ Displacement Pump (See Fig. 8)				
42	20G24W817	ProConnect™ Drive Housing (Includes Item #'s: 12, 47, and 70)				
43	20G24W640	ProConnect™ Connecting Rod				
44	20G24X020	Crankshaft Gear (Includes Item #25)				
45	20G24W830	ProConnect™ Coupled Hose Kit (Includes Item #132)				
47	20G117493	Hex Washer Head Machine Screw (Quantity of Eight)				
52	20G17C827	Upper Front Label				
	20G17C833	Lower Front Label				
55	20G244240	Drain Hose (Includes Item #'s: 39)				
57	20G246385	7/8-14 Inlet Strainer				
60	20G246386	Hose Suction Repair Kit (Includes Item #'s: 13, 14, 57, 69, 76, and 84)				
62	20G276888	Drain Line Clip				
69	20G15E813	Jam Nut				
70	20G17C483	Pump Rod Cover				
76	_	Suction Tube				
84	20G15B652	Suction Washer				
105	20G17C990	Pail Hanger				
107	20G111040	5/16" Locknut with Nylon Insert (Quantity of Two)				
117	20G15G447	Painted Shield Plug				
132	20G16H137	Packing O-Ring				
139	20G127914	Pan-Head Screw (Quantity of Three)				
_	20G206994	Throat Seal Liquid – 8 oz.				
_	201M632	Brochure – Graco® Electric Sprayers				
_	206M634	Part Numbers and Schematics Guide – Graco® Ultra® Max II 495 PC Pro Electric Airless Spray Pump				
_	209V606	Operator's Manual – Graco® Ultra® Max II 495 PC Pro Electric Airless Spray Pump				

Figure 6: Graco® Ultra® Max II 495 PC Pro Electric Airless Spray Pump – Hi-Boy Model Continued

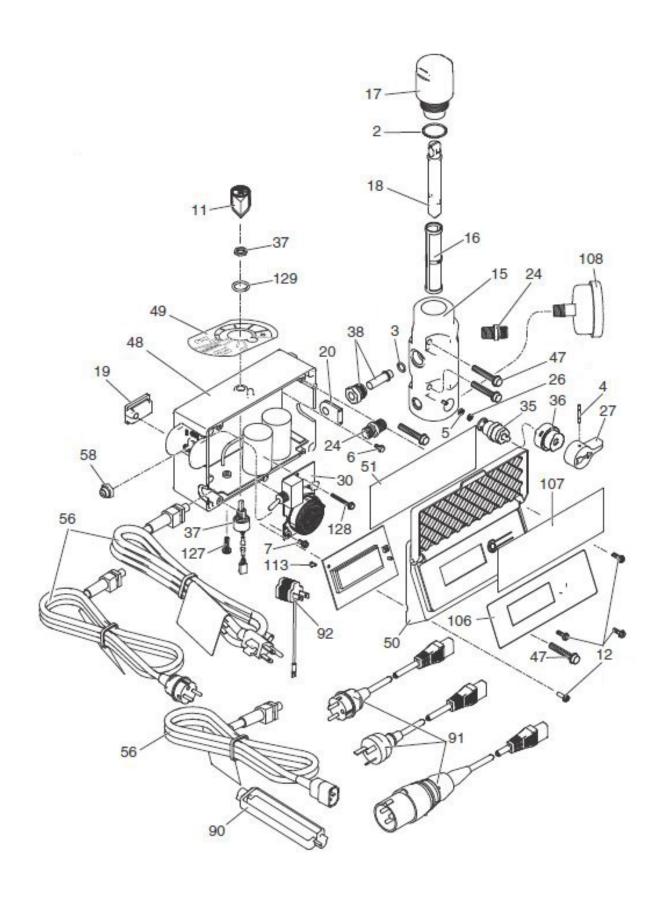


Control Box

Item #	Part #	Description
Fig. 7		
2	20G117828	Packing O-Ring – PTFE Coated
3	20G111457	Packing O-Ring
4	20G111600	Grooved Pin
5	20G277364	Seat Valve Gasket (Pack of Two)
6	20G115494	Pan-Head Phillips Machine Screw (Quantity of Five)
7	20G115498	Washer Head Slot/Hex Machine Screw
11	20G116167	Potentiometer Knob
12	20G117501	Hex Washer Head Machine Screw (Quantity of Four)
15	20G15G455	Fluid Manifold (For use with models without a pressure gauge)
	20G15T811	Fluid Manifold (For use with models with a pressure gauge)
16	20G246425 20G246384 20G246382 20G246383	Fluid Filter – 30 Mesh Fluid Filter – 60 Mesh Fluid Filter – 100 Mesh Fluid Filter – 200 Mesh
17	20G287902	Filter Cap Repair Kit (Includes Item #18)
18	20G15B071	Filter Insert
19	20G15G562	Control Box Bushing
20	20G15B120	Transducer Grommet
24	20G162453	1/4" x 1/4" Nipple (Quantity of Two)
26	20G15E022	Valve Seat
27	20G187625	Drain Valve Handle
30	20G287911	Filter Board
35	20G239914	Drain Valve (Includes Item #'s: 5 and 26)
36	20G224807	Valve Base
37	20G17D888	Potentiometer Assembly
38	20G243222	Pressure Control Transducer (Includes Item #3)
47	20G117493	Hex Washer Head Machine Screw (Quantity of Four)
48	20G24W893	Control Board Box (Includes Item #'s: 6, 7, 11, 19, 30, 37, 49, 58, 127, 128, and 129)
49	20G17D154	Control Label
50	20G277229 20G24W892	Control Cover (For models without Digital Display) Digital Display (Includes Item #'s:
		51, 106, and 107)

Item #	Part #	Description
51	20G17C964	Control Label (For models without Digital Display)
	20G17C875	Control Label (For models with Digital Display)
56	20G253367	Power Cord
58	20G195428	Toggle Boot
90	20G195551	Adapter Plug Retainer
91	20G242001	Cord Set Adapter (Europe)
92	20G244285	Japan Adapter
106	20G15G861	Smart Control™ Display Label
107	20G15G588	Digital Tracking System Label
108	20G115523	Fluid Pressure Gauge
127	20G120165	Pan-Head Phillips Machine Screw
128	20G120406	Hex Washer Head Machine Screw
129	20G158674	Packing O-Ring – Nitrile Rubber
_	201M632	Brochure – Graco® Electric Sprayers
_	206M634	Part Numbers and Schematics Guide – Graco® Ultra® Max II 495 PC Pro Electric Airless Spray Pump
_	209V606	Operator's Manual – Graco [®] Ultra [®] Max II 495 PC Pro Electric Airless Spray Pump

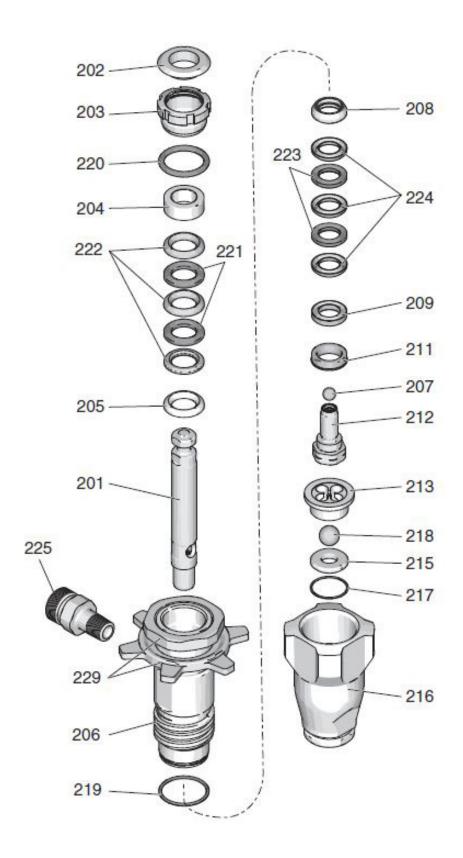
Figure 7: Control Box



ProConnect™ Endurance™ Displacement Pump

Item #	Part #	Description
Fig. 8		
_	20G17C487	ProConnect™ Endurance™ Displacement Pump
201	20G24W617	Displacement Rod (Includes Item #212)
202	20G180656	Button Plug
203	20G193047	Packing Nut
204	20G176757	Female Throat Gland Packing
205	20G176754	Male Throat Gland Packing
206	20G24W619	Pump Cylinder (Includes Item #229)
207	20G105444	0.3125" Diameter Stainless Steel Ball
208	20G195129	Male Piston Gland
209	20G180073	Female Piston Gland
211	20G15G234	Piston Guide
212	20G239937	Piston Valve (Includes Item #201)
213	20G15C011	Ball Guide
215	20G246429	Inlet Check Valve Kit (Includes Item #'s: 213, 217, and 218)
216	20G15B611	Intake Housing Valve
217	20G15B112	Packing O-Ring
218	20G105445	0.5" Diameter Stainless Steel Intake Ball
219	20G108526	Packing O-Ring, PTFE
220	20G160516	O-Ring
221	20G176755	Throat V-Packing, Leather (Quantity of Two)
222	20G192710	Throat V-Packing, V-Max™ <i>(Quantity of Three)</i>
223	20G176749	Piston V-Packing, Leather (Quantity of Two)
224	20G192712	Piston V-Packing, V-Max™ (Quantity of Three)
225	20G17C231	1/4" Pump Fitting
229	_	Retaining Nuts (Not Sold Separately)
_	20G244194	Ultra® Pump Leather Repair Kit (Includes Item #'s: 202, 204, 205, 207, 208, 209, 211, 217, 218, 219, 220, 221, 222, 223, and 224)
_	20G246429	Inlet Check Valve Repair Kit (Includes Item #'s: 213, 215, 217, and 218)
	201M632	Brochure – Graco® Electric Sprayers
_	206M634	Part Numbers and Schematics Guide – Graco® Ultra® Max II 495 PC Pro Electric Airless Spray Pump
_	209V604	Operator's Manual – Graco® ProConnect™ Endurance™ Displacement Pump

Figure 8: ProConnect™ Endurance™ Displacement Pump



ProConnect™ Express Displacement Pump

Item #	Part #	Description
Fig. 9	,	
	20G17J552	ProConnect™ Express Displacement Pump
2	20G17J183	Top Piston Seat
4	20G17K983	Piston Rod Kit
5	20G180656	Button Plug
6	20G17J184	Throat V-Packing, V-Max™ <i>(Quantity of Three)</i>
7	20G17J185	Leather V-Packing (Quantity of Two)
8	20G17J179	Piston Seat Retainer Plug
9	20G17K691	Pump Cylinder Kit (Includes Retaining Nuts)
10	20G105444	0.3125" Diameter Stainless Steel Ball
11	20G17J181	Packing Nut
12	20G17J182	Housing Intake Valve
13	20G17K986	Ball Guide Kit (Includes Item #'s: 16 and 18)
16	20G108730	Packing O-Ring
17	20G17J187	Piston Seat O-Ring
18	20G107313	PTFE O-Ring
19	20G125724	Piston V-Packing, V-Max™ (Quantity of Three)
20	20G176755	Leather V-Packing (Quantity of Two)
21	20G17J188	Male Lower Piston Gland
22	20G176754	Male Lower Throat Gland
23	20G176757	Female Throat Gland
24	20G17C231	1/4" Pump Fitting
25	20G195150	Pump Jam Nut
_	20G17K690	Pump Repair Kit (Includes Item #'s: 5, 6, 7, 10, 16, 17, 18, 19, 20, 21, 22, and 23)
_	20G17K985	Seat Piston Kit (Includes Item #'s: 2, 8, 10, and 17)
_	20G17K692	ProConnect™ Piston Rod Assembly Repair Kit (Includes Item #'s: 2, 4, 8, and 17)
_	209V607	Operator's Manual – Graco® ProConnect™ Express Displacement Pump

Figure 9: ProConnect™ Express Displacement Pump

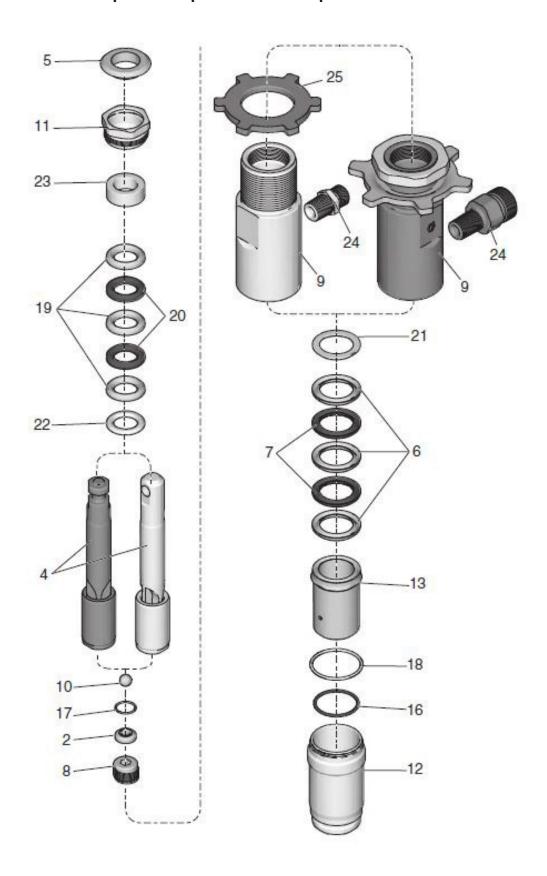
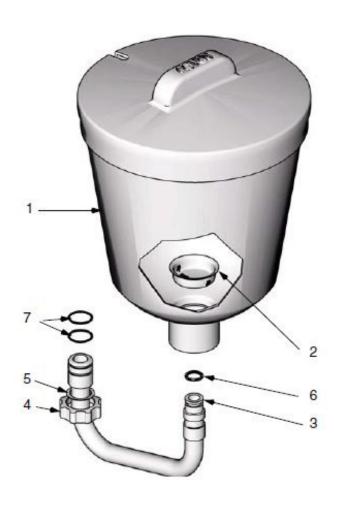


Figure 10: Accessory Hopper Kit



Item #	Part #	Description
Fig. 10		
_	20G288526	Accessory Hopper Kit
1	20G188787	1.5 Gallon Hopper
2	20G112133	Hopper Screen
3	20G287049	Hopper Inlet Tube
4	20G15E813	Jam Nut
5	20G15B652	Suction Washer
6	20G104938	O-Ring Cushion
7	20G117559	O-Ring
_	209V603	Operator's Manual – Graco® Accessory Hopper Kit

	Part	DIGITAL DISPLAY	
Numbers		Description	
70 70 10 70 10 70 00 0	20G287904	Digital Display for for Ultra® Max II 495 PC Pro	

		REPLACEMENT FILTERS		
	Part Numbers	Screen	Color	Package
	20G246425	30 Mesh	Grey	1 Pack
200	20G246384	60 Mesh	Black	1 Pack
000	20G246382	100 Mesh	Blue	1 Pack
	20G246383	200 Mesh	Red	1 Pack

Part Numbers	INLET STRAINER Description
20G246385	Inlet Strainer for Ultra® Max II 495 PC Pro

	Part	REPLACEMENT PUMPS	
	Numbers	Description	
	20G17C487	ProConnect™ Endurance™ Displacement Pump (See Fig. 8)	
3	20G17J552	ProConnect™ Express Displacement Pump (See Fig. 9)	

	Part	THROAT SEAL LIQUID	
	Numbers	Description	
154	20G206994	Throat Seal Liquid – 8 oz.	
190	20G206995	Throat Seal Liquid – 1 qt.	
- 190	20G206996	Throat Seal Liquid – 1 gal.	

	Part	PUMP ARMOR FLUID	
	Numbers	Description	
(*(20G243103	Pump Armor Fluid – 1 qt.	
	20G245133	Pump Armor Fluid – 1 gal.	

MAINTENANCE NOTES

DATE	TYPE OF SERVICE	PART NUMBER

CONTACT CENTER

 3425 East Locust Street Davenport, IA 52803

ph: 800.BLAST.IT (800.252.7848)

ph: 563.324.2519 fax: 563.324.6258

REGIONAL BRANCH OFFICES

lowa

Davenport

Louisiana

Gonzales Lafayette

Ohio

Youngstown

Texas

Beaumont Corpus Christi Deer Park

40+ NATIONWIDE SHIPPING LOCATIONS



★ Marco Regional Branch Offices and Shipping Locations Direct Shipping Locations



ABRASIVES

BLASTING

COATING

DUST COLLECTORS

ENGINEERED SYSTEMS

RENTAL

SAFETY

SERVICE & REPAIR

VACUUMS

CONTACT MARCO

800.BLAST.IT (800.252.7848) 563.324.2519

FAX: 563.324.6258

WWW.MARCO.US SALES@MARCO.US