


BLASTMASTER® 125E REMOTE CONTROL SYSTEM CONVERSION KITS





Company Profile

Since 1944, Marco has developed a strong tradition of providing innovative and reliable products and services to the surface preparation and protective coatings industries. We are the world's premier provider of Abrasives, Blasting Equipment, Coating Equipment, Engineered Systems, Rental Equipment, Safety Equipment, Service, and Repair.

Through innovative designs and a total commitment to quality, Marco manufactures products that increase production rates, create a safer workplace, and reduce maintenance costs. Marco's industry experience, manufacturing capabilities, legendary customer service, product availability, logistics services, and technology leadership is your assurance that we deliver high quality products and services, providing the best value to you, our customer.

The Marco Difference

- Industry Experience With Marco on your team, you have access to expertise which can only come from decades of industry leadership. We have organized our engineering department, production specialists, customer operations, and safety support into a "Center of Competence." As a Marco customer, you have access to hundreds of years of cumulative experience related to your operations.
- Manufacturing Excellence Marco is a U.S. based, ISO 9001:2008 certified manufacturer of equipment for the Surface Preparation and Protective Coatings industries. Marco's engineers benchmark the industry to ensure that we design and manufacture superior products that set the "Gold Standard" for performance, safety, and quality.
- Legendary Customer Service Marco's legendary customer service team is staffed by friendly, highly-trained individuals who are focused on providing the highest level of product support, order accuracy, and customer satisfaction.
- Product Availability We stock over 10,000 SKU's and have over 45 shipping locations to serve North American
 and International markets for all major brands of blasting and painting equipment. As the largest provider of surface
 preparation and protective coatings equipment in the world, our inventory levels and product availability are
 unmatched.
- Logistics Services Marco's in-house logistics team is dedicated to moving your shipment anywhere in the world. We move over 14,000 truckloads every year, allowing you to save on freight costs by leveraging our buying power. Lower your process costs with a single invoice, which includes product and freight.
- Technology Leadership Our website provides: Operator's Manuals, Part Numbers and Schematics Guides,
 MSDS information, and Features, Advantages, and Benefits Guides, providing access to information 24/7. Our
 Extranet application allows you to receive quotes and place orders online. Our Intranet maintains a complete record
 of your purchase history to assist with ongoing support of your existing equipment and future purchasing decisions.

Vision Statement

Marco is the world's premier provider of Abrasives, Blasting Equipment, Coating Equipment, Engineered Systems, Rental Equipment, Safety Equipment, Service, and Repair.

Mission Statement

Marco provides strong leadership and innovation to the surface preparation and protective coatings industries. We dedicate our efforts to the continuous improvement of our products, services, processes, people, and most importantly, the quality of our customer's experience.

Quality Policy

Marco is committed to providing superior quality in the design, manufacturing, distribution, rental, service, and repair of our products. Our ISO 9001:2008 certification extends throughout all operations in all locations. Continuous improvement of our processes and supply chain Integration comprise the core of our business strategy for delivering exceptional quality and value in all Marco products and services.

Management Philosophy

We are a company dedicated to the success of every customer and associate. We discuss, debate, challenge, measure, and test our ideas. We will be boundless and limitless in our passion to improve. Through sound leadership and dedicated associates, we will ensure a long term, profitable future for Marco, our associates, customers, and suppliers.

TABLE OF CONTENTS


Company Profile
Table of Contents 3
Pneumatic-to-Electric Conversion Kits 4-10
Part Numbers – 12-Volt DC
Part Numbers – 120-Volt AC 8-10
Complete Remote Control System
Conversion Kits
3.0 Cu. Ft. C-Series Abrasive Blasting Pots
Part Numbers – 12-Volt DC
Part Numbers and Schematics 13-14
Part Numbers – 120-Volt AC
Part Numbers and Schematics17-18
3.5 Cu. Ft. M-Series Abrasive Blasting Pots Part Numbers – 12-Volt DC
6.0 Cu. Ft. C-Series Abrasive Blasting Pots
Part Numbers – 12-Volt DC
Part Numbers and Schematics29-30
Part Numbers – 120-Volt AC31-32
Part Numbers and Schematics33-34
Optional Accessories
Electric Cord
Electric Control Line with Plugs
Electric Control Line Plugs
Literature References
Maintenance Notes 37-38

	PNEUMATIC TO 12-VOLT DC ELECTRIC CONVERSION KIT								
Part Numbers	Marco® 190 12-Volt DC Electric Control Assembly	Blastmaster® 151E Remote Control Switch	Electric Control Line (Includes Connectors)	Power Cord (Includes Connectors)	Battery Clamps				
1019061	X	X	50 Ft.	25 Ft.	X				

For converting Pneumatic to 12-Volt DC Electric Conversion Kit

Includes: Marco® 190 12-Volt DC Electric Control Assembly, Blastmaster® 151E Remote Control Switch, Electric Control Line, Battery Clamps, and various pipe fittings

Note that due to the wide variety of blast pots you may need to purchase additional fittings, bushing, etc.

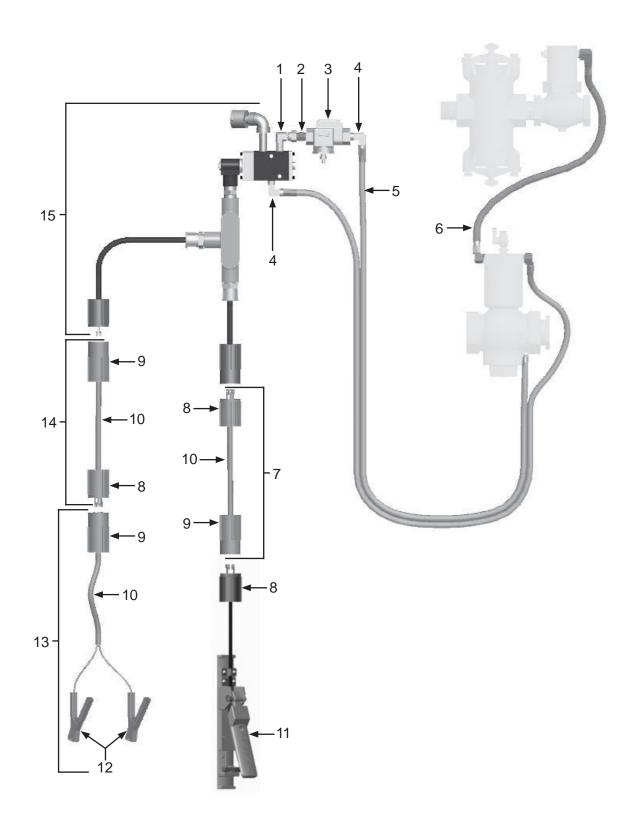


Pneumatic to 12-Volt DC Electric Conversion Kit

ltem	# Part #	Description
Fig. 1	1	
	1019061	Pneumatic to 12-Volt DC Electric Conversion Kit
1	1012326	1/4" NPT 90° Swivel Fitting
2	1017019	1/4" x 1/4" Hex Nipple
3	10WS	Watts Strainer
4	1012051	1/4" NPT Brass Elbow (Two Required)
5	10TL5	Coupled Pneumatic Control Line – 5 Feet
6	10CL18	Coupled Pneumatic Control Line – 18 Inches
7	1015542	50' of Electric Control Line with Male and Female Twist Lock Plugs
		(Includes Item #'s: 6, 7, and 8 (Quantity of 50'))
8	1015551	Two-Prong Twist-Lock Plug – Male
9	1015552	Two-Prong Twist-Lock Plug – Female
10	1015540	16/2 Electric Cord – Per Foot
11	1015100	Blastmaster® 151E Remote Control Switch
12	1030718	Battery Clamps – Pair
13	1015541	Battery Clamp Kit
		(Includes Item #'s: 9, 10 (Quantity of 2'), and 12)
14	1015543	25' of Power Cord with Male and Female Twist Lock Plugs
		(Includes Item #'s: 8, 9, and 10 (Quantity of 25'))
15	1019001	Marco® 190 12-Volt DC Electric Control Assembly – Complete

See page 36 for product literature

Figure 1: Pneumatic to 12-Volt DC Electric Conversion Kit




	PNEUMATIC	TO 120-VOLT AC	ELECTRIC CONV	ERSION KIT
Part Numbers	Marco [®] 190 12-Volt AC Electric Control Assembly	Blastmaster [®] 151E Remote Control Switch	Blastmaster® 120-Volt AC to 12-Volt AC Power Converter	Electric Control Line (Includes Connectors)
1019062	Х	X	Х	50 Ft.

For converting Pneumatic to 120-Volt AC Electric Conversion Kit

Includes: Marco® 190 12-Volt AC Electric Control Assembly, Blastmaster® 151E Remote Control Switch, Electric Control Line, Power Converter, and various pipe fittings

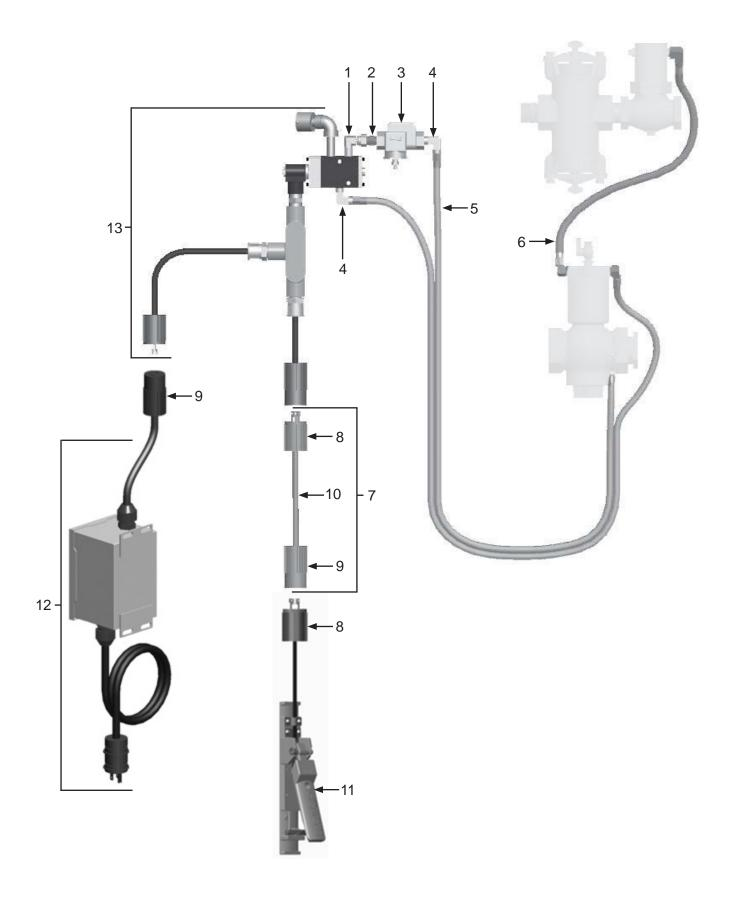
Note that due to the wide variety of blast pots you may need to purchase additional fittings, bushing, etc.



Pneumatic to 120-Volt AC Electric Conversion Kit

Item #	# Part #	Description
Fig. 2		
	1019062	Pneumatic to 120-Volt AC Electric Conversion Kit
1	1012326	1/4" NPT 90° Swivel Fitting
2	1017019	1/4" x 1/4" Hex Nipple
3	10WS	Watts Strainer
4	1012051	1/4" NPT Brass Elbow (Two Required)
5	10TL5	Coupled Pneumatic Control Line – 5 Feet
6	10CL18	Coupled Pneumatic Control Line – 18 Inches
7	1015542	50' of Electric Control Line with Male and Female Twist Lock Plugs (Includes Item #'s: 8, 9, and 10 (Quantity of 50'))
8	1015551	Two-Prong Twist-Lock Plug – Male
9	1015552	Two-Prong Twist-Lock Plug – Female
10	1015540	16/2 Electric Cord – Per Foot
11	1015100	Blastmaster® 151E Remote Control Switch
12	1030020	Blastmaster® 120-Volt AC to 12-Volt AC Power Converter
13	1019002	Marco® 190 12-Volt AC Electric Control Assembly – Complete
See p	age 36 for pro	oduct literature

Figure 2: Pneumatic to 120-Volt AC Electric Conversion Kit




	COMPLETE 12-VOLT DC ELECTRIC CONVERSION KIT – 3.0 CU. FT. C-SERIES ABRASIVE BLASTING POT								
Part Numbers	Marco® 190 12-Volt DC Electric Control Assembly	Blastmaster® Regulator Abrasive Metering Valve	Blastmaster® 151E Remote Control Switch	Electric Control Line (Includes Connectors)	Power Cord (Includes Connectors)	Battery Clamps	Abrasive Blasting Pot Muffler		
10109172	X	X	X	50 Ft.	25 Ft.	Х	X		

For converting bare pot to electric remote control system

Includes: Marco® 190 12-Volt DC Electric Control Assembly, Blastmaster® Regulator Abrasive Metering Valve, Blastmaster® 151E Remote Control Switch, Electric Control Line, Battery Clamp, Inlet Valve, Outlet Valve, and various pipe fittings

Note that due to the wide variety of blast pots you may need to purchase additional fittings, bushing, etc.

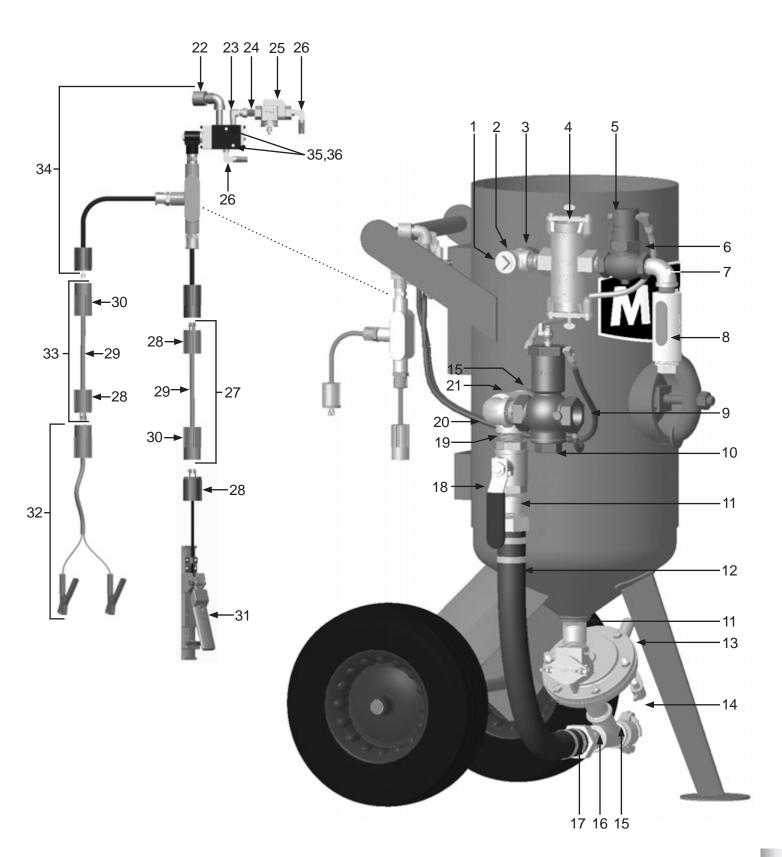


Complete 12-Volt DC Electric Conversion Kit – 3.0 Cu. Ft. C-Series Abrasive Blasting Pot

Item #	Part #	Description
Fig. 3		
_	10109172	Complete 12-Volt DC Electric Conversion Kit – 3.0 Cu. Ft. C-Series Abrasive Blasting Pot
1	1011901	1" NPT Square Head Pipe Plug
2	1011816	1" NPT Pipe Tee
3	1012151	1" NPT Close Nipple
4	1012000	Abrasive Trap – Complete
5	1012050	1" Outlet Valve
6	10CL18	18" x 3/16" I.D. Single Control Line
7	1011801	1" NPT Street Elbow
8	1011100	Abrasive Blasting Pot Muffler – Complete
9	10TL5	Coupled Pneumatic Control Line – 5 Feet
10	1012200	1-1/2" Inlet Valve
11	1011203	1-1/2" x 3" Galvanized Nipple (Two Required)
12	1006312	1-1/2" I.D. Pusher Line Assembly
13	1014000	Blastmaster® Regulator Abrasive Metering Valve
14	10SB1	1-1/4" Brass Tank Coupling
15	1011201	1-1/4" Galvanized Close Nipple
16	1011206	1-1/4" x 2-1/2" Galvanized Nipple
17	1011501	1-1/2" (M) x 1-1/4" (F) Galvanized Hex Bushing
18	1011603	1-1/2" Full Port Ball Valve
19	1014015	1-1/2" Galvanized Close Nipple
20	1011839	1-1/2" 90° Galvanized Street Elbow
21	1011833	1-1/4" x 1-1/2" x 1-1/2" Galvanized Pipe Tee
22	10DE025	1/4" Dust Eliminator
23	1012326	1/4" NPT 90° Swivel
24	1017019	1/4" x 1/4" Hex Nipple
25	10WS	Watts Strainer
26	1012051	1/4" NPT Brass Elbow (Two Required)
27	1015542	50' of Electric Control Line with Male and Female Twist-Lock Plugs (Includes Item #'s: 28, 29, and 30)
28	1015551	Two-Prong Twist Lock Plug – Male
29	1015540	16/2 Electric Cord – Per Foot
30	1015552	Two-Prong Twist Lock Plug – Female
31	1015100	Blastmaster® 151E Remote Control Switch
32	1015541	Battery Clamps with 2' 16/2 SJ Electric Cord
33	1015543	25' of Power Cord with Male and Female Twist-Lock Plugs (Includes Item #'s: 28, 29, and 30)
34	1019001	Marco® 190 12-Volt DC Electric Control Assembly – Complete
35	1019044	1/4-20 X 1-3/4" Zinc Bolt
36	1012323	1/4"-20 Zinc Lock Nut

See page 36 for product literature

Figure 3: Complete 12-Volt DC Electric Conversion Kit - 3.0 Cu. Ft. C-Series Abrasive Blasting Pot

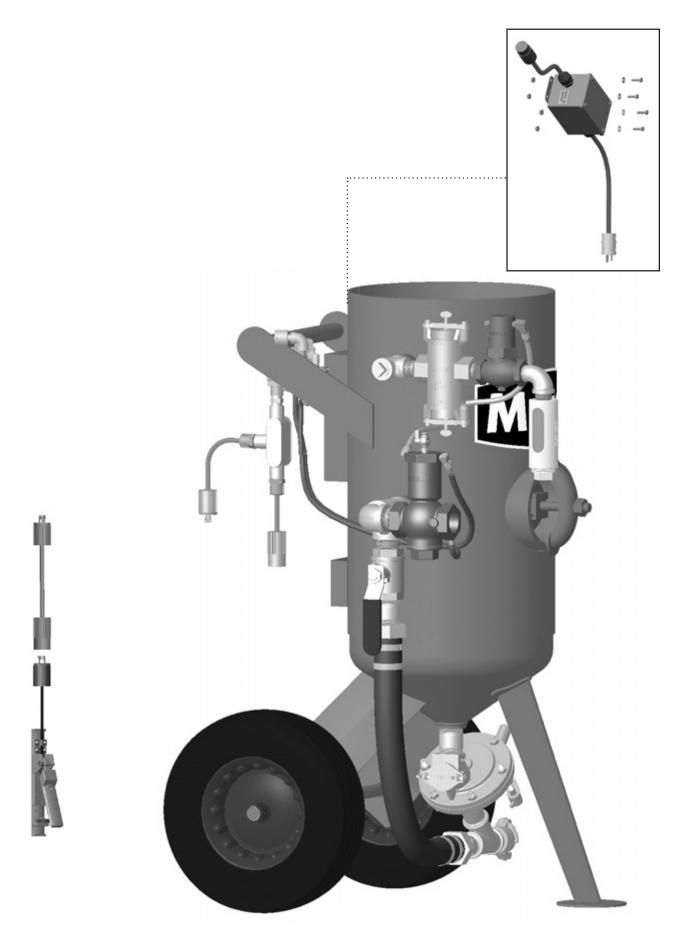


	COMPLETE 120-VOLT AC ELECTRIC CONVERSION KIT – 3.0 CU. FT. C-SERIES ABRASIVE BLASTING POT								
Part Numbers	Marco [®] 190 12-Volt AC Electric Control Assembly	Blastmaster [®] Regulator Abrasive Metering Valve	Blastmaster [®] 151E Remote Control Switch	Blastmaster [®] 120-Volt AC to 12-Volt AC Power Converter	Electric Control Line (Includes Connectors)	Abrasive Blasting Pot Miuffler			
10109173	X	X	X	X	50 Ft.	X			

For converting bare pot to electric remote control system

Includes: Marco® 190 12-Volt AC Electric Control Assembly, Blastmaster® Regulator Abrasive Metering Valve, Blastmaster® 151E Remote Control Switch, Electric Control Line, Power Converter, Inlet Valve, Outlet Valve, and various pipe fittings

Note that due to the wide variety of blast pots you may need to purchase additional fittings, bushing, etc.

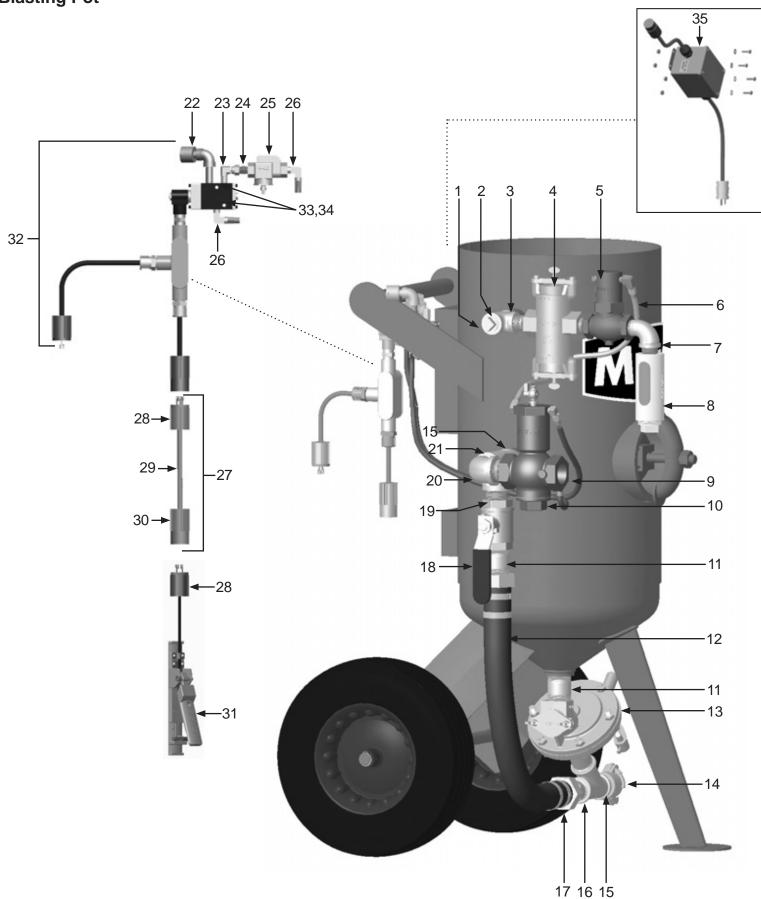


Complete 120-Volt AC Electric Conversion Kit – 3.0 Cu. Ft. C-Series Abrasive Blasting Pot

Item #	Part #	Description
Fig. 4		
_	10109173	Complete 120-Volt AC Electric Conversion Kit – 3.0 Cu. Ft. C-Series Abrasive Blasting Pot
1	1011901	1" NPT Square Head Pipe Plug
2	1011816	1" NPT Pipe Tee
3	1012151	1" NPT Close Nipple
4	1012000	Abrasive Trap – Complete
5	1012050	1" Outlet Valve
6	10CL18	18" x 3/16" I.D. Single Control Line
7	1011801	1" NPT Street Elbow
8	1011100	Abrasive Blasting Pot Muffler – Complete
9	10TL5	Coupled Pneumatic Control Line – 5 Feet
10	1012200	1-1/2" Inlet Valve
11	1011203	1-1/2" x 3" Galvanized Nipple (Two Required)
12	1006312	1-1/2" I.D. Pusher Line Assembly
13	1014000	Blastmaster® Regulator Abrasive Metering Valve
14	10SB1	1-1/4" Brass Tank Coupling
15	1011201	1-1/4" Galvanized Close Nipple (Two Required)
16	1011206	1-1/4" x 2-1/2" Galvanized Nipple
17	1011501	1-1/2" (M) x 1-1/4" (F) Galvanized Hex Bushing
18	1011603	1-1/2" Full Port Ball Valve
19	1014015	1-1/2" Galvanized Close Nipple
20	1011839	1-1/2" 90° Galvanized Street Elbow
21	1011833	1-1/4" x 1-1/2" x 1-1/2" Galvanized Pipe Tee
22	10DE025	1/4" Dust Eliminator
23	1012326	1/4" NPT 90° Swivel
24	1017019	1/4" x 1/4" Hex Nipple
25	10WS	Watts Strainer
26	1012051	1/4" NPT Brass Elbow (Two Required)
27	1015542	50' of Electric Control Line with Male and Female Twist-Lock Plugs (Includes Item #'s: 28, 29, and 30)
28	1015551	Two-Prong Twist Lock Plug – Male
29	1015540	16/2 Electric Cord – Per Foot
30	1015552	Two-Prong Twist Lock Plug – Female
31	1015100	Blastmaster® 151E Remote Control Switch
32	1019002	Marco® 190 12-Volt AC Electric Control Assembly – Complete
33	1019044	1/4-20 X 1-3/4" Zinc Bolt (Two Required)
34	1012323	1/4–20 Zinc Lock Nut with Nylon Insert (Two Required)
35	1030020	Blastmaster® 120-Volt AC to 12-Volt AC Power Converter
Coo no		reduct literature

See page 36 for product literature

Figure 4: Complete 120-Volt AC Electric Conversion Kit – 3.0 Cu. Ft. C-Series Abrasive Blasting Pot




	12-VOLT DC ELECTRIC CONVERSION KITS – 3.5 AND 6.5 CU. FT. M-SERIES ABRASIVE BLASTING POTS										
Part Numbers	12-Volt DC 190 Electric Control Assembly	Blastmaster [®] 1-1/2" Bantam Abrasive Metering Valve	Blastmaster [®] 1-1/4" Bantam Abrasive Metering Valve	Blastmaster® 151E Remote Control Switch	1-1/2" Inlet Valve	1" Outlet Valve	Abrasive Trap	Power Cord - 25 Ft. (to power source)	Power Cord - 50 Ft. (to remote control switch)	Battery Clamps	Abrasive Blasting Pot Muffler
1012566	X	X		Χ	X	Х	Х	1015543	1015542	Χ	Х
1012561	Х		Х	Х	Х	Х	Х	1015543	1015542	Х	Х

For converting bare pot to electric remote control system

Includes: Marco® 190 12-Volt DC Electric Control Assembly, Blastmaster® Bantam Abrasive Metering Valve, Blastmaster® 151E Remote Control Switch, Electric Control Line, Battery Clamp, Inlet Valve, Outlet Valve, and various pipe fittings

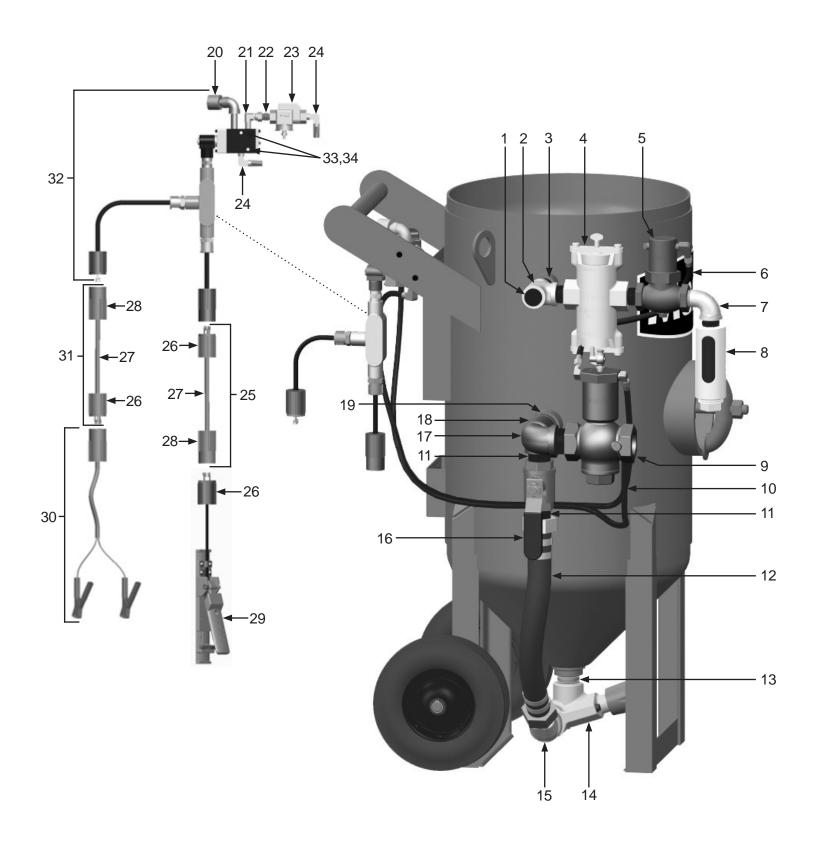
Note that due to the wide variety of blast pots you may need to purchase additional fittings, bushing, etc.



Complete 12-Volt DC Electric Conversion Kit - 3.5 and 6.5 Cu Ft. M-Series Abrasive Blasting Pots

	Part #	Description
Fig. 5		
<u> </u>		125E 12-Volt DC Electric Conversion Kit – 1-1/4" Bantam Abrasive Metering Valve 125E 12-Volt DC Electric Conversion Kit – 1-1/2" Bantam Abrasive Metering Valve
1		1" NPT Square Head Pipe Plug
2	1011816	1" NPT Pipe Tee
3	1011843	1" x 2-1/2" NPT Close Nipple
4		Abrasive Trap – Complete
5	1012050	1" Outlet Valve
6	10CL18	18" x 3/16" I.D. Single Control Line
7	1011801	1" NPT Street Elbow
8	1011100	Abrasive Blasting Pot Muffler – Complete
9	1012200	1-1/2" Inlet Valve – Complete
10	10TL040	Coupled Pneumatic Control Line – 4 Feet
11	1011201 1014015	1-1/4" NPT Close Nipple (For use with 1012561)
12	1006311	1-1/2" NPT Close Nipple (For use with 1012566) 1-1/4" I.D. Pusher Line Assembly (For use with 1012561)
14	1006311	1-1/2" I.D. Pusher Line Assembly (For use with 1012566)
13	1011201	1-1/4" NPT Close Nipple
14	1011201	Blastmaster® 1-1/4" Bantam Abrasive Metering Valve – Complete (For use with 1012561)
	1014102	
15	1011830	1-1/4" 45° Street Elbow (For use with 1012561)
		1-1/2" 45° Street Elbow (For use with 1012566)
16	1011602	1-1/4" NPT Full Port Ball Valve
	1011603	1-1/2" NPT Full Port Ball Valve
17	1011839	1-1/2" NPT Street Elbow
18		1-1/2" x 1-1/4" x 1-1/4" Pipe Tee (For use with 1012561) 1-1/4" x 1-1/2" x 1-1/2" Pipe Tee (For use with 1012566)
19		1-1/4" NPT Close Nipple
20		1/4" Dust Eliminator
20		1/4" NPT 90° Swivel
22		1/4" x 1/4" Hex Nipple
23	1017019 10WS	Watts Strainer
23 24	1012051	1/4" NPT Brass Elbow (Two Required)
2 4 25	1012031	50' of Electric Control Line with Male and Female Twist-Lock Plugs
_0	1010072	(Includes Item #'s: 26, 27, and 28)
26	1015551	Two-Prong Twist Lock Plug – Male
-0 27	1015540	16/2 Electric Cord – Per Foot
28	1015552	Two-Prong Twist Lock Plug – Female
-9 29	1015100	Blastmaster® 151E Remote Control Switch
30	1015541	Battery Clamps with 2' 16/2 SJ Electric Cord
31	1015543	25' of Power Cord with Male and Female Twist-Lock Plugs
		(Includes Item #'s: 26, 27, and 28)
32	1019001	Marco® 190 12-Volt DC Electric Control Assembly – Complete
33	1019044	1/4-20 X 1-3/4" Zinc Bolt (Two Required)
34	1012323	1/4–20 Zinc Lock Nut with Nylon Insert (Two Required)

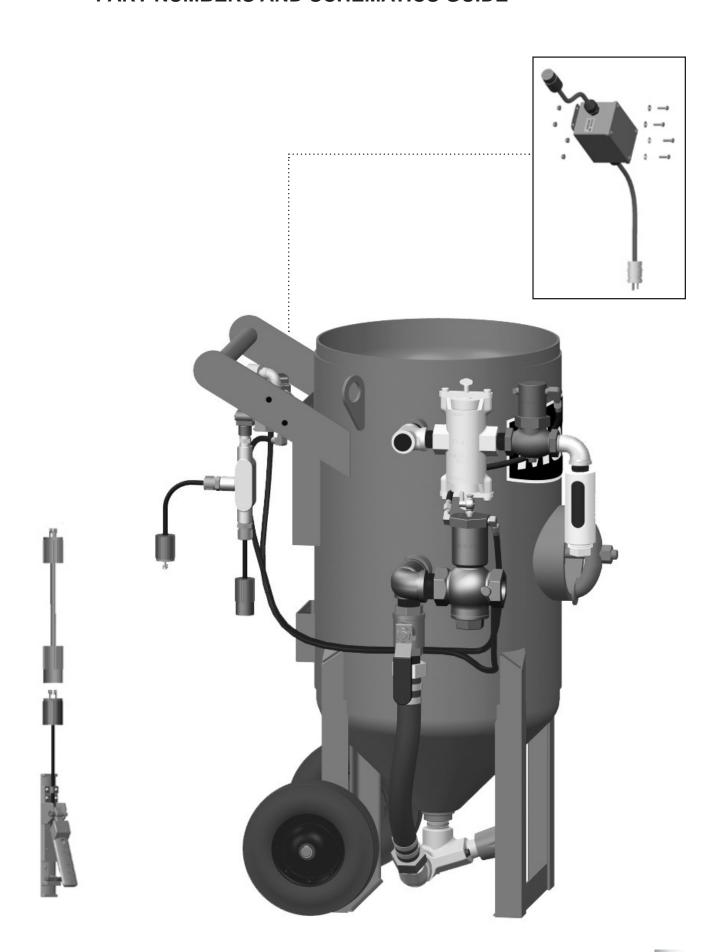
Figure 5: Complete 12-Volt DC Electric Conversion Kit - 3.5 and 6.5 Cu. Ft. M-Series Abrasive Blasting Pots



	120-VOLT AC ELECTRIC CONVERSION KITS – 3.5 AND 6.5 CU. FT. M-SERIES ABRASIVE BLASTING POTS									
Part Numbers	12-Volt AC 190 Electric Control Assembly	Blastmaster [®] 1-1/2" Bantam Abrasive Metering Valve	Blastmaster® 1-1/4" Bantam Abrasive Metering Valve	Blastmaster [®] 151E Remote Control Switch	1-1/2" Inlet Valve	1" Outlet Valve	Abrasive Trap	Power Cord - 50 Ft. (to remote control switch)	Blastmaster® 120-Volt AC to 12-Volt AC Power Converter	Abrasive Blasting Pot Muffler
1012567	X	X		X	Х	Χ	X	1015542	X	Х
1012562	Х		Х	Х	Х	Х	Х	1015542	Х	Х

For converting bare pot to electric remote control system

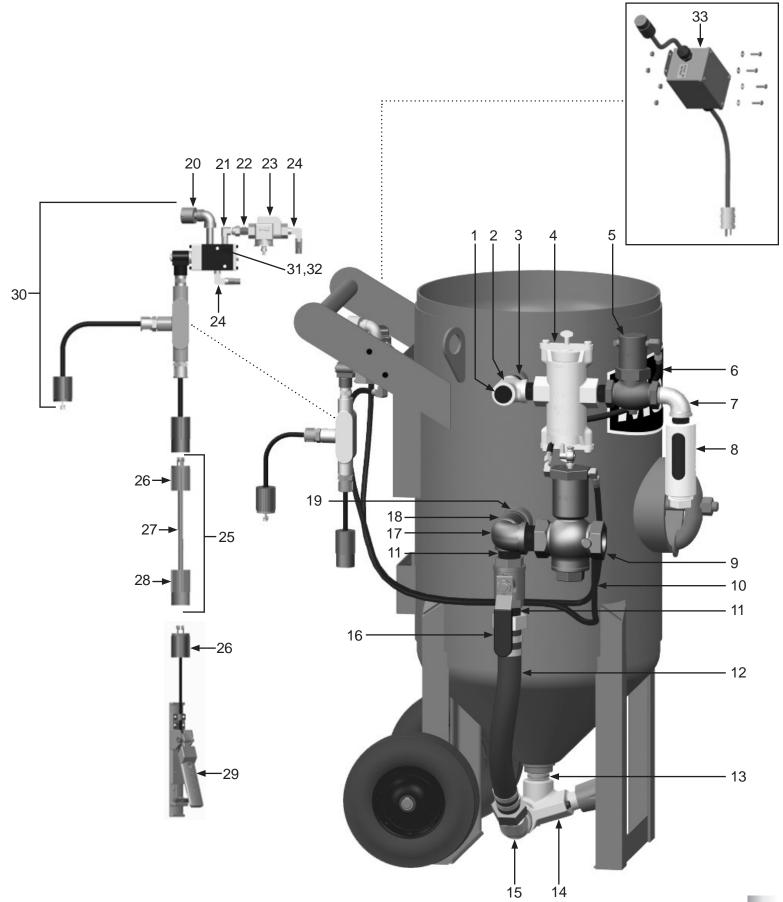
Includes: 12-Volt AC 190 Electric Control Assembly, Blastmaster® Bantam Abrasive Metering Valve, Blastmaster® 151E Remote Control Switch, Electric Control Line, Power Converter, Inlet Valve, Outlet Valve, and various pipe fittings



Complete Complete 120-Volt AC Electric Conversion Kit - 3.5 and 6.5 Cu. Ft. M-Series Abrasive Blasting Pots

Item #	Part #	Description
Fig. 6		
_	1012562	125E 120-Volt AC Electric Conversion Kit – 1-1/4" Bantam Abrasive Metering Valve
_	1012567	125E 120-Volt AC Electric Conversion Kit – 1-1/2" Bantam Abrasive Metering Valve
1	1011901	1" NPT Square Head Pipe Plug
2	1011816	1" NPT Pipe Tee
3	1011843	1" x 2-1/2" NPT Close Nipple
4	1012000	Abrasive Trap – Complete
5	1012050	1" Outlet Valve
6	10CL18	18" x 3/16" I.D. Single Control Line
7	1011801	1" NPT Street Elbow
8	1011100	Abrasive Blasting Pot Muffler – Complete
9	1012200	1-1/2" Inlet Valve – Complete
10	10TL040	Coupled Pneumatic Control Line – 4 Feet
11	1011201	1-1/4" NPT Close Nipple (For use with 1012561)
	1014015	1-1/2" NPT Close Nipple (For use with 1012566)
12	1006311	1-1/4" I.D. Pusher Line Assembly (For use with 1012561)
	1006312	1-1/2" I.D. Pusher Line Assembly (For use with 1012566)
13	1011201	1-1/4" NPT Close Nipple
14	1014101	Blastmaster® 1-1/4" Bantam Abrasive Metering Valve – Complete (For use with 1012561)
	1014102	Blastmaster® 1-1/2" Bantam Abrasive Metering Valve – Complete (For use with 1012566)
15	1011830	1-1/4" 45° Street Elbow (For use with 1012561)
	1011805	1-1/2" 45° Street Elbow (For use with 1012566)
16	1011602	1-1/4" NPT Full Port Ball Valve
	1011603	1-1/2" NPT Full Port Ball Valve
17	1011839	1-1/2" NPT Street Elbow
18	1011834	1-1/2" x 1-1/4" x 1-1/4" Pipe Tee (For use with 1012561)
	1011833	1-1/4" x 1-1/2" x 1-1/2" Pipe Tee (For use with 1012566)
19	1011201	1-1/4" NPT Close Nipple
20	10DE025	1/4" Dust Eliminator
21	1012326	1/4" NPT 90° Swivel
22	1017019	1/4" x 1/4" Hex Nipple
23	10WS	Watts Strainer
24	1012051	1/4" NPT Brass Elbow (Two Required)
25	1015542	50' of Electric Control Line with Male and Female Twist-Lock Plugs (Includes Item #'s: 26, 27, and 28)
26	1015551	Two-Prong Twist Lock Plug – Male
27	1015540	16/2 Electric Cord – Per Foot
28	1015552	Two-Prong Twist Lock Plug – Female
29	1015100	Blastmaster® 151E Remote Control Switch
30	1019002	Marco® 190 12-Volt AC Electric Control Assembly – Complete
31	1019044	1/4-20 X 1-3/4" Zinc Bolt (Two Required)
32	1012323	1/4–20 Zinc Lock Nut with Nylon Insert (Two Required)
33	1030020	Blastmaster® 120-Volt AC to 12-Volt AC Power Converter
		roduct literature

Figure 6: Complete 120-Volt AC Electric Conversion Kit - 3.5 and 6.5 Cu. Ft. M-Series Abrasive Blasting Pots



	COMPLETE 12-VOLT DC ELECTRIC CONVERSION KIT – 6.0 CU. FT. C-SERIES ABRASIVE BLASTING POT						
Part Numbers	Marco® 190 12-Volt DC Electric Control Assembly	Blastmaster® Regulator Abrasive Metering Valve	Blastmaster® 151E Remote Control Switch	Electric Control Line (Includes Connectors)	Power Cord (Includes Connectors)	Battery Clamps	Abrasive Blasting Pot Muffler
10109175	X	X	X	50 Ft.	25 Ft.	Х	X

For converting bare pot to electric remote control system

Includes: Marco® 190 12-Volt DC Electric Control Assembly, Blastmaster® Regulator Abrasive Metering Valve, Blastmaster® 151E Remote Control Switch, Electric Control Line, Battery Clamp, Inlet Valve, Outlet Valve, and various pipe fittings

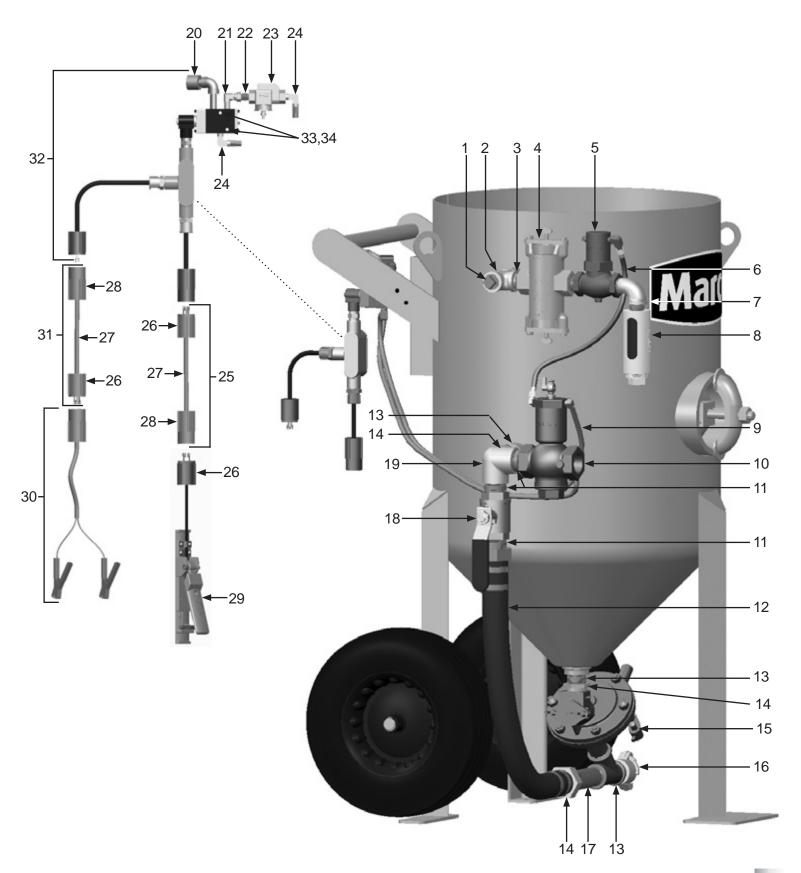
Note that due to the wide variety of blast pots you may need to purchase additional fittings, bushing, etc.



Complete 12-Volt DC Electric Conversion Kit – 6.0 Cu. Ft. C-Series Abrasive Blasting Pot

Item #	Part #	Description
Fig. 7		
	10109175	Complete 12-Volt DC Electric Conversion Kit – 6.0 Cu. Ft. C-Series Abrasive Blasting Pot
1	1011901	1" NPT Square Head Pipe Plug
2	1011816	1" NPT Pipe Tee
3	1012151	1" Galvanized Close Nipple
4	1012000	Abrasive Trap – Complete
5	1012050	1" Outlet Valve
6	10CL18	18" x 3/16" I.D. Single Control Line
7	1011801	1" NPT Street Elbow
8	1011100	Abrasive Blasting Pot Muffler – Complete
9	10TL40	Coupled Pneumatic Control Line – 4 Feet
10	1012200	1-1/2" Inlet Valve
11	1014015	1-1/2" Close Nipple (Two Required)
12	1006312	1-1/2" I.D. Pusher Line Assembly
13	1011201	1-1/4" NPT Close Nipple (Three Required)
14	1011501	1-1/2" (M) x 1-1/4" (F) Galvanized Hex Bushing (Three Required)
15	1014000	Blastmaster® Regulator Abrasive Metering Valve
16	10SB1	1-1/4" Brass Tank Coupling
17	1011202	1-1/4" x 6" Galvanized Nipple
18	1011603	1-1/2" Full Port Ball Valve
19	1011804	1-1/2" 90° Elbow with Side-Out
20	10DE025	1/4" Dust Eliminator
21	1012326	1/4" NPT 90° Swivel
22	1017019	1/4" x 1/4" Hex Nipple
23	10WS	Watts Strainer
24	1012051	1/4" NPT Brass Elbow (Two Required)
25	1015542	50' of Electric Control Line with Male and Female Twist-Lock Plugs
		(Includes Item #'s: 26, 27, and 28)
26	1015551	Two-Prong Twist Lock Plug – Male
27	1015540	16/2 Electric Cord – Per Foot
28	1015552	Two-Prong Twist Lock Plug – Female
29	1015100	Blastmaster® 151E Remote Control Switch
30	1015541	Battery Clamps with 2' 16/2 SJ Electric Cord
31	1015543	25' of Power Cord with Male and Female Twist-Lock Plugs
		(Includes Item #'s: 26, 27, and 28)
32	1019001	Marco® 190 12-Volt DC Electric Control Assembly – Complete
33	1019044	1/4-20 X 1-3/4" Zinc Bolt (Two Required)
34	1012323	1/4–20 Zinc Lock Nut with Nylon Insert (Two Required)
_	00.5	

Figure 7: Complete 12-Volt DC Electric Conversion Kit – 6.0 Cu. Ft. C-Series Abrasive Blasting Pot




	COMPLETE 120-VOLT AC ELECTRIC CONVERSION KIT – 6.0 CU. FT. C-SERIES ABRASIVE BLASTING POT					
Part Numbers	Marco [®] 190 12-Volt AC Electric Control Assembly	Blastmaster [®] Regulator Abrasive Metering Valve	Blastmaster [®] 151E Remote Control Switch	Blastmaster [®] 120-Volt AC to 12-Volt AC Power Converter	Electric Control Line (Includes Connectors)	Abrasive Blasting Pot Muffler
10109176	X	X	X	X	50 Ft.	X

For converting bare pot to electric remote control system

Includes: Marco® 190 12-Volt AC Electric Control Assembly, Blastmaster® Regulator Abrasive Metering Valve, Blastmaster® 151E Remote Control Switch, Electric Control Line, Power Converter, Inlet Valve, Outlet Valve, and various pipe fittings

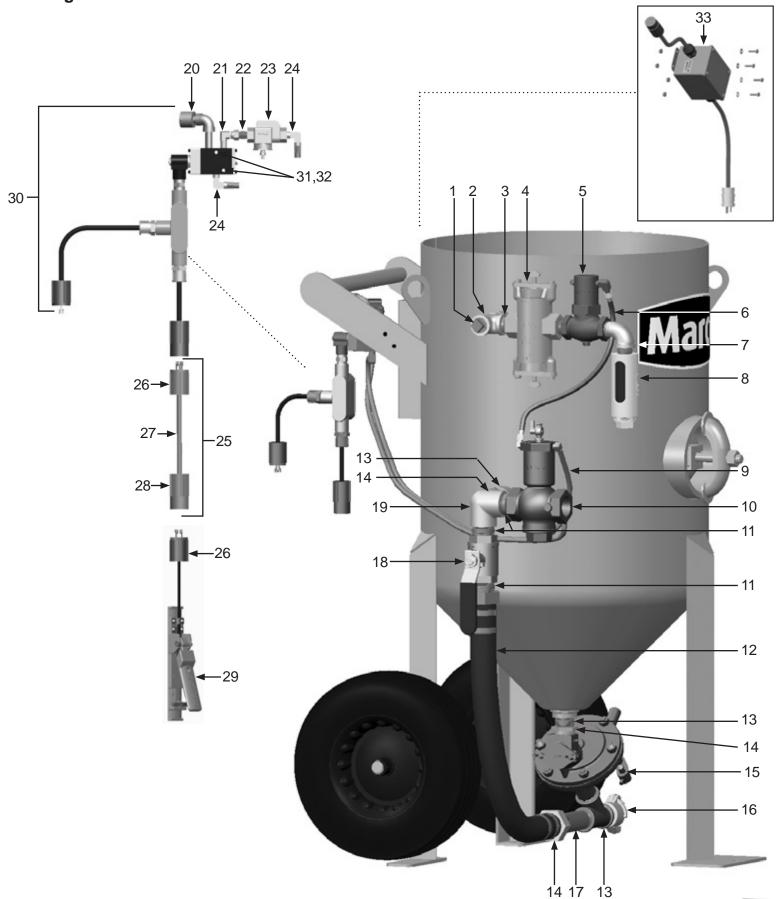
Note that due to the wide variety of blast pots you may need to purchase additional fittings, bushing, etc.



Complete 120-Volt AC Electric Conversion Kit – 6.0 Cu. Ft. C-Series Abrasive Blasting Pot

Item #	Part #	Description
Fig. 8		
_	10109175	Complete 12-Volt DC Electric Conversion Kit – 6.0 Cu. Ft. C-Series Abrasive Blasting Pot
1	1011901	1" NPT Square Head Pipe Plug
2	1011816	1" NPT Pipe Tee
3	1012151	1" Galvanized Close Nipple
4	1012000	Abrasive Trap – Complete
5	1012050	1" Outlet Valve
6	10CL18	18" x 3/16" I.D. Single Control Line
7	1011801	1" NPT Street Elbow
8	1011100	Abrasive Blasting Pot Muffler – Complete
9	10TL40	Coupled Pneumatic Control Line – 4 Feet
10	1012200	1-1/2" Inlet Valve
11	1014015	1-1/2" Close Nipple (Two Required)
12	1006312	1-1/2" I.D. Pusher Line Assembly
13	1011201	1-1/4" NPT Close Nipple (Three Required)
14	1011501	1-1/2" (M) x 1-1/4" (F) Galvanized Hex Bushing (Three Required)
15	1014000	Blastmaster® Regulator Abrasive Metering Valve
16	10SB1	1-1/4" Brass Tank Coupling
17	1011202	1-1/4" x 6" Galvanized Nipple
18	1011603	1-1/2" Full Port Ball Valve
19	1011804	1-1/2" 90° Elbow with Side-Out
20	10DE025	1/4" Dust Eliminator
21	1012326	1/4" NPT 90° Swivel
22	1017019	1/4" x 1/4" Hex Nipple
23	10WS	Watts Strainer
24	1012051	1/4" NPT Brass Elbow (Two Required)
25	1015542	50' of Electric Control Line with Male and Female Twist-Lock Plugs (Includes Item #'s: 26, 27, and 28)
26	1015551	Two-Prong Twist Lock Plug – Male
27	1015540	16/2 Electric Cord – Per Foot
28	1015552	Two-Prong Twist Lock Plug – Female
29	1015100	Blastmaster® 151E Remote Control Switch
30	1019002	Marco® 190 12-Volt AC Electric Control Assembly – Complete
31	1019044	1/4-20 X 1-3/4" Zinc Bolt (Two Required)
32	1012323	1/4–20 Zinc Lock Nut with Nylon Insert (Two Required)
33	1030020	Blastmaster® 120-Volt AC to 12-Volt AC Power Converter
See pa	ge 36 for pi	roduct literature

Figure 8: Complete 120-Volt AC Electric Conversion Kit – 6.0 Cu. Ft. C-Series Abrasive Blasting Pot



OPTIONAL ACCESSORIES

		ELECTRIC CORD				
Part Numbers	Gauge	# of Wires	Туре	Length		
1015540	16	2		Per Foot		
1030013	14	2	SEOOW	Per Foot		
1015550	14	3	SEOOW	Per Foot		

	ELECTRIC CONTROL LINE WITH PLUGS				
Part Numbers	Gauge	# of Wires	2-Prong Male Twist-Lock Plug	2-Prong Female Twist-Lock Plug	Length
1015543	16	2	1015551	1015552	25 Ft.
1015542	16	2	1015551	1015552	50 Ft.

		ELECTRIC CONTROL LINE PLUGS			
	Part Numbers	Prong Style	Plug Style		
G.	1015551	2-Prong Male	Twist-Lock		
	1015552	2-Prong Female	Twist-Lock		

LITERATURE REFERENCES

Remote Control System

106M088	Part Numbers and Schematics Guide – Blastmaster® 125E Remote Control System

1090088 Operator's Manual – Blastmaster® 125E Remote Control System

Remote Control Switch

106M063	Part Numbers and Schematics Guide	e – Blastmaster® 151E Remote Control Switch

Operator's Manual – Blastmaster® 151E Remote Control Switch 1090063

Abrasive Metering Valves

106M022	Part Numbers and Schematics Guide – Blastmaster® Bantam Abrasive Metering Valve
1090022	Operator's Manual – Blastmaster® Bantam Abrasive Metering Valve
106M021	Part Numbers and Schematics Guide – Blastmaster® Regulator Abrasive Metering Valve
1090021	Operator's Manual – Blastmaster® Regulator Abrasive Metering Valve

Abrasive Blasting Pot Muffler

106M347 Part Numbers and Schematics Guide - Abrasive Blasting Pot Muffler

MAINTENANCE NOTES

DATE	TYPE OF SERVICE	PART NUMBER

MAINTENANCE NOTES

DATE	TYPE OF SERVICE	PART NUMBER
		· -
		<u> </u>

CONTACT CENTER

 3425 East Locust Street Davenport, IA 52803

ph: 800.BLAST.IT (800.252.7848)

ph: 563.324.2519 fax: 563.324.6258

REGIONAL BRANCHOFFICES

lowa

Davenport

• Louisiana

Gonzales Lafayette

• Ohio

Youngstown

Texas

Beaumont Corpus Christi Deer Park



ABRASIVES

BLASTING

COATING

DUST COLLECTORS

ENGINEERED SYSTEMS

RENTAL

SAFETY

SERVICE & REPAIR

VACUUMS

40+ NATIONWIDE SHIPPING LOCATIONS



★ Marco Regional Branch Offices and Shipping Locations

Direct Shipping Locations

CONTACT MARCO

800.BLAST.IT (800.252.7848) 563.324.2519

FAX: 563.324.6258

WWW.MARCO.US SALES@MARCO.US