

BLASTMASTER® 950 CFM AFTERCOOLER WITH COALESCING TANK







PART NUMBERS AND SCHEMATICS GUIDE

Company Profile

Since 1944, Marco has developed a strong tradition of providing innovative and reliable products and services to the surface preparation and protective coatings industries. We are the world's premier provider of Abrasives, Blasting, Coating, Dust Collectors, Engineered Systems, Rental, Safety, Service, Repair, & Modernization, and Vacuums.

Through innovative designs and a total commitment to quality, Marco manufactures products that increase production rates, create a safer workplace, and reduce maintenance costs. Marco's industry experience, manufacturing capabilities, legendary customer service, product availability, logistics services, and technology leadership is your assurance that we deliver high quality products and services, providing the best value to you, our customer.

The Marco Difference

- Industry Experience With Marco on your team, you have access to expertise which can only come from decades of industry leadership. We have organized our engineering department, production specialists, customer operations, and safety support into a "Center of Competence." As a Marco customer, you have access to hundreds of years of cumulative experience related to your operations.
- Manufacturing Excellence Marco is a U.S. based, ISO 9001:2008 certified manufacturer of equipment for the Surface Preparation and Protective Coatings industries. Marco's engineers benchmark the industry to ensure that we design and manufacture superior products that set the "Gold Standard" for performance, safety, and quality.
- Legendary Customer Service Marco's legendary customer service team is staffed by friendly, highly-trained individuals who are focused on providing the highest level of product support, order accuracy, and customer satisfaction.
- Product Availability We stock over 10,000 SKU's and have more than 45 shipping locations to serve North
 American and International markets for all major brands of blasting and coating equipment. As the largest provider of
 surface preparation and protective coatings equipment in the world, our inventory levels and product availability are
 unmatched.
- Logistics Services Marco's in-house logistics team is dedicated to moving your shipment anywhere in the world. We move more than 14,000 truckloads every year, allowing you to save on freight costs by leveraging our buying power. Lower your process costs with a single invoice, which includes product and freight.
- **Technology Leadership** Our website provides: Operator's Manuals, Part Numbers and Schematics Guides, SDS information, and Features & Specifications Guides, providing access to information 24/7. Our Extranet application allows you to receive quotes and place orders online. Our Intranet maintains a complete record of your purchase history to assist with ongoing support of your existing equipment and future purchasing decisions.

Vision Statement

Marco is the world's premier provider of Abrasives, Blasting, Coating, Dust Collectors, Engineered Systems, Rental, Safety, Service, Repair, & Modernization, and Vacuums.

Mission Statement

Marco provides strong leadership and innovation to the surface preparation and protective coatings industries. We dedicate our efforts to the continuous improvement of our products, services, processes, people, and most importantly, the quality of our customer's experience.

Quality Statement

Marco is committed to providing superior quality in the design, manufacturing, distribution, rental, service, and repair of our products. Our ISO 9001:2008 certification extends throughout all operations in all locations. Continuous improvement of our processes and supply chain Integration comprise the core of our business strategy for delivering exceptional quality and value in all Marco products and services.

Management Philosophy

We are a company dedicated to the success of every customer and associate. We discuss, debate, challenge, measure, and test our ideas. We will be boundless and limitless in our passion to improve. Through sound leadership and dedicated associates, we will ensure a long term, profitable future for Marco, our associates, customers, and suppliers.

TABLE OF CONTENTS

| 30 | ompany Profile |
|------------|--|
| Га | ble of Contents |
| Pa | nrt Numbers4-5 |
| S p | ecifications |
| 9 | nrt Numbers & Schematics 8-24 |
| | Blastmaster® 950 CFM Aftercooler With Coalescing Tank—Pneumatic |
| | Blastmaster® 950 CFM Offshore Aftercooler With Coalescing Tank—Pneumatic |
| | Blastmaster® 950 CFM Aftercooler With Coalescing Tank—115 Volt Electric |
| | Blastmaster® 950 CFM Aftercooler With Coalescing Tank—230 Volt Electric |
| | Blastmaster® 950 CFM Offshore Aftercooler With Coalescing Tank—115 Volt Electric 16-17 |
| | Blastmaster® 950 CFM Offshore Aftercooler With Coalescing Tank—230 Volt Electric 18-19 |
| | Aftercooler Assembly—Pneumatic |
| | Aftercooler Assembly—Electric 2 |
| | Transfer Hose Assembly |
| | Inlet Filter Assembly |
| | Air Filter/Regulator/Lubricator |
|) | otional Accessories |
| | Airflow Shutoff Kits – Lug Fittings25 |
| | Airflow Shutoff Kits – Hammerlock Fittings |
| | Pipe Plugs |
| | Lubrication |
| | niutananaa Nataa |

PART NUMBERS

| | | BLASTMASTER® 950 CFM AFTERCOOLER WITH COALESCING TANK | | | | | | | TANK |
|-----------------|----------------|---|--------------|-----------------|------------------------------------|--------------|--------------|--------------------------------------|----------------------|
| | Inlet | | Inlet | Outlet | | | | | |
| Part Numbers | Inlet Quantity | Inlet Size | Fittings | Outlet Quantity | Outlet Size | Fittings | Power Source | Filter, Regulator, and Lubricator | Electric Starter Box |
| 10101150 | 1 | 3" | Not Included | 9 | (2) 3", (2) 2", (1) 1-1/4", (4) 1" | Not Included | Pneumatic | Included | Not Included |
| 10108805 | 1 | 3" | Not Included | 9 | (2) 3", (2) 2", (1) 1-1/4", (4) 1" | Not Included | 115-Volt AC | Not Included | Included |
| 10101151 | 1 | 3" | Not Included | 9 | (2) 3", (2) 2", (1) 1-1/4", (4) 1" | Not Included | 230-Volt AC | Not Included | Included |







10101151 & 10108805

PART NUMBERS

| | BLASTMASTER® 950 CFM OFFSHOR WITH COALESCING TO Inlet Outlet | | | | | COOLER | | | |
|-----------------|--|------------|--------------|-----------------|------------------------------------|--------------|--------------|--------------------------------------|----------------------|
| Part Numbers | Inlet Quantity | Inlet Size | Fittings | Outlet Quantity | Outlet Size | Fittings | Power Source | Filter, Regulator, and Lubricator | Electric Starter Box |
| 10102585 | 1 | 3" | Not Included | 9 | (2) 3", (2) 2", (1) 1-1/4", (4) 1" | Not Included | Pneumatic | Included | Not Included |
| 10108816 | 1 | 3" | Not Included | 9 | (2) 3", (2) 2", (1) 1-1/4", (4) 1" | Not Included | 115-Volt AC | Not Included | Included |
| 10102586 | 1 | 3" | Not Included | 9 | (2) 3", (2) 2", (1) 1-1/4", (4) 1" | Not Included | 230-Volt AC | Not Included | Included |





10102586 & 10108816


SPECIFICATIONS

Lubrication: SAE 10 oil or Air Tool Anti-freeze Lubricant

Empty Weight: 1200 Pounds

Overall Dimensions: A: 89"

B: 35" C: 72"



Blastmaster® 950 CFM Aftercooler with Coalescing Tank Pneumatic model shown, Electric model is same.

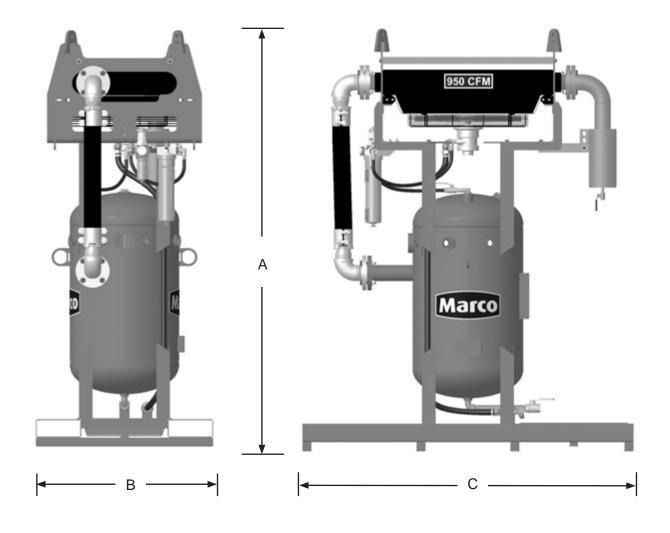
SPECIFICATIONS

Lubrication: SAE 10 oil or Air Tool Anti-freeze Lubricant

Empty Weight: 1200 Pounds

Overall Dimensions: A: 92"

B: 39" C: 72"

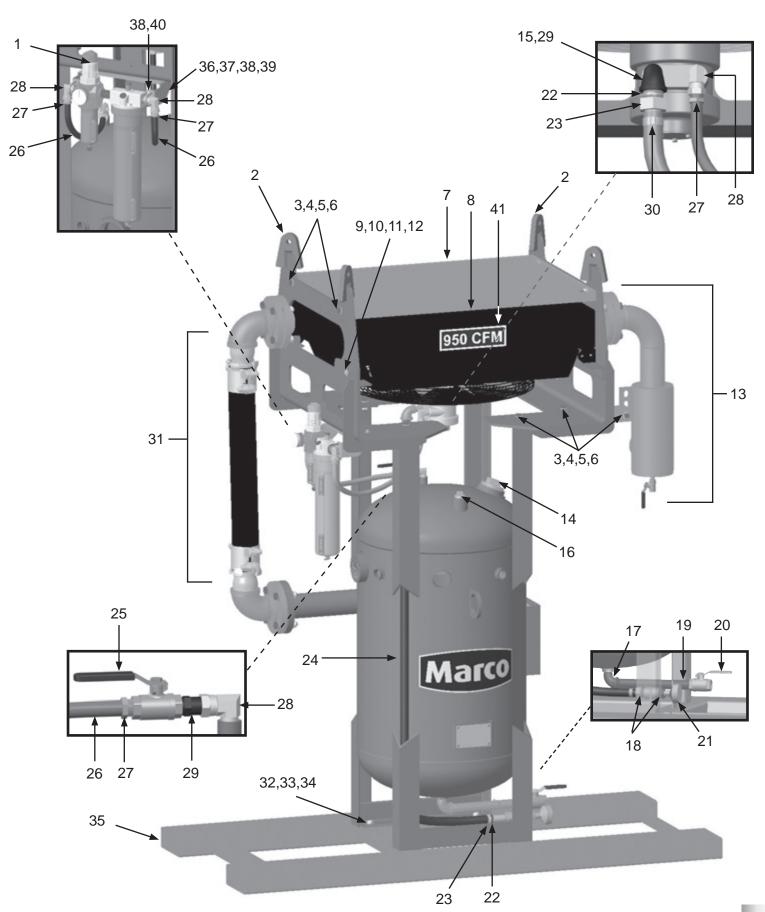


Blastmaster® 950 CFM Offshore Aftercooler with Coalescing Tank Pneumatic model shown, Electric model is same.

Blastmaster® 950 CFM Aftercooler With Coalescing Tank—Pneumatic

| Item # | Part # | Description | Item # | Part # | Description |
|-----------|--------------|---|-----------|-----------|---|
| Fig. 1 | | · | 24 | 10AH100B | 1" I.D. Air Hose (Per Foot) |
| _ | 10101150 | Blastmaster® 950 CFM | 25 | 10L363 | 1/2" NPT Full Port Ball Valve |
| | | Aftercooler with Coalescing | 26 | 10AH012 | 1/2" I.D. Air Hose (Per Foot) |
| 1 | 10105890 | Tank – Pneumatic Filter/Regulator/Lubricator with | 27 | 10PAF050 | 1/2" Push-on Hose Fitting (Four Required) |
| | 40404000 | Pressure Gauge (See Fig. 11) | 28 | 10SAP1290 | 1/2" 90° Swivel (Four Required) |
| 2 | 10101033 | Heat Exchanger Mounting Bracket (<i>Two Required</i>) | 29 | 20100677 | 1/2" x 1/2" Nipple (Two Required) |
| 3 | 10101943 | 1/2-13 x 1-3/4" Bolt Galvanized | 30 | 10AHCL1 | Band Clamp (Two Required) |
| 4 | 10100674 | (10 Required) 1/2" Flat Washer Galvanized | 31 | _ | Transfer Hose Assembly (See Fig. 9) |
| 5 | 10100675 | (20 Required) 1/2" Split Lock Washer Galvanized (10 Required) | 32 | 10107495 | 1/2-13 x 1-5/8" Grade 8 Hex Bolt Zinc <i>(Four Required)</i> |
| 6 | 10101941 | 1/2-13 Hex Nut Galvanized (10 Required) | 33 | 10107496 | 1/2-13 Grade 8 Lock Nut Zinc (Four Required) |
| 7 | 10101166 | Heat Exchanger Protective Grate | 34 | 10104711 | 1/2" Grade 8 Flat Washer Zinc (Eight Required) |
| 8 | 10TTHP9505 | Aftercooler Assembly - | 35 | 10101024 | Skid Weldment |
| O | 1011111 3303 | Complete (See Fig. 7) | 36 | 10108281 | Mounting Bracket |
| 9 | 10101059 | 3/8-16 x 1-1/4" Bolt Galvanized (Four Required) | 37 | 10105903 | 1/4-20 x 1-1/4" Hex Bolt (Four Required) |
| 10 | 10101942 | 3/8" Flat Washer Galvanized | 38 | 10101940 | 1/4" Flat Washer (12 Required) |
| | | (Eight Required) | 39 | 10101939 | 1/4-20 Stainless Steel Lock Nut with Nylon Insert (Four |
| 11 | 10L805015 | 3/8" Lock Washer Galvanized (Four Required) | | | Required) |
| 12 | 10101938 | 3/8-16 Hex Nut Galvanized | 40 | 10109052 | U-Bolt (Two Required) |
| 12 | 10101330 | (Four Required) | 41 | 1094537 | 950 CFM Product Sticker |
| 13 | _ | Inlet Filter Assembly (See Fig. | _ | 1070517 | Pneumatic Tool Oil — 32 oz. |
| 10 | | 10) | | 1091017 | Hazard Identification Tag |
| 14 | 10101034 | 3" NPT Galvanized Pipe Plug | _ | 106M078 | Part Numbers and Schematics |
| 15 | 10101002 | 1/2" x 1" NPT Reducing Elbow | | | Guide – Blastmaster® 950 CFM Aftercooler with Coalescing |
| 16 | 1011902 | 1-1/4" NPT Plug | | | Tank |
| 17 | 1011801 | 1" NPT Street Elbow | | 1090078 | Operator's Manual – |
| 18 | 1011812 | 1" (M) x 1/2" (F) NPT Bushing | | | Blastmaster® 950 CFM |
| 19 | 10101064 | 1" x 12" NPT Pipe Nipple | | | Aftercooler with Coalescing |
| 20 | 1011601 | 1" NPT Full Port Ball Valve | | | Tank |
| 21 | 10101800 | Aftercooler Exhaust Muffler – 950 CFM–1600 CFM | | | |
| 22 | 1012151 | 1" NPT Close Nipple (Two Required) | | | |
| 23 | 10SFE2 | 1" NPT Swivel Hose End (F) (Two Required) | | | |
| | | | | | |

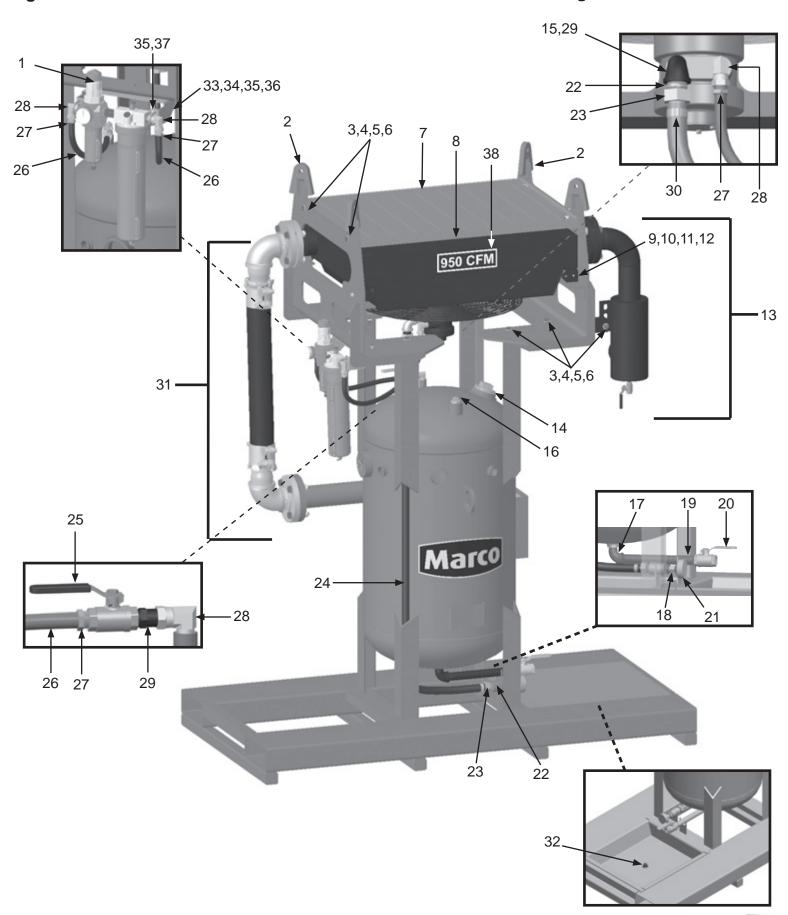
Figure 1: Blastmaster® 950 CFM Aftercooler With Coalescing Tank—Pneumatic



Blastmaster® 950 CFM Offshore Aftercooler With Coalescing Tank—Pneumatic

| Item # | Part # | Description |
|-----------|------------|--|
| Fig. 1 | | |
| | 10102585 | Blastmaster® 950 CFM Offshore Aftercooler with Coalescing Tank – Pneumatic |
| 1 | 10105890 | Filter/Regulator/Lubricator with Pressure Gauge (See Fig. 11) |
| 2 | 10101033 | Heat Exchanger Mounting Bracket (Two Required) |
| 3 | 10101943 | 1/2-13 x 1-3/4" Bolt Galvanized (10 Required) |
| 4 | 10100674 | 1/2" Flat Washer Galvanized (20 Required) |
| 5 | 10100675 | 1/2" Split Lock Washer Galvanized (10 Required) |
| 6 | 10101941 | 1/2-13 Hex Nut Galvanized (10 Required) |
| 7 | 10101166 | Heat Exchanger Protective Grate |
| 8 | 10TTHP9505 | Aftercooler Assembly - Complete (See Fig. 7) |
| 9 | 10101059 | 3/8-16 x 1-1/4" Bolt Galvanized (Four Required) |
| 10 | 10101942 | 3/8" Flat Washer Galvanized (Eight Required) |
| 11 | 10L805015 | 3/8" Lock Washer Galvanized (Four Required) |
| 12 | 10101938 | 3/8-16 Hex Nut Galvanized (Four Required) |
| 13 | _ | Inlet Filter Assembly (See Fig. 10) |
| 14 | 10101034 | 3" NPT Galvanized Pipe Plug |
| 15 | 10101002 | 1/2" x 1" NPT Reducing Elbow |
| 16 | 1011902 | 1-1/4" NPT Plug |
| 17 | 1011801 | 1" NPT Street Elbow |
| 18 | 1011812 | 1" (M) x 1/2" (F) NPT Bushing |
| 19 | 10101064 | 1" x 12" NPT Pipe Nipple |
| 20 | 1011601 | 1" NPT Full Port Ball Valve |
| 21 | 10101800 | Aftercooler Exhaust Muffler – 950 CFM–1600 CFM |
| 22 | 1012151 | 1" NPT Close Nipple (Two Required) |
| 23 | 10SFE2 | 1" NPT Swivel Hose End (F) (Two Required) |
| 24 | 10AH100B | 1" I.D. Air Hose (Per Foot) |
| 25 | 10L363 | 1/2" NPT Full Port Ball Valve |
| 26 | 10AH012 | 1/2" I.D. Air Hose (<i>Per Foot</i>) |
| 27 | 10PAF050 | 1/2" Push-on Hose Fitting (Four Required) |
| 28 | 10SAP1290 | 1/2" 90° Swivel (Two Required) |
| 29 | 20100677 | 1/2" x 1/2" Nipple (Two Required) |
| 30 | 10AHCL1 | Band Clamp (Two Required) |
| 31 | _ | Transfer Hose Assembly (See Fig. 9) |
| 32 | 1011901 | 1" Galvanized Pipe Plug |
| 33 | 10108281 | Mounting Bracket |
| 34 | 10105903 | 1/4-20 x 1-1/4" Hex Bolt (Four Required) |
| 35 | 10101940 | 1/4" Flat Washer (12 Required) |
| 36 | 10101939 | 1/4-20 Stainless Steel Lock Nut with Nylon Insert (Four Required) |
| 37 | 10109052 | U-Bolt (Two Required) |
| 38 | 1094537 | 950 CFM Product Sticker |
| | 1070517 | Pneumatic Tool Oil — 32 oz. |

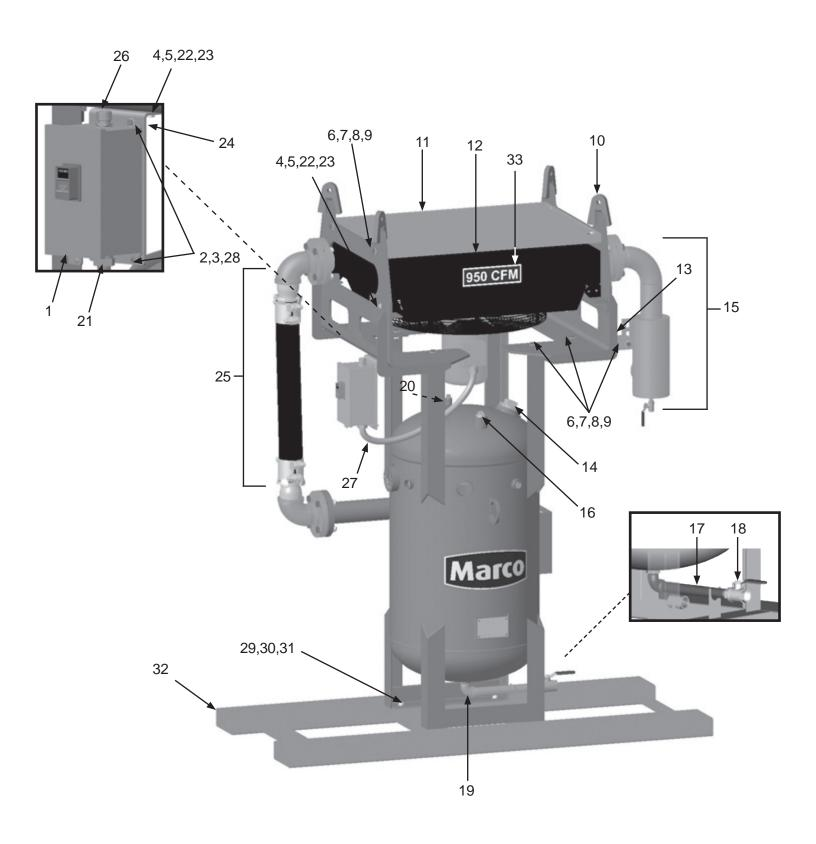
Figure 2: Blastmaster® 950 CFM Offshore Aftercooler With Coalescing Tank—Pneumatic



Blastmaster® 950 CFM Aftercooler With Coalescing Tank—115 Volt Electric

| Fig. 3 — 10108805 Blastmaster® 950 CFM Aftercooler With Coalescing Tank − 115 Volt Electric 1 10108792 1 Phase Electric Motor Starter - 3 HP to 5 HP 2 1012154 1/4-20 x 1" Hex Bolt Zinc (Four Required) 3 1014017 1/4" Flat Washer Zinc (Eight Required) 4 10101059 3/8-16 x 1-1/4" Bolt Galvanized (Six Required) 5 10101942 3/8" x 3/4" Flat Washer Galvanized (12 Required) 6 10101943 1/2-13 x 1-3/4" Hex Bolt Galvanized (10 Required) 7 10100674 1/2" Split Lock Washer Galvanized (10 Required) 8 10100675 1/2" Split Lock Washer Galvanized (10 Required) 9 10101941 1/2-13 Hex Nut Galvanized (10 Required) 10 10101033 Mounting Bracket (Two Required) 11 10101036 Heat Exchanger Protective Grate 12 10TTAHP9502 950 CFM Aftercooler Assembly - Complete (See Fig. 8) 13 10101170 Brace 14 10101034 3" NPT Galvanized Pipe Plug 15 — Inlet Filter Assembly (See Fig. 10) 16 1011902 1-1/ | Item # | Part # | Description |
|--|--------|-------------|---|
| 1 10108792 1 Phase Electric Motor Starter - 3 HP to 5 HP 2 1012154 1/4-20 x 1" Hex Bolt Zinc (Four Required) 3 1014017 1/4" Flat Washer Zinc (Eight Required) 4 10101059 3/8-16 x 1-1/4" Bolt Galvanized (Six Required) 5 10101942 3/8" x 3/4" Flat Washer Galvanized (12 Required) 6 10101943 1/2-13 x 1-3/4" Hex Bolt Galvanized (10 Required) 7 10100674 1/2" Flat Washer Galvanized (20 Required) 8 10100675 1/2" Split Lock Washer Galvanized (10 Required) 9 10101941 1/2-13 Hex Nut Galvanized (10 Required) 10 10101033 Mounting Bracket (Two Required) 11 10101036 Heat Exchanger Protective Grate 12 10TTAHP9502 950 CFM Aftercooler Assembly - Complete (See Fig. 8) 13 10101170 Brace 14 10101034 3" NPT Galvanized Pipe Plug 15 — Inlet Filter Assembly (See Fig. 10) 16 1011902 1-1/4" NPT Galvanized Pipe Plug 17 10101064 1" x 12" NPT Pipe Nipple 18 1011601 1" NPT Full Port Ball Valve 19 1011801 1" NPT Street Elbow 20 20G100737 1/2" NPT Pipe Plug 21 10103303 3/4" Conduit Hub (Two Required) | Fig. 3 | | |
| 2 1012154 1/4-20 x 1" Hex Bolt Zinc (Four Required) 3 1014017 1/4" Flat Washer Zinc (Eight Required) 4 10101059 3/8-16 x 1-1/4" Bolt Galvanized (Six Required) 5 10101942 3/8" x 3/4" Flat Washer Galvanized (10 Required) 6 10101943 1/2-13 x 1-3/4" Hex Bolt Galvanized (10 Required) 7 10100674 1/2" Flat Washer Galvanized (20 Required) 8 10100675 1/2" Split Lock Washer Galvanized (10 Required) 9 10101941 1/2-13 Hex Nut Galvanized (10 Required) 10 10101033 Mounting Bracket (Two Required) 11 10101036 Heat Exchanger Protective Grate 12 10TTAHP9502 950 CFM Aftercooler Assembly - Complete (See Fig. 8) 13 10101170 Brace 14 10101034 3" NPT Galvanized Pipe Plug 15 — Inlet Filter Assembly (See Fig. 10) 16 1011902 1-1/4" NPT Galvanized Pipe Plug 17 1010164 1" x 12" NPT Pipe Nipple 18 1011601 1" NPT Street Elbow 20 20G100737 1/2" NPT Pipe Plug 21 10103 | _ | 10108805 | Blastmaster® 950 CFM Aftercooler With Coalescing Tank – 115 Volt Electric |
| 3 1014017 1/4" Flat Washer Zinc (Eight Required) 4 10101059 3/8-16 x 1-1/4" Bolt Galvanized (Six Required) 5 10101942 3/8" x 3/4" Flat Washer Galvanized (12 Required) 6 10101943 1/2-13 x 1-3/4" Hex Bolt Galvanized (10 Required) 7 10100674 1/2" Flat Washer Galvanized (20 Required) 8 10100675 1/2" Split Lock Washer Galvanized (10 Required) 9 10101941 1/2-13 Hex Nut Galvanized (10 Required) 10 10101033 Mounting Bracket (Two Required) 11 10101036 Heat Exchanger Protective Grate 12 10TTAHP9502 950 CFM Aftercooler Assembly - Complete (See Fig. 8) 13 10101170 Brace 14 10101034 3" NPT Galvanized Pipe Plug 15 — Inlet Filter Assembly (See Fig. 10) 16 1011902 1-1/4" NPT Galvanized Pipe Plug 17 10101064 1" x 12" NPT Pipe Nipple 18 1011601 1" NPT Street Elbow 20 20G100737 1/2" NPT Pipe Plug 21 10103303 3/4" Conduit Hub (Two Required) | 1 | 10108792 | 1 Phase Electric Motor Starter - 3 HP to 5 HP |
| 4 10101059 3/8-16 x 1-1/4" Bolt Galvanized (Six Required) 5 10101942 3/8" x 3/4" Flat Washer Galvanized (12 Required) 6 10101943 1/2-13 x 1-3/4" Hex Bolt Galvanized (10 Required) 7 10100674 1/2" Flat Washer Galvanized (20 Required) 8 10100675 1/2" Split Lock Washer Galvanized (10 Required) 9 10101941 1/2-13 Hex Nut Galvanized (10 Required) 10 10101033 Mounting Bracket (Two Required) 11 10101036 Heat Exchanger Protective Grate 12 10TTAHP9502 950 CFM Aftercooler Assembly - Complete (See Fig. 8) 13 10101170 Brace 14 10101034 3" NPT Galvanized Pipe Plug 15 — Inlet Filter Assembly (See Fig. 10) 16 1011902 1-1/4" NPT Galvanized Pipe Plug 17 10101064 1" x 12" NPT Pipe Nipple 18 1011601 1" NPT Full Port Ball Valve 19 1011801 1" NPT Street Elbow 20 20G100737 1/2" NPT Pipe Plug 21 10103303 3/4" Conduit Hub (Two Required) | 2 | 1012154 | 1/4-20 x 1" Hex Bolt Zinc (Four Required) |
| 5 10101942 3/8" x 3/4" Flat Washer Galvanized (12 Required) 6 10101943 1/2-13 x 1-3/4" Hex Bolt Galvanized (10 Required) 7 10100674 1/2" Flat Washer Galvanized (20 Required) 8 10100675 1/2" Split Lock Washer Galvanized (10 Required) 9 10101941 1/2-13 Hex Nut Galvanized (10 Required) 10 1010033 Mounting Bracket (Two Required) 11 10101036 Heat Exchanger Protective Grate 12 10TTAHP9502 950 CFM Aftercooler Assembly - Complete (See Fig. 8) 13 10101170 Brace 14 10101034 3" NPT Galvanized Pipe Plug 15 — Inlet Filter Assembly (See Fig. 10) 16 1011902 1-1/4" NPT Galvanized Pipe Plug 17 10101064 1" x 12" NPT Pipe Nipple 18 1011601 1" NPT Street Elbow 20 20G100737 1/2" NPT Pipe Plug 21 10103303 3/4" Conduit Hub (Two Required) | 3 | 1014017 | 1/4" Flat Washer Zinc (Eight Required) |
| 6 10101943 1/2-13 x 1-3/4" Hex Bolt Galvanized (10 Required) 7 10100674 1/2" Flat Washer Galvanized (20 Required) 8 10100675 1/2" Split Lock Washer Galvanized (10 Required) 9 10101941 1/2-13 Hex Nut Galvanized (10 Required) 10 10101033 Mounting Bracket (Two Required) 11 10101036 Heat Exchanger Protective Grate 12 10TTAHP9502 950 CFM Aftercooler Assembly - Complete (See Fig. 8) 13 10101170 Brace 14 10101034 3" NPT Galvanized Pipe Plug 15 — Inlet Filter Assembly (See Fig. 10) 16 1011902 1-1/4" NPT Galvanized Pipe Plug 17 10101064 1" x 12" NPT Pipe Nipple 18 1011601 1" NPT Street Elbow 20 20G100737 1/2" NPT Pipe Plug 21 10103303 3/4" Conduit Hub (Two Required) | 4 | 10101059 | 3/8-16 x 1-1/4" Bolt Galvanized (Six Required) |
| 7 10100674 1/2" Flat Washer Galvanized (20 Required) 8 10100675 1/2" Split Lock Washer Galvanized (10 Required) 9 10101941 1/2-13 Hex Nut Galvanized (10 Required) 10 10101033 Mounting Bracket (Two Required) 11 10101036 Heat Exchanger Protective Grate 12 10TTAHP9502 950 CFM Aftercooler Assembly - Complete (See Fig. 8) 13 10101170 Brace 14 10101034 3" NPT Galvanized Pipe Plug 15 — Inlet Filter Assembly (See Fig. 10) 16 1011902 1-1/4" NPT Galvanized Pipe Plug 17 10101064 1" x 12" NPT Pipe Nipple 18 1011601 1" NPT Street Elbow 20 20G100737 1/2" NPT Pipe Plug 21 10103303 3/4" Conduit Hub (Two Required) | 5 | 10101942 | 3/8" x 3/4" Flat Washer Galvanized (12 Required) |
| 8 10100675 1/2" Split Lock Washer Galvanized (10 Required) 9 10101941 1/2-13 Hex Nut Galvanized (10 Required) 10 10101033 Mounting Bracket (Two Required) 11 10101036 Heat Exchanger Protective Grate 12 10TTAHP9502 950 CFM Aftercooler Assembly - Complete (See Fig. 8) 13 10101170 Brace 14 10101034 3" NPT Galvanized Pipe Plug 15 — Inlet Filter Assembly (See Fig. 10) 16 1011902 1-1/4" NPT Galvanized Pipe Plug 17 10101064 1" x 12" NPT Pipe Nipple 18 1011601 1" NPT Full Port Ball Valve 19 1011801 1" NPT Street Elbow 20 20G100737 1/2" NPT Pipe Plug 21 10103303 3/4" Conduit Hub (Two Required) | 6 | 10101943 | 1/2-13 x 1-3/4" Hex Bolt Galvanized (10 Required) |
| 9 10101941 1/2-13 Hex Nut Galvanized (10 Required) 10 10101033 Mounting Bracket (Two Required) 11 10101036 Heat Exchanger Protective Grate 12 10TTAHP9502 950 CFM Aftercooler Assembly - Complete (See Fig. 8) 13 10101170 Brace 14 10101034 3" NPT Galvanized Pipe Plug 15 — Inlet Filter Assembly (See Fig. 10) 16 1011902 1-1/4" NPT Galvanized Pipe Plug 17 10101064 1" x 12" NPT Pipe Nipple 18 1011601 1" NPT Full Port Ball Valve 19 1011801 1" NPT Street Elbow 20 20G100737 1/2" NPT Pipe Plug 21 10103303 3/4" Conduit Hub (Two Required) | 7 | 10100674 | 1/2" Flat Washer Galvanized (20 Required) |
| 10 10101033 Mounting Bracket (<i>Two Required</i>) 11 10101036 Heat Exchanger Protective Grate 12 10TTAHP9502 950 CFM Aftercooler Assembly - Complete (<i>See Fig. 8</i>) 13 10101170 Brace 14 10101034 3" NPT Galvanized Pipe Plug 15 — Inlet Filter Assembly (<i>See Fig. 10</i>) 16 1011902 1-1/4" NPT Galvanized Pipe Plug 17 10101064 1" x 12" NPT Pipe Nipple 18 1011601 1" NPT Full Port Ball Valve 19 1011801 1" NPT Street Elbow 20 20G100737 1/2" NPT Pipe Plug 21 10103303 3/4" Conduit Hub (<i>Two Required</i>) | 8 | 10100675 | 1/2" Split Lock Washer Galvanized (10 Required) |
| 11 10101036 Heat Exchanger Protective Grate 12 10TTAHP9502 950 CFM Aftercooler Assembly - Complete (See Fig. 8) 13 10101170 Brace 14 10101034 3" NPT Galvanized Pipe Plug 15 — Inlet Filter Assembly (See Fig. 10) 16 1011902 1-1/4" NPT Galvanized Pipe Plug 17 10101064 1" x 12" NPT Pipe Nipple 18 1011601 1" NPT Full Port Ball Valve 19 1011801 1" NPT Street Elbow 20 20G100737 1/2" NPT Pipe Plug 21 10103303 3/4" Conduit Hub (Two Required) | 9 | 10101941 | 1/2-13 Hex Nut Galvanized (10 Required) |
| 12 10TTAHP9502 950 CFM Aftercooler Assembly - Complete (See Fig. 8) 13 10101170 Brace 14 10101034 3" NPT Galvanized Pipe Plug 15 — Inlet Filter Assembly (See Fig. 10) 16 1011902 1-1/4" NPT Galvanized Pipe Plug 17 10101064 1" x 12" NPT Pipe Nipple 18 1011601 1" NPT Full Port Ball Valve 19 1011801 1" NPT Street Elbow 20 20G100737 1/2" NPT Pipe Plug 21 10103303 3/4" Conduit Hub (Two Required) | 10 | 10101033 | Mounting Bracket (Two Required) |
| 13 10101170 Brace 14 10101034 3" NPT Galvanized Pipe Plug 15 — Inlet Filter Assembly (See Fig. 10) 16 1011902 1-1/4" NPT Galvanized Pipe Plug 17 10101064 1" x 12" NPT Pipe Nipple 18 1011601 1" NPT Full Port Ball Valve 19 1011801 1" NPT Street Elbow 20 20G100737 1/2" NPT Pipe Plug 21 10103303 3/4" Conduit Hub (Two Required) | 11 | 10101036 | Heat Exchanger Protective Grate |
| 14 10101034 3" NPT Galvanized Pipe Plug 15 — Inlet Filter Assembly (See Fig. 10) 16 1011902 1-1/4" NPT Galvanized Pipe Plug 17 10101064 1" x 12" NPT Pipe Nipple 18 1011601 1" NPT Full Port Ball Valve 19 1011801 1" NPT Street Elbow 20 20G100737 1/2" NPT Pipe Plug 21 10103303 3/4" Conduit Hub (Two Required) | 12 | 10TTAHP9502 | 950 CFM Aftercooler Assembly - Complete (See Fig. 8) |
| 15 — Inlet Filter Assembly (See Fig. 10) 16 1011902 1-1/4" NPT Galvanized Pipe Plug 17 10101064 1" x 12" NPT Pipe Nipple 18 1011601 1" NPT Full Port Ball Valve 19 1011801 1" NPT Street Elbow 20 20G100737 1/2" NPT Pipe Plug 21 10103303 3/4" Conduit Hub (Two Required) | 13 | 10101170 | Brace |
| 16 1011902 1-1/4" NPT Galvanized Pipe Plug 17 10101064 1" x 12" NPT Pipe Nipple 18 1011601 1" NPT Full Port Ball Valve 19 1011801 1" NPT Street Elbow 20 20G100737 1/2" NPT Pipe Plug 21 10103303 3/4" Conduit Hub (Two Required) | 14 | 10101034 | 3" NPT Galvanized Pipe Plug |
| 17 10101064 1" x 12" NPT Pipe Nipple 18 1011601 1" NPT Full Port Ball Valve 19 1011801 1" NPT Street Elbow 20 20G100737 1/2" NPT Pipe Plug 21 10103303 3/4" Conduit Hub (Two Required) | 15 | _ | Inlet Filter Assembly (See Fig. 10) |
| 18 1011601 1" NPT Full Port Ball Valve 19 1011801 1" NPT Street Elbow 20 20G100737 1/2" NPT Pipe Plug 21 10103303 3/4" Conduit Hub (Two Required) | 16 | 1011902 | 1-1/4" NPT Galvanized Pipe Plug |
| 19 1011801 1" NPT Street Elbow 20 20G100737 1/2" NPT Pipe Plug 21 10103303 3/4" Conduit Hub (<i>Two Required</i>) | 17 | 10101064 | 1" x 12" NPT Pipe Nipple |
| 20 20G100737 1/2" NPT Pipe Plug 21 10103303 3/4" Conduit Hub (<i>Two Required</i>) | 18 | 1011601 | 1" NPT Full Port Ball Valve |
| 21 10103303 3/4" Conduit Hub (Two Required) | 19 | 1011801 | 1" NPT Street Elbow |
| | 20 | 20G100737 | 1/2" NPT Pipe Plug |
| 22 10L805015 3/8" Lock Washer Galvanized (Six Required) | 21 | 10103303 | 3/4" Conduit Hub (Two Required) |
| | 22 | 10L805015 | 3/8" Lock Washer Galvanized (Six Required) |
| 23 10101938 3/8-16 Hex Nut Galvanized (Six Required) | 23 | 10101938 | 3/8-16 Hex Nut Galvanized (Six Required) |
| 24 10108830 Motor Starter Bracket | 24 | 10108830 | Motor Starter Bracket |
| 25 — Transfer Hose Assembly (See Fig. 9) | 25 | _ | Transfer Hose Assembly (See Fig. 9) |
| 26 20101197 3/4" NPT Cord Grip | 26 | 20101197 | 3/4" NPT Cord Grip |
| 27 10103304 3/4" Flexible Conduit | 27 | 10103304 | 3/4" Flexible Conduit |
| 28 1012323 1/4"-20 Lock Nut Zinc (Four Required) | 28 | 1012323 | 1/4"-20 Lock Nut Zinc (Four Required) |
| 29 10107495 1/2-13 x 1-5/8" Grade 8 Hex Bolt Zinc (Four Required) | 29 | 10107495 | 1/2-13 x 1-5/8" Grade 8 Hex Bolt Zinc (Four Required) |
| 30 10107496 1/2-13 Grade 8 Lock Nut Zinc (Four Required) | 30 | 10107496 | 1/2-13 Grade 8 Lock Nut Zinc (Four Required) |
| 31 10104711 1/2" Grade 8 Flat Washer Zinc (Eight Required) | 31 | 10104711 | 1/2" Grade 8 Flat Washer Zinc (Eight Required) |
| 32 10101024 Skid Weldment | 32 | 10101024 | Skid Weldment |
| 33 1094537 950 CFM Product Sticker | 33 | 1094537 | 950 CFM Product Sticker |
| — 10108798 Thermal Unit - Full Load Current 16.2 - 17.6 Amps | _ | 10108798 | Thermal Unit - Full Load Current 16.2 - 17.6 Amps |
| — 1091017 Hazard Identification Tag | _ | 1091017 | Hazard Identification Tag |
| 106M078 Part Numbers and Schematics Guide – Blastmaster® 950 CFM Aftercooler with Coalescing Tank | | 106M078 | y |
| — 1090078 Operator's Manual – Blastmaster® 950 CFM Aftercooler with Coalescing Tank | _ | 1090078 | Operator's Manual – Blastmaster® 950 CFM Aftercooler with Coalescing Tank |

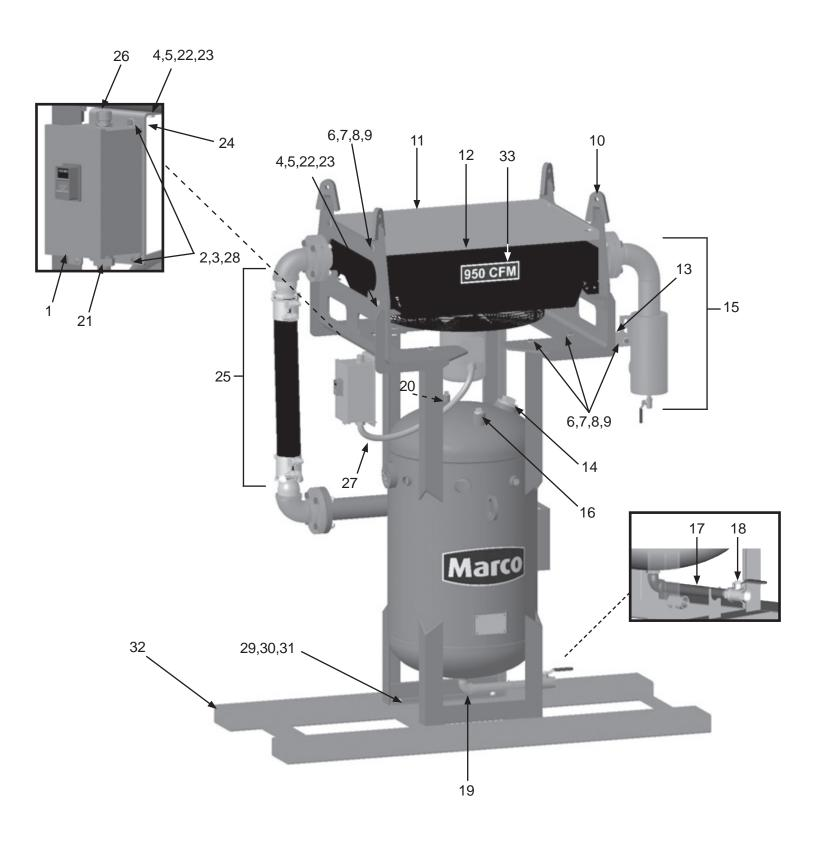
Figure 3: Blastmaster® 950 CFM Aftercooler With Coalescing Tank—115 Volt Electric



Blastmaster® 950 CFM Aftercooler With Coalescing Tank—230 Volt Electric

| Item # | Part # | Description |
|--------|-------------|---|
| Fig. 4 | | |
| _ | 10101151 | Blastmaster® 950 CFM Aftercooler With Coalescing Tank – 230 Volt Electric |
| 1 | 10101760 | Electric Motor Starter Box – Single Phase |
| 2 | 1012154 | 1/4-20 x 1" Hex Bolt Zinc (Four Required) |
| 3 | 1014017 | 1/4" Flat Washer Zinc (Eight Required) |
| 4 | 10101059 | 3/8-16 x 1-1/4" Bolt Galvanized (Six Required) |
| 5 | 10101942 | 3/8" x 3/4" Flat Washer Galvanized (12 Required) |
| 6 | 10101943 | 1/2-13 x 1-3/4" Hex Bolt Galvanized (10 Required) |
| 7 | 10100674 | 1/2" Flat Washer Galvanized (20 Required) |
| 8 | 10100675 | 1/2" Split Lock Washer Galvanized (10 Required) |
| 9 | 10101941 | 1/2-13 Hex Nut Galvanized (10 Required) |
| 10 | 10101033 | Mounting Bracket (Two Required) |
| 11 | 10101036 | Heat Exchanger Protective Grate |
| 12 | 10TTAHP9502 | 950 CFM Aftercooler Assembly - Complete (See Fig. 8) |
| 13 | 10101170 | Brace |
| 14 | 10101034 | 3" NPT Galvanized Pipe Plug |
| 15 | _ | Inlet Filter Assembly (See Fig. 10) |
| 16 | 1011902 | 1-1/4" NPT Galvanized Pipe Plug |
| 17 | 10101064 | 1" x 12" NPT Pipe Nipple |
| 18 | 1011601 | 1" NPT Full Port Ball Valve |
| 19 | 1011801 | 1" NPT Street Elbow |
| 20 | 20G100737 | 1/2" NPT Pipe Plug |
| 21 | 10103303 | 3/4" Conduit Hub (Two Required) |
| 22 | 10L805015 | 3/8" Lock Washer Galvanized (Six Required) |
| 23 | 10101938 | 3/8-16 Hex Nut Galvanized (Six Required) |
| 24 | 10108830 | Motor Starter Bracket |
| 25 | _ | Transfer Hose Assembly (See Fig. 9) |
| 26 | 20101299 | 3/4" NPT Cord Grip |
| 27 | 10103304 | 3/4" Flexible Conduit |
| 28 | 1012323 | 1/4"-20 Lock Nut Zinc (Four Required) |
| 29 | 10107495 | 1/2-13 x 1-5/8" Grade 8 Hex Bolt Zinc (Four Required) |
| 30 | 10107496 | 1/2-13 Grade 8 Lock Nut Zinc (Four Required) |
| 31 | 10104711 | 1/2" Grade 8 Flat Washer Zinc (Eight Required) |
| 32 | 10101024 | Skid Weldment |
| 33 | 1094537 | 950 CFM Product Sticker |
| _ | 10108796 | Thermal Unit - Full Load Current 8.48 - 9.83 Amps |
| | 1091017 | Hazard Identification Tag |
| _ | 106M078 | Part Numbers and Schematics Guide – Blastmaster® 950 CFM Aftercooler with Coalescing Tank |
| _ | 1090078 | Operator's Manual – Blastmaster® 950 CFM Aftercooler with Coalescing Tank |
| | | |

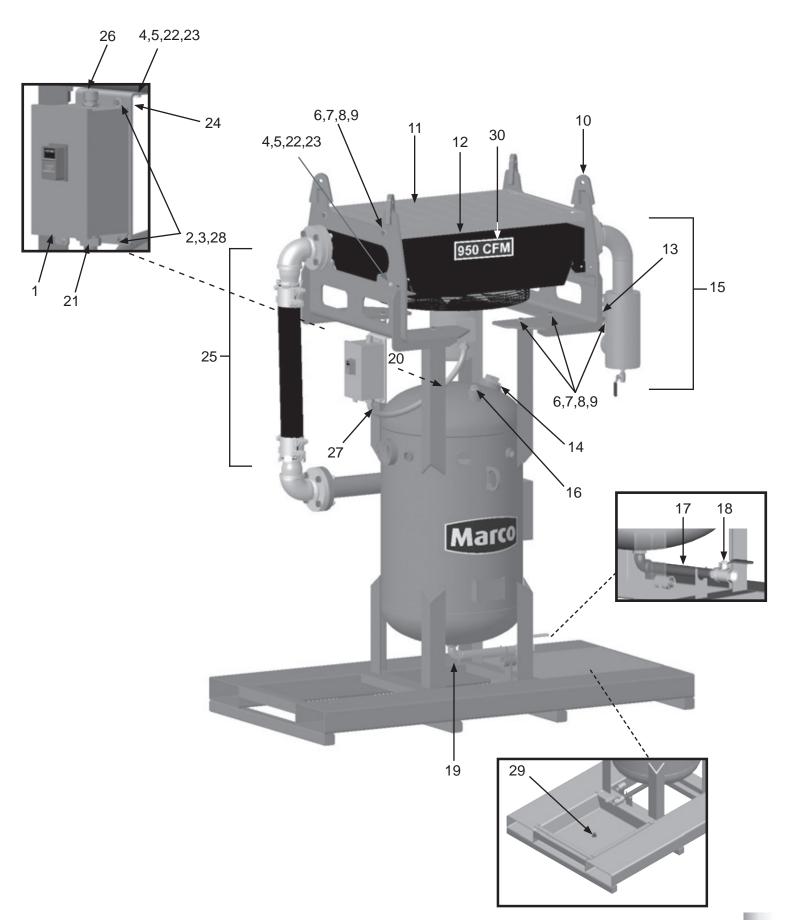
Figure 4: Blastmaster® 950 CFM Aftercooler With Coalescing Tank—230 Volt Electric



Blastmaster® 950 CFM Offshore Aftercooler With Coalescing Tank—115 Volt Electric

| Item # | Part # | Description |
|--------|-------------|---|
| Fig. 5 | | |
| _ | 10108816 | Blastmaster® 950 CFM Offhsore Aftercooler With Coalescing Tank – 115 Volt Electric |
| 1 | 10108792 | 1 Phase Electric Motor Starter - 3 HP to 5 HP |
| 2 | 1012154 | 1/4-20 x 1" Hex Bolt Zinc (Four Required) |
| 3 | 1014017 | 1/4" Flat Washer Zinc (Eight Required) |
| 4 | 10101059 | 3/8-16 x 1-1/4" Bolt Galvanized (Six Required) |
| 5 | 10101942 | 3/8" x 3/4" Flat Washer Galvanized (12 Required) |
| 6 | 10101943 | 1/2-13 x 1-3/4" Hex Bolt Galvanized (10 Required) |
| 7 | 10100674 | 1/2" Flat Washer Galvanized (20 Required) |
| 8 | 10100675 | 1/2" Split Lock Washer Galvanized (10 Required) |
| 9 | 10101941 | 1/2-13 Hex Nut Galvanized (10 Required) |
| 10 | 10102589 | Offshore Heat Exchanger Mounting Bracket (Two Required) |
| 11 | 10101036 | Heat Exchanger Protective Grate |
| 12 | 10TTAHP9502 | 950 CFM Aftercooler Assembly - Complete (See Fig. 8) |
| 13 | 10101170 | Brace |
| 14 | 10101034 | 3" NPT Galvanized Pipe Plug |
| 15 | _ | Inlet Filter Assembly (See Fig. 10) |
| 16 | 1011902 | 1-1/4" NPT Galvanized Pipe Plug |
| 17 | 10101064 | 1" x 12" NPT Pipe Nipple |
| 18 | 1011601 | 1" NPT Full Port Ball Valve |
| 19 | 1011801 | 1" NPT Street Elbow |
| 20 | 20G100737 | 1/2" NPT Pipe Plug |
| 21 | 10103303 | 3/4" Conduit Hub (Two Required) |
| 22 | 10L805015 | 3/8" Lock Washer Galvanized (Six Required) |
| 23 | 10101938 | 3/8-16 Hex Nut Galvanized (Six Required) |
| 24 | 10108830 | Motor Starter Bracket |
| 25 | _ | Transfer Hose Assembly (See Fig. 9) |
| 26 | 20101197 | 3/4" NPT Cord Grip |
| 27 | 10103304 | 3/4" Flexible Conduit |
| 28 | 1012323 | 1/4"-20 Lock Nut Zinc (Four Required) |
| 29 | 1011901 | 1" Galvanized Pipe Plug |
| 30 | 1094537 | 950 CFM Product Sticker |
| _ | 10108798 | Thermal Unit - Full Load Current 16.2 - 17.6 Amps |
| _ | 1091017 | Hazard Identification Tag |
| _ | 106M078 | Part Numbers and Schematics Guide – Blastmaster® 950 CFM Aftercooler with Coalescing Tank |
| _ | 1090078 | Operator's Manual – Blastmaster® 950 CFM Aftercooler with Coalescing Tank |

Figure 5: Blastmaster® 950 CFM Offshore Aftercooler With Coalescing Tank—115 Volt Electric



Blastmaster® 950 CFM Offshore Aftercooler With Coalescing Tank—230 Volt Electric

| Item # | Part # | Description |
|--------|-------------|---|
| Fig. 6 | | |
| _ | 10102586 | Blastmaster® 950 CFM Offhsore Aftercooler With Coalescing Tank – 230 Volt Electric |
| 1 | 10101760 | Electric Motor Starter Box – Single Phase |
| 2 | 1012154 | 1/4-20 x 1" Hex Bolt Zinc (Four Required) |
| 3 | 1014017 | 1/4" Flat Washer Zinc (Eight Required) |
| 4 | 10101059 | 3/8-16 x 1-1/4" Bolt Galvanized (Six Required) |
| 5 | 10101942 | 3/8" x 3/4" Flat Washer Galvanized (12 Required) |
| 6 | 10101943 | 1/2-13 x 1-3/4" Hex Bolt Galvanized (10 Required) |
| 7 | 10100674 | 1/2" Flat Washer Galvanized (20 Required) |
| 8 | 10100675 | 1/2" Split Lock Washer Galvanized (10 Required) |
| 9 | 10101941 | 1/2-13 Hex Nut Galvanized (10 Required) |
| 10 | 10102589 | Offshore Heat Exchanger Mounting Bracket (Two Required) |
| 11 | 10101036 | Heat Exchanger Protective Grate |
| 12 | 10TTAHP9502 | 950 CFM Aftercooler Assembly - Complete (See Fig. 8) |
| 13 | 10101170 | Brace |
| 14 | 10101034 | 3" NPT Galvanized Pipe Plug |
| 15 | _ | Inlet Filter Assembly (See Fig. 10) |
| 16 | 1011902 | 1-1/4" NPT Galvanized Pipe Plug |
| 17 | 10101064 | 1" x 12" NPT Pipe Nipple |
| 18 | 1011601 | 1" NPT Full Port Ball Valve |
| 19 | 1011801 | 1" NPT Street Elbow |
| 20 | 20G100737 | 1/2" NPT Pipe Plug |
| 21 | 10103303 | 3/4" Conduit Hub (Two Required) |
| 22 | 10L805015 | 3/8" Lock Washer Galvanized (Six Required) |
| 23 | 10101938 | 3/8-16 Hex Nut Galvanized (Six Required) |
| 24 | 10108830 | Motor Starter Bracket |
| 25 | _ | Transfer Hose Assembly (See Fig. 9) |
| 26 | 20101299 | 3/4" NPT Cord Grip |
| 27 | 10103304 | 3/4" Flexible Conduit |
| 28 | 1012323 | 1/4"-20 Lock Nut Zinc (Four Required) |
| 29 | 1011901 | 1" Galvanized Pipe Plug |
| 30 | 1094537 | 950 CFM Product Sticker |
| _ | 10108796 | Thermal Unit - Full Load Current 8.48 - 9.83 Amps |
| | 1091017 | Hazard Identification Tag |
| _ | 106M078 | Part Numbers and Schematics Guide – Blastmaster® 950 CFM Aftercooler with Coalescing Tank |
| _ | 1090078 | Operator's Manual – Blastmaster® 950 CFM Aftercooler with Coalescing Tank |

Figure 6: Blastmaster® 950 CFM Offshore Aftercooler With Coalescing Tank—230 Volt Electric

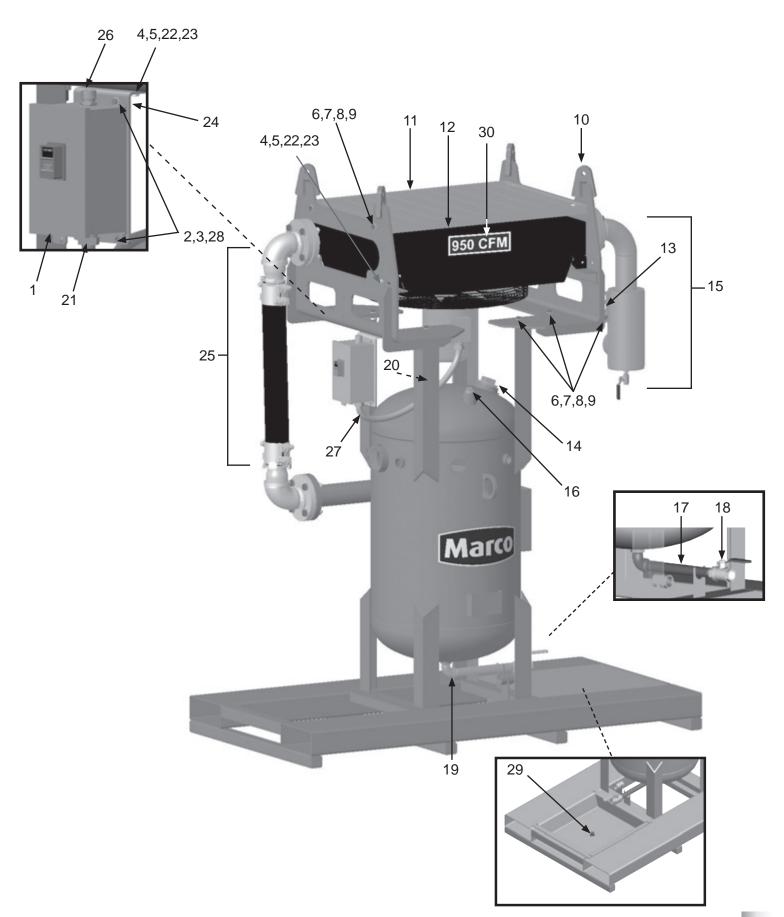
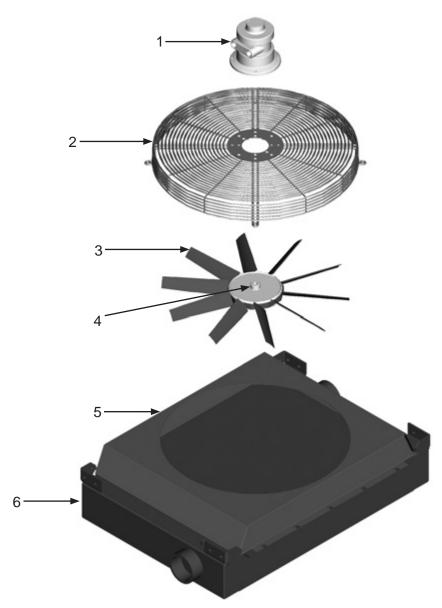
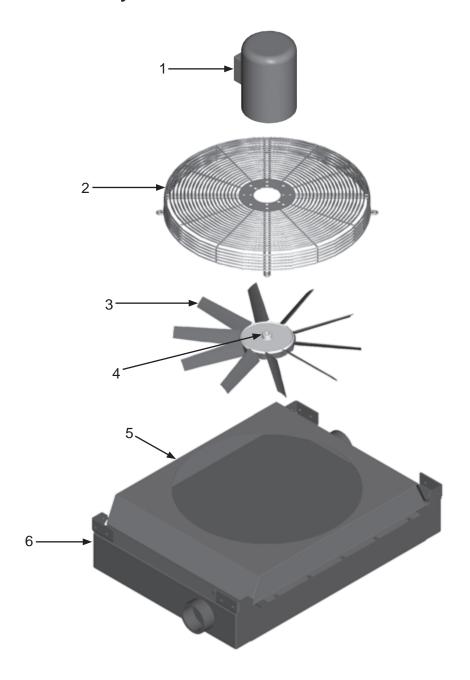


Figure 7: Aftercooler Assembly—Pneumatic



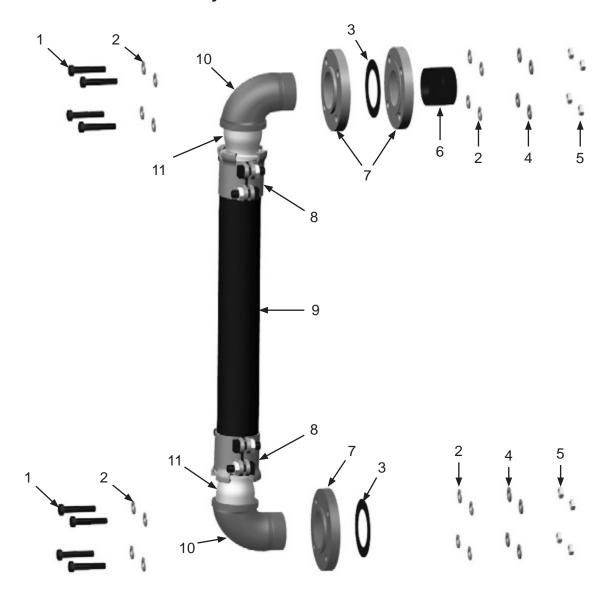
| Item # | Part # | Description |
|--------|-------------|---|
| Fig. 7 | | |
| _ | 10TTAHP9505 | 950 CFM Aftercooler—Pneumatic—Complete |
| 1 | 10101795 | Air Motor |
| 2 | 10101799 | Fan Guard |
| 3 | 10101797 | Fan Blades (Includes Blades and Hub) |
| 4 | 10101798 | Fan Bushing |
| 5 | 10102957 | Fan Shroud |
| 6 | 10101794 | Aftercooler Core |
| _ | 1070517 | Pneumatic Tool Oil - 32 oz. |
| _ | 10101796 | Air Motor Service Kit (Includes: shaft seal, drive end bearing, dead end bearing, four vanes, four push pins, four vane springs, shim, end cap gasket, muffler cartridge, and muffler felt) |

Figure 8: Aftercooler Assembly—Electric



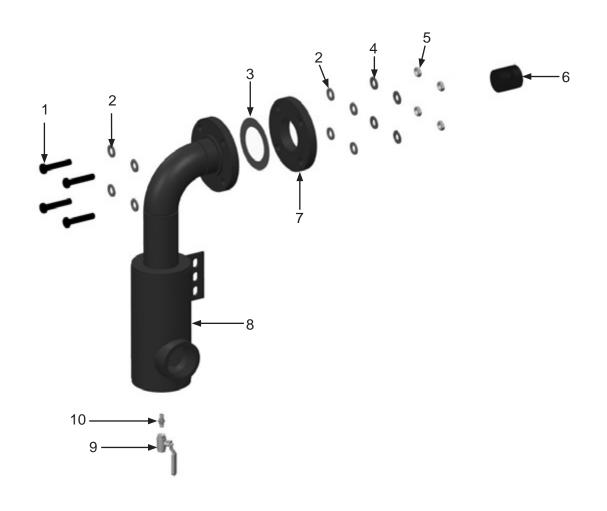
| Item # | Part # | Description |
|--------|-------------|---|
| Fig. 8 | | |
| _ | 10TTAHP9502 | 950 CFM Aftercooler—Electric—Complete |
| 1 | 10101801 | Electric Motor – 115/230-Volt AC – Single Phase |
| 2 | 10101799 | Fan Guard |
| 3 | 10101797 | Fan Blades (Includes Blades and Hub) |
| 4 | 10101802 | Fan Bushing |
| 5 | 10102957 | Fan Shroud |
| 6 | 10101794 | Aftercooler Core |

Figure 9: Transfer Hose Assembly



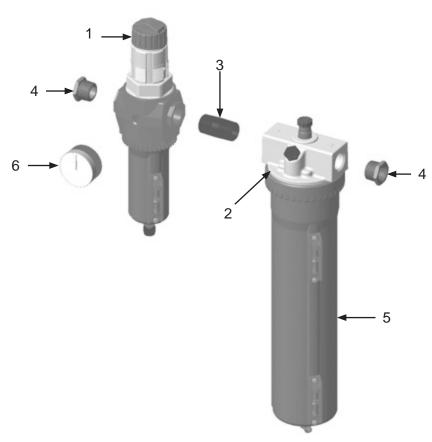
| Item # | Part # | Description |
|--------|----------|--|
| Fig. 9 | | |
| 1 | 10101058 | 5/8-11 x 3" Grade 8 Bolt (Eight Required) |
| 2 | 10101060 | 5/8" Flat Washer (16 Required) |
| 3 | 10101047 | Flange Gasket (Two Required) |
| 4 | 10103399 | 5/8" Grade 8 Split Lock Washer (Eight Required) |
| 5 | 10103393 | 5/8-11 Grade 8 Hex Nut (Eight Required) |
| 6 | 10101040 | 3" NPT Close Nipple |
| 7 | 10101041 | 3" NPT Threaded Flange (Three Required) |
| 8 | 10BU35 | 3" Boss Clamp (Two Required) |
| 9 | 10101045 | 3" x 2-1/2' Steel Reinforced Air Hose (Per Foot) |
| 10 | 10101148 | 3" NPT Street Elbow (Two Required) |
| 11 | 10101754 | 3" NPT Hose Stem (Two Required) |

Figure 10: Inlet Filter Assembly



| Item # | Part # | Description |
|---------|----------|--|
| Fig. 10 | | |
| 1 | 10101058 | 5/8-11 x 3" Grade 8 Bolt (Four Required) |
| 2 | 10101060 | 5/8" Flat Washer (Eight Required) |
| 3 | 10101047 | Flange Gasket |
| 4 | 10103399 | 5/8" Grade 8 Split Lock Washer (Four Required) |
| 5 | 10103393 | 5/8-11 Grade 8 Hex Nut (Four Required) |
| 6 | 10101040 | 3" NPT Close Nipple |
| 7 | 10101041 | 3" NPT Threaded Flange |
| 8 | 10101049 | Inlet Filter |
| 9 | 1080050 | 1/4" NPT Full Port Ball Valve |
| 10 | 1017019 | 1/4" NPT Hex Nipple |

Figure 11: Air Filter/Regulator/Lubricator



| Item # | Part # | Description |
|---------|----------|--|
| Fig. 11 | | |
| | 10105890 | Air Filter/Regulator/Lubricator with Pressure Gauge—Pneumatic—Complete |
| 1 | 10105891 | Filter/Regulator |
| 2 | 10106432 | Large O-ring - Lubricator |
| 3 | 10105894 | 3/4" x 2" Pipe Nipple |
| 4 | 10105895 | Coupler with 3/4" x 1/2" Reducing Bushing (Two Required) |
| 5 | 10106507 | Lubricator Bowl |
| 6 | 1028606 | Pressure Gauge – 0-160 PSI 1/4" – Back Mount |
| _ | 1070517 | Pneumatic Tool Oil - 32 oz. |
| _ | 10106504 | Diaphragm Kit for Filter/Regulator |
| _ | 10106505 | Bowl, 0-Ring and Site Gauge Kit for Filter/Regulator |
| _ | 10106506 | Cartridge Kit for Lubricator |

OPTIONAL ACCESSORIES

| | I | AIRFLOW SHUTOFF KITS - LUG FITTINGS | | | |
|---|-----------------|-------------------------------------|------------------------------|----------------------|----------|
| | Part Numbers | Pipe String I.D. | Close Nipple | Full Port Ball Valve | Coupling |
| J | 10103731 | 1" | 1012151 | 1011601 | 10ME2 |
| | 10103732 | 1-1/4" | 1011201 (Quantity of Two) | 1011602 | 10ME3 |
| | 10103733 | 1-1/2" | 1014015 (Quantity of Two) | 1011603 | 10ME4 |
| | 10103734 | 2" | 1001806 (Quantity of Two) | 1011604 | 10ME5 |

| | AIRFLOW SHUTOFF KITS - HAMMERLOCK FITTINGS | | | |
|-----------------|--|-------------------------------|----------------------|---------------|
| Part Numbers | Pipe String I.D. | Close Nipple | Full Port Ball Valve | Coupling Spud |
| 10103830 | 1" | 10102151 (Quantity of Two) | 1011601 | 10DXGB13 |
| 10103831 | 1-1/4" | 1011201 (Quantity of Two) | 1011602 | 10DXGB18 |
| 10103832 | 1-1/2" | 1014015 (Quantity of Two) | 1011603 | 10DXGB23 |
| 10103833 | 2" | 1001806 (Quantity of Two) | 1011604 | 10DXGB28 |
| 10103934 | 3" | 10101040 (Quantity of Two) | 1011608 | 10GB38 |

OPTIONAL ACCESSORIES

| Part Numbers | GALVANIZED SQUARE HEAD PIPE PLUGS Size |
|-----------------|--|
| 1011901 | 1" |
| 1011902 | 1-1/4" |
| 1011101 | 1-1/2" |
| 1011823 | 2" |
| 10101034 | 3" |

| Part Numbers | LUBRICATION | |
|---------------------|--|--|
| 1070517 | Pneumatic Air Tool Oil - 32 oz. bottle | |

MAINTENANCE NOTES

| DATE | TYPE OF SERVICE | PART NUMBER |
|------|-----------------|-------------|
| | | |
| | | |
| | | |
| | | |
| | | |
| | | |
| | | |
| | | |
| | | |
| | | |
| | | |
| | | |
| | | |
| | | |
| | | |
| | | |
| | | |
| | | |
| | | |
| | | |
| | | |
| | | |

CONTACT CENTER

 3425 East Locust Street Davenport, IA 52803

ph: 800.BLAST.IT (800.252.7848)

ph: 563.324.2519 fax: 563.324.6258

REGIONAL BRANCHOFFICES

• Iowa

Davenport

Louisiana

Gonzales Lafayette

• Ohio

Youngstown

Texas

Beaumont Corpus Christi Deer Park



ABRASIVES

BLASTING

COATING

DUST COLLECTORS

ENGINEERED SYSTEMS

RENTAL

SAFETY

SERVICE & REPAIR

VACUUMS

40+NATIONWIDESHIPPINGLOCATIONS



★ Marco Regional Branch Offices and Shipping Locations

Direct Shipping Locations

CONTACT MARCO

800.BLAST.IT (800.252.7848) 563.324.2519

FAX: 563.324.6258

WWW.MARCO.US SALES@MARCO.US